AE - 7 - 2001

NIES Annual Report 2001





National Institute for Environmental Studies

http://www.nies.go.jp/index.html

NIES Annual Report 2001



National Institute for Environmental Studies

Contents

	ne of NIES	
Resea	Global Environment Division	
	Regional Environment Division	
	Social and Environmental Systems Division	
	Environmental Chemistry Division	
	Environmental Health Sciences Division	
	Atmospheric Environment Division	
	Water and Soil Environment Division	
	Environmental Biology Division	
	Waste Management Research Division	
Cente		
	Environmental Information Center	,
	Center for Global Environmental Research	
	Environmental Training Institute	
List c	of Major Research Subjects	
	national Exchange	
	International Meetings	,
	International Collaborative Research	
	International Collaboration	
	Visiting Foreign Researchers	
List c	of Publications in English	
	Journals (Original Papers and Reviews)	
	Conference Reports	
	Books	
List c	f Publications in Other Languages with English Abstract	
NIES	Publication List	
	Reports and Proceedings1	
Facili	ities	
	Site Layout · · · · · · · · · · · · · · · · · · ·	L
	Research Facilities and Equipment1	
Perso	nnel	
	Present Number of Personnel1	
	Personnel List1	L
Acro	nyms and Abbreviations1	L
Kevw	vords List · · · · · · · · · · · · · · · · · · ·	

Foreword



This is the final issue of NIES Annual Report. The National Institute for Environmental Studies (NIES) was transformed from a Japanese governmental research institute to an independent research agency in accordance with administrative reform of Japanese government. Though the name of NIES has been kept unchanged, its structure was reorganized completely. The new NIES has six research divisions, six special priority research projects, two policy response research centers and two groups of intellectual fundamentals for research. It also has several supporting divisions.

During the fiscal year 2000, all the members of NIES had extremely busy time related to this reorganization. Most research groups of NIES had to be reorganized and a new administrative system needed to be designed. I was afraid that their efforts to design a new system might have consumed a large part of research time and energy. Furthermore, two large research facilities (Climate Change Research Hall and Endocrine Disrupter Research Laboratory) were constructed after careful design work, which also needed extensive discussions. These efforts were also time consuming. Fortunately, however, my fear was useless. This annual report shows the productivity of our research staff is kept or even increased. I hope the next issue, which will bear the same title "NIES Annual Report 2002", though being compiled by the new NIES, will contain far enhanced research activities.

y. Gohshi

Yohichi Gohshi President

During the 1950s and 1960s, Japan experienced serious environmental pollution problems accompanying the rapid economic growth. Among these problems were Minamata disease caused by poisoning with organic mercury contained in the waste water of some factories and chronic bronchitis and asthma caused by sulfur oxides emitted from the factories of large industrial complexes. The Environment Agency of Japan was established in 1971 to develop countermeasures to serious environmental pollution problems such as these. Since the promotion of basic research on environmental sciences was very necessary and could address public needs, the National Institute for Environmental Studies (NIES) was established in 1974 at Tsukuba Science City, about 50 km north of Tokyo as a branch of the Environment Agency of Japan. NIES is the sole national institute for comprehensive research in the environmental sciences.

Since its establishment, NIES has conducted basic studies to reveal the nature of and to provide countermeasures to the so called seven common public nuisances; i.e. air pollution, water pollution, soil contamination, noise, vibration, offensive odor and ground subsidence. Researchers at NIES are of various specialties including physics, chemistry, biology, health sciences, engineering, economics, etc. Interdisciplinary joint studies have been carried out, particularly in project research studies. There are various types of specially designed experimental facilities as well as remote research stations like the Lake Kasumigaura Water Research Station, the Okunikkou Field Monitoring Station and GHGs' Monitoring Station in Hateruma and Cape Ochi-ishi.

Recent, rapid, technological progress, structural changes in industries and changes in the styles of our daily lives have added new problems for environmental science to deal with. Moreover, global environmental problems, such as global warming, depletion of the stratospheric ozone layer, acid rain, destruction of tropical rain forests, desertification, etc., have recently given rise to deep concern worldwide. NIES underwent a major reorganization (Fig. 1) on July 1, 1990 to conduct more intensive research both on global environmental changes and their effects, and on conservation of the natural environment. The research functions of the new organization are conducted within two project research divisions, six fundamental research divisions and the Center for Global Environmental Research. The Principal Research Coordinator, the General Affair Division and the Environmental Information Center facilitate the research activities. The Environmental Information Center has the additional functions at preparing and providing access to both research publications and environment related data bases. The Environmental Training Institute, located in Tokorozawa, enhances the capabilities of officials from all levels of government.

As of the end of FY 2000, the total number of NIES regular personnel was 270 (Table 1). In FY 2000, NIES invited 383 scientists (7 foreigners included) to carry out the research programs as occasion demanded and also 182 researchers (70 foreigners included) joined NIES's research activities. The total budget of FY 2000 was 14,014 million yen (Table 2). On January 2001, in the context of re-organization of Japanese government, the Environment Agency was promoted to the Ministry of the Environment, which newly covered waste management issue. As the same time, NIES established Waste Management Research Division to conduct waste management research.⁽⁾

() On 1 April 2001 the National Institute for Environmental Studies was reborn as an Independent Administrative Institution. The change from being a governmental institute to the new independent status allows us more flexibility in our operations, in order to provide better service to society.

NIES will prepare a detailed medium-term plan that sets down our five-year work plans corresponding to the Ministry of the Environment's medium-term objectives. NIES hopes to obtain the understanding and support of the public by articulating its research orientations and objectives, and will disseminate the results of its research widely.

Table 1

Full Number of Personnel

Research	179	66.3%	
	44	16.3%	
Management			
Env. Information Center	19	7.0%	
Center for Global Env. Research	10	3.7%	
Env. Training Institute	18	6.7%	
Total	270	100%	
	(ac of the and of EV2000)		

(as of the end of FY2000)

Item	FY1998	FY1999	FY2000 (% of total)	
1. Primary budget				
Personnel	2,358	2,295	2,324	(19.3%)
Research	913	1,034	1,150	(9.6%)
Facilities operations & maintenance	1,457	1,616	1,615	(13.5%)
Info. & related research	549 2,652	558 2,679	561 2,440	(4.7%) (20.3%)
Center for Global Env. Research				
Env. Training Institute	198	213	457	(3.8%)
Administration	364	388	374	(3.1%)
Facilities maintenance and repairs	8,967	5,644	2,773	(23.1%)
Preparation for IAI			313	(2.6%)
Total	17,458	14,427	12,007	(100%)
2. Additional resources from external res	earch funds			
EA Research Funds	1,528	1,403	1,318	
STA Research Funds and etc.	773	754	689	
Total	2,301	2,157	2,007	

Table 2

Budget in Millions of Yen

(EA=Environment Agency, STA=Science and Technology Agency, IAI=Independent Administrative Institution)

<Project Research Divisions>

Global Environment Division

Global Warming Mechanism Research Team Global Warming Response Research Team Ozone Layer Research Team Acid Deposition Research Team Marine Environment Research Team Natural Vegetation Conservation Research Team Wildlife Conservation Research Team Satellite Remote Sensing Research Team

Regional Environment Division

Traffic Pollution Control Research Team Urban Air Quality Research Team Coastal Environment Research Team Lake Conservation Research Team Hazardous Waste Research Team Water Quality Renovation Technology Research Team Air Pollutants Health Effects Research Team Chemical Exposure & Health Effects Research Team Ecological Hazard Assessment Research Team Biotechnology Products Assessment Research Team Urban Environment & Health Research Team Comprehensive Risk Assessment & Bioassay Team International Health Effects Research Team International Water Environment

Renovation Research Team International Ecosystem Management Research Team International Atmospheric Environment Research Team

Director General

Deputy Director General

<Fundamental Research Divisions>

Social and Environmental Systems Division

Environmental Economics Section Resources Management Section Environmental Planning Section Information Processing & Analysis Section

Environmental Chemistry Division

Analytical Instrumentation & Methodology Section Analytical Quality Assurance Section Environmental Chemodynamics Section Chemical Toxicology Section

Environmental Health Sciences Division

Physiology & Biochemistry Section Experimental Pathology & Toxicology Section Biological & Health Indicators Section Environmental Epidemiology Section

Atmospheric Environment Division

Atmospheric Physics Section Chemical Reaction Section Upper-Atmospheric Environment Section Atmospheric Measurement Section

Water and Soil Environment Division

Water Quality Science Section Water Environment Engineering Section Soil Science Section Geotechnical Engineering Section

Environmental Biology Division

Environmental Plant Science Section Environmental Microbiology Section Ecosystem Study Section Molecular Biology Section

Waste Management Research Division (from Jan. 2001)

Waste Management Planning Section Waste Treatment and Recycling Section Final Disposal Engineering Section Hazardous Waste Assessment Section

<Center & Support Functions>

Principal Research Coordinator

Research Coordinator International Research Coordinator International Coordination Researcher

General Affairs Division

Environmental Information Center

Information Management Section Database Section Library & Research Information Section

Center for Global Environmental Research

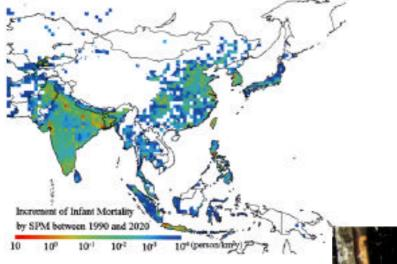
Environmental Training Institute

Fig. 1 Organization of the National Institute for Environmental Studies.

Global Environment Division



Stratospheric ozone layer observation by ILAS-II onboard ADEOS-II.





Tree census being conducted in the Pasoh Forest Reserve.

The Global Environmental Research Division consists of 9 research bodies concerned with current global environmental issues, such as global warming, acid deposition, ozone depletion, deforestation, and loss of biological diversity. Each team carries out research projects to provide a better understanding of the issues from technological, ecological, and sociological aspects. Using interdisciplinary and integrated approaches, our research findings contribute to our government's decision-making processes regarding global environmental problems. This report includes a brief introduction to the research activities of each team followed by details of recent findings from 3 of the teams.

Global Warming Mechanism Research Team The Global Warming Mechanism Research Team is measuring greenhouse gases in the troposphere and the hydrosphere by utilizing the NIES monitoring network with various platforms established by CGER/NIES, including ground based stations, shipsof-opportunity, and aircraft. We have observed steadily increasing concentrations of atmospheric CO₂ at the 2 background air monitoring stations, located on Hateruma Island in Okinawa Prefecture and at Cape Ochiishi in Hokkaido Prefecture, since 1993 (Hateruma) and since 1995 (Ochiishi). Automated atmospheric bottle sampling systems for isotope measurements in CO₂ are installed in the stations since 1998. By comparing the results with the atmospheric oxygen concentration measured by the same sampling bottles, we estimate the natural carbon sink and source intensities of the ocean and land biosphere. During the 1997 El Niño event, the land biosphere was a remarkable carbon source and it changed to become a strong carbon sink after El Niño. We prepared an isotopic reference material of CO₂ and international intercalibration was started for global integration of isotope data for atmospheric CO₂. Atmospheric and oceanic measurements utilizing ships-of-opportunity over the Pacific have continued, and we have precisely measured latitudinal distributions of atmospheric CO₂, CH₄, and N₂O. The accuracy of oceanic partial pressure measurement of CO_2 was improved with the installation of a newly developed CO_2 measurement system on board a cargo ship sailing between Tokyo and Seattle/ Vancouver. We have continued monthly measurements of atmospheric CO₂, CH₄, and N₂O by aircraft at 3 locations in Siberia and 1 location over Sagami Bay. We observed the large influence of the terrestrial biosphere on the seasonality and vertical distribution of CO₂ and CH₄, and we analyzed the inter-annual variability in the terrestrial biosphere.

Global Warming Response Research Team

The Global Warming Response Research Team has been developing the Asian-Pacific Integrated Model (AIM) with Kyoto University and collaborating institutes in China, India, and Korea. The model includes AIM/local, AIM/top down, AIM/material, AIM/ trend, and AIM/impact. The AIM family has been integrated to assess sustainable development policies that combine global emission control policies with regional and local policies, so that developing countries accrue real local benefits to human health and the environment as well as to economic development.

The AIM/local model is based on energy saving and pollution reduction technologies. We have used the AIM model to estimate the SO_2 reduction potential as one of the co-benefits of CO_2 emission reduction measures, and have also used the model to

analyze the potential for the implementation of the Clean Development Mechanism (CDM) in China. We have developed a global optimization model, which includes not only emission trading but also energy saving investment, for evaluating the economic benefits arising from energy saving investments under CO_2 emission constraints.

The research program has made major contributions to policy deliberations at the national, regional, and global levels. The AIM model has been used to provide global and regional emission scenarios and regional impact assessments for the IPCC. It has also been evaluated at the Stanford Energy Modeling Forum where it was compared against international emission scenarios and impact assessments. Other uses have included contributions to Eco Asia (the Congress of Asian Ministers for the Environment), the Global Environmental Outlook of UNEP, the UN Global Modeling Forum, and the Asian-Pacific Network Program.

Ozone Layer Since December 2000, the Ozone Layer Research Team has been using the FTIR technique to observe inorganic halogen species, such as HCl, HF, and ClONO₂, over Tsukuba. This winter/spring season, on March 25 and 26, 2001, we measured the correlation between HCl and HF when a vortex filament passed over Tsukuba; however, we found no remarkable HCl depletion. This was in clear contrast to the observation at Rikubetsu in Hokkaido on April 15, 1996, when clear HCl depletion was observed. The contrast between the 2 observations was explained by the differences in the shape and scale of the polar air masses in 2001 and 1996. We also measured vertical profiles of ozone in Yakutsk and Salekard in Russia in the winter/spring season in 2001.

To examine if the activity of the Arctic polar vortex was enhanced we calculated Ertel's potential vorticities (PV) from 1958 to 2000 using the NCEP reanalysis data. We calculated the strength and size of the polar vortex using the equivalent latitude and averaged normalized PV gradient. From these analyses, we found a clear trend showing that the strength of the Arctic polar vortex is enhanced during periods of solar activity.

The Ozone Layer Research Team has been developing a 3-D Chemical Transport Model (CTM) to study chemical and dynamical processes in the stratosphere. This year, the model was applied to reproduce the distribution and variation of N_2O concentrations observed by the ILAS. Since N_2O is long-lived and its concentration in the air mass inside the polar vortex is lower than that outside, the model calculation made it possible to estimate the diffusion coefficient after a polar vortex breakdown. The model calculation shows that the concentration contrast remains clear for 1.5 to 2 months.

A chemical-radiative-dynamical coupled General Circulation Model (AGCM) has also been developed through joint research with the University of Tokyo. This year, the chemical reaction scheme of sulfur compounds was added into the model to investigate the effects of increased sulfuric acid aerosols due to volcanic activity on stratospheric processes. The model calculation was able to simulate the variations in stratospheric ozone concentrations after the Mt. Pinatubo eruption.

The reaction of $CIONO_2$ with ozone was also studied in the gas phase. We found that the reaction could affect the NO/NO₂ ratio and result in a catalytic depletion of ozone. However, the observed rate coefficient was not large enough to induce additional ozone depletion in the lower stratosphere.

Acid Deposition Research Team Acidic deposition is one of the most interdisciplinary environmental problems we are now facing. East Asia will soon be the largest source region for acidic pollutants in the world because of the increase in fossil fuel consumption accompanying rapid population growth and development of industrial activity. The Acid Deposition Research Team is conducting research into acidic pollution including: estimation of emissions, transport, deposition, impact on life/environment systems, and historical trends of pollution in East Asia, including China, Korea, and Japan.

Satellite Remote Sensing Research Team

The Satellite Remote Sensing Research Team has been taking a leading role in promoting the Improved Limb Atmospheric Spectrometer (ILAS) and ILAS-II projects for monitoring the stratospheric ozone layer from space. The ILAS instrument onboard the Advanced Earth Observing Satellite (ADEOS) was in operation from November 1996 until June 1997, when ADEOS lost its function due to solar battery failure. ILAS operated normally during those 8 months and gathered good data from both northern and southern hemispheres. ILAS-II, the successor of ILAS, will be launched in February 2002 and will have improved capabilities for characterizing stratospheric ozone layer chemistry and polar stratospheric clouds.

The team developed and has been modifying the ILAS data processing software. The revised software reflects the results of algorithm studies and instrument function evaluation conducted from 1996 through 2000. The ILAS data were processed to provide profiles of ozone and other minor gas species in the high latitude stratosphere. In 1997, ILAS measurements found significant ozone depletion in the Arctic region using a trajectory analysis technique. Appearances of PSCs were also identified from the ILAS data. This fact suggests that the ozone destruction mechanism causing the Antarctic ozone hole is occurring in the Arctic as well.

The team is also taking a leadership role in preparing an algorithm for ILAS-II data retrieval at the ILAS-II Data Handling Facility (ILAS-II DHF). Many lessons that we learned in ILAS data processing are of great help in this procedure. In addition, we have started studies on data retrieval of the Solar-Occultation FTS for Inclined-orbit Satellite (SOFIS), which is a next generation satellite sensor developed by the Ministry of the Environment of Japan. Since SOFIS will introduce a Fourier-Transform Spectrometer (FTS) instead of a grating spectrometer like those that were used in ILAS and ILAS-II, we need to develop a new type of algorithm for SOFIS data retrieval. The SOFIS is scheduled to be launched in 2007.

Marine Environment Research Team

Most human impacts on the environment ultimately appear in the marine system causing multiple and diverse problems. Among these problems, the Marine Environment Research Team is dealing with issues such as: 1) the tendency toward a deficiency of silicon relative to nitrogen or phosphorus in coastal seas and the consequent change in the marine ecosystem, from one rich in diatom species to one rich in non-diatom species, caused by the alteration of land-based discharge of these elements; 2) pollution of seawater by hazardous chemicals; and 3) deterioration of coral reefs. These problems are becoming significant in Asian marginal seas. To assess the tendency toward a deficiency of silicon, we are developing an integrated monitoring method using ships-of-opportunity (i.e., a container ship sailing between Japan and ASEAN countries to cover the Asian marginal seas and a ferry in the Seto Inland Sea) to obtain a high temporal/spatial resolution of the changes in biogeochemical parameters. To monitor pollution of seawater by hazardous chemicals, an oil tanker plying the wider area ranging from the Pacific to the Indian Oceans was used. To detect deterioration of coral reefs, we are making a long-term archive of underwater stereo images of coral reefs to record and analyze the growth, deterioration (such as the bleaching phenomena), and sustainment of the biodiversity.

Natural Vegetation Conservation Research Team

In order to clarify the ecological service value of tropical rainforests, the Natural Vegetation Research Team studied: 1) impacts of logging on forest structure; 2) carbon sequestration potentials of primary forest, logged forest, and agricultural land; 3) maintenance mechanisms of biodiversity in lowland rainforest; and 4) the socioeconomic value of tropical rainforest in Peninsular Malaysia. We also studied changes in land use in the vicinity of the Pasoh Forest Reserve, Malaysia, where the abovementioned studies were conducted. To investigate the impacts of logging and the recovery process of vegetation after selective logging, we established a 12-ha plot near the Pasoh Forest Reserve and carried out a tree census. We measured tree density and total basal area, and identified and mapped trees injured by logging operations. To estimate carbon sequestration and release from the forest, we employed a compartment model that quantifies the carbon flow and the flux. To construct this model, we studied the spatial and temporal variations in soil respiration rates and litter decomposition rates in the primary and logged forests and in an oil palm plantation, and examined the environmental factors that affected these properties. In addition, we used aerial photography to estimate and compare total above ground biomass (TAGB) in the primary and logged forests. To understand the heterogeneity of rainforest microenvironments, which are known to be important factors in maintaining the high species diversity by sustaining the great variety of spatial niches, we measured the photosynthetic responses of 3 understory tree species in their natural light environments. The ratio of total daily photosynthetic carbon gain under fluctuating natural light to that under simulated constant light with the same total light energy varied with microsite, species, and light fluctuation pattern. In addition to this study, we examined effects of spatial and seasonal changes in microenvironments on leaf demography in 5 naturally occurring dipterocarp seedlings. To study the socioeconomic value of the tropical forest, we conducted conjoint analysis in 4 major cities in Malaysia to determine public opinion as to the best balance of land use. To establish a risk management program against changes in land cover, to which most of

the output of the ongoing research can be integrated, we collected geographical, socioeconomical, and vegetation information about the study area. As part of this study, we used satellite images and land cover information to study land use changes.

Wildlife Conservation Research Team Wild species exploit resources essential to their lives. These resources are distributed according to their own rules and form the habitats of wild species. Human utilization of these habitats significantly influences the survival and extinction of wild species. One of the topics the Wildlife Conservation Research Team studies is the impact of temporal/spatial alteration of habitats on biodiversity. Human utilization of wild species in industrial perspectives also affects biodiversity. Another such topic is the impact of biological invasion on biodiversity.

In studying these topics, we employed a system to quantitatively evaluate habitat distribution on a geographical scale. We classified vegetation cover in 2 river systems of the Kanto Plain according to habitat specificity for wild species and recorded this information on a geographical information system database. These data enabled us to assess the habitat suitability of the area at arbitrary regional scales.

In addition, we performed genetic analyses of the distributions of wild species. We surveyed the gene frequencies within the species' distribution range based on sequences or fragment lengths of genes on mitochondria and nuclear genomes. These genetic data revealed that wild species possess a certain degree of genetic variation within their geographical ranges. For migratory species, gene flow could also be estimated between local populations. As for biological invasion, artificial selection and propagation of individuals from certain local populations was revealed to be a threat to the geographical biodiversity.

HDP (Human Dimensions of Global Environmental Change Program) Team In light of the increasing importance of the human dimension in global environmental issues, the HDP Team started in FY 1995 as a reorganization of the Global Environment Research Program researchers whose interests were related to the International Human Dimensions of Global Environmental Change Program (IHDP). The interests of this team cover: 1) the effects of land use/cover change on global environmental change (Land Use for Global Environmental Conservation: LU/GEC); 2) international comparison of public perception, knowledge, behavior, and communication towards the environment; 3) human activity and its impacts on the environment and socio-economic system; 4) global environmental risk assessment; and 5) other HDP related issues.

Emission and Deposition of Gaseous and Particulate Pollutants

We collected precipitation and gaseous and particulate pollutants at Happo-one (altitude 1850 m) in the Japanese Alps and elucidated the processes by which precipitation captures gaseous and particulate pollutants from the atmosphere. We obtained 4 washout coefficients for sulfate (Wc; s⁻¹); by combining these with data of the previous year, we obtained the relationship Wc = 1.86×10^{-5} P^{1.70} between Wc and rain intensity (P; mmh⁻¹). We measured air pollutants (HCl, HNO₃, SO₂, and NH₃) on the coast of the Sea of Japan (a low pollution area) and in Kobe city (an

urban area) with a 4-stage filter holder method. The concentrations of almost all gaseous pollutants were higher in Kobe city than on the coast of the Sea of Japan; however, in the case of NH_3 , the difference was small.

We compiled detailed emission inventories of air pollutants in east Asia, with a priority on Chinese emissions. Gridded emission fluxes of SO_2 and NO_x were compiled with 60 emission source categories and 20 fuel types. National annual emission amounts of SO_2 and NO_x were 22.8 Tg-SO₂y⁻¹ (21.0 in 1990) and 9.64 Tg-NO₂y⁻¹ (6.72 in 1990), respectively. To compile the gridded emission amounts of biogenic, nonmethane volatile organic compounds, we evaluated the seasonal variation as well as geographical distribution by sensitivity analysis of emissions with vegetation data.

To generate an emission-deposition matrix of air pollutants among east Asian countries, we have started to develop a long term evaluation model. Combining the regional meteorological model (CSU-RAMS) and chemical transport model (STEM) into a single model, episodic air pollution can be simulated and the model simulation can elucidate the distribution of air pollutants, such as sulfur dioxide and sulfate in East Asia. Kosa, which is the most important neutralizer for acidic species in the atmosphere, is introduced in another model to predict the acidity of precipitation. A numerical soil particle emission module was established to predict the emission of Kosa into the atmosphere. Regarding the neutralization of precipitation with Kosa, the pH of precipitation increased by 0.6-1.8 in the northern part of China, there was no effect on precipitation pH in the southern part of China, and the pH of precipitation increased by 0.1-0.2 in Korea and in Japan.

Behavior of the Atmospheric Pollutants in a Forest Area

To investigate the behavior of atmospheric pollutants in a forest area, we carried out field observations in a red pine forest in Oshiba Kogen, Nagano Prefecture. From a 22-m tower, we measured ozone flux over the canopy with the heat balance/Bowen ratio method. We observed upward ozone fluxes within the space a few meters above the upper edge of the canopy, suggesting that photochemical ozone formation was taking place in a rather thin layer immediately above the leaf layer. On the other hand, the vertical distribution of ozone concentration within the canopy showed characteristic features: the distribution had a maximum at a height of about 5 m from the ground and a deep minimum in the leaf layer. The minimum clearly indicated that the leaves of red pine trees contributed to some ozone removal process, although it was not clear whether such removal was due to direct deposition to leaves or to a chemical reaction with gases, such as terpenes, emitted from the leaves. Note that the maximum concentration within the canopy was higher than the concentration above the canopy. This suggested that ozone formation was also occurring in the canopy. There was an inversion in the vertical temperature distribution measured at the same time; this seemed to hinder air exchange between the inside and outside of the canopy and facilitate the photochemical reaction below the leaf layer. By collecting particles with a low-pressure Andersen Impactor, we observed that the size distribution of ammonium sulfate particles had a peak around 0.5 µm; this was consistent with an inference that peroxides were produced through the reaction of ozone with terpenes.

By chance, in the observation at the end of August, we observed an unusually high concentration of sulfur dioxide; this was undoubtedly caused by the volcanic activity on Miyake Island.

The Decline of Betula ermanii and Abies veitchii

To clarify the relationship between environmental factors and the decline of *Betula ermanii* and *Abies veitchii*, we examined the growths (height, diameter at breast height, stem volume, and stand density) of *B. ermanii* and *A. veitchii*, ozone concentrations, and the soil conditions on the northwest (where the species were not in decline) and southeast (where the species were in decline) upper slopes of Mt. Mae-shirane. There was a remarkable difference between *B. ermanii* growth on the 2 slopes that was in accordance with our evaluation of its level of decline (4 levels); the heights and diameters were significantly greater on the northwest slope than on the southeast slope. The diameter correlated with the height on the northwest slope, but not on the southeast slope. Because the contents of leaf Rubisco and chlorophyll were much lower on the southeast, the photosynthetic rate might be decreased. We did not observe any lack of nutrient elements or excesses of Al and Mn in leaves or soil, so the decline of *B. ermanii* cannot be explained by soil fertility.

Further, we conducted O_3 exposure and water stress experiments. The dry weights of leaves, stems, and roots of plants exposed to O_3 were significantly lower than the control values. In the water stress experiments, dry weights of leaves and stems were significantly lower than the control values. Dry weights of leaves and stems were significantly decreased by the combined ozone-water stress treatment. Exposure to 100 ppb O_3 caused significant reduction of RGR, but we did not observe any significant differences in RGR in the water stress or ozone-water stress treatments. Clearly, a high concentration of ozone is a possible factor in the decline of *B. erminii*.

We have utilized the acid deposition monitoring network to conduct studies and investigations on the effect of acid rain on ecosystems in the Philippines, Thailand, Malaysia, and Vietnam.

Aerosol Elements on Tree Leaves

To investigate the impacts of aerosols on trees, we collected more than 300 samples of tree leaves (mainly *Cryptomeria japonica*) from urban, suburban, and rural areas in Japan. Aerosols deposited on the leaves (leaf aerosols) were isolated and analyzed by instrumental neutron activation analysis. The amounts of elements in leaf aerosols (aerosol elements) increased with leaf age to reach a steady maximum on 1-year-old leaves. Amounts were greater on conifers, especially on *C. japonica*, than on broad-leaved trees, and usually greater on upper leaves. The aerosol elements had various origins: the non-terrigenous component included more than 90% of the Au, Ag, and Sb contents of the total aerosol; about 80% of the Zn and Cr; about 70% of Cl; 30%-50% of As, I, Se, and Br; and 10%-30% of Co, V, and Fe. On the other hand, Th, Hf, Rb, Ta, Ti, Mn, Al, and rare earth elements originated mostly from soils. Sb, originating mainly from vehicle exhausts, was highly concentrated in leaf aerosols (enrichment factor *vs.* soil: 2.2-150; av. 38), and its amount correlated with NO_x concentration

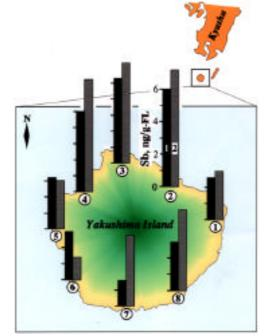


Fig. 1 Amounts of aerosol-Sb on *Cryptomeria japonica* leaves from 8 sites around the coast of Yakushima Island. (1) 0-year-old leaves, (2) 1-year-old leaves.

and population density in each sampling area. The distribution of *C. japonica* (and also *Pinus densiflora*) everywhere throughout Japan, makes aerosol-Sb on their leaves a good indicator for monitoring air pollution due to daily human activity. Amounts of aerosol-Sb on *C. japonica* leaves from 8 sites around the coast of Yakushima Island (Fig. 1) were clearly higher on the north side of the island than on the south (average for sites 2-4: 6.1 ± 0.9 ng/g-FL; average for sites $6-8: 3.1 \pm 1.4$ ng/g-FL; P < 0.01), suggesting transport of pollutants from Kyushu (and to a lesser extent from east Asia).

Techniques for Controlling Emission of Acid-Precursors

Practical and effective techniques for controlling SO_2 and NO_x emissions from coal combustion in east Asia are urgently needed. In addition, it is necessary to evaluate the effects of applying emission-control techniques on indoor and urban atmosphere, materials, plants, as well as on human health. According to these considerations, we carried out the following studies.

(1) To utilize low-grade coals of high sulfur content and to control pollutant emissions in China, we developed a coal-biomass briquette technique and a new electrostatic dry coal-cleaning technique, which can be used to separate the coal from pyrite, ash, and various other minerals. Coal-biomass briquettes were shown to have a high desulfurizing efficiency, low ignition temperature, and higher combustion efficiency than conventional coal briquettes. We investigated factors for propagating the biobriquette technique with a view to the construction of new factories in the future. We found that the coal-biomass briquette technique (Fig. 2) and the electrostatic dry cleaning-coal technique are simple, economical, and efficient. Bio-briquettes are applicable for controlling air pollution from coal combustion, not only in China but also in many developing countries.

(2) We investigated the characteristics of the bio-briquettes. The experimental results showed: (a) combustion of 1 kg biomass emitted 35-912 mg HCl and 52-1764 mg SO₂; (b) the breaking strength of the bio-briquettes increased with increased amount



Fig. 2 Production flowchart of the coal-biomass briguette.

of added biomass as well as with the lignin content of biomass. The best results were achieved by adding 25% biomass; (c) compared to coal, HCl emissions were reduced by 26%-61%, SO₂ was reduced by 82%-88%, and dust was reduced by 55%-83%; (d) residual ash from bio-briquette combustion can be used as a neutralizer of acidic soil and as a fertilizer for crops.

(3) We qualitatively and quantitatively monitored acid depositions over a long period by utilizing the surface corrosion rates of various materials. We characterized the type of corrosion on steel, copper, and marble pieces by the type and concentration of air pollutants. Among the air pollutants, SO₂ was significantly corrosive to metallic and marble materials. (Many cultural and/or historical artifacts are made of marble). Cuprite (Cu₂O) and tenorite (CuO) formed on the copper plates under the combination of an immersion test and a programmed cyclic corrosion test. This new technique, i.e., the combination of the gas corrosion test and the programmed cyclic corrosion test, can be used to simulate actual environmental conditions.

Detecting Anthropogenic Changes in Marine Ecosystems

Environmental stresses to the sea, such as the discharges of manmade hazardous chemicals, organic matter, and nutrients, cause deterioration of marine ecosystems and ultimately affect human health. At the same time, marine environmental issues involve far more uncertainty than their terrestrial counterparts and contain the fundamental question of how the ocean, particularly the function of its ecosystems, plays a positive role in stabilizing the earth's environment. The Marine Environment Research Team has carried out the following projects with the 2 main objectives of detecting how marine systems change in response to environmental stresses and reducing the inherent uncertainties in examining environmental issues.

To sample and detect hazardous chemicals in seawater on a global scale, we developed a monitoring system suitable for deploying on merchant ships. The monitoring system is composed of 3 units: the seawater sampling and storage unit, the hazardous chemical continuous-extraction unit, and the control unit that includes a sensor to continuously monitor seawater quality. Figure 3 shows the monitoring system mounted on a tanker, which is sailing between Japan and the Persian Gulf.

Global Environment Division



Since 1996, before this program, we have been operating a similar system deployed on a ferry in the Seto Inland Sea, a typical semi-enclosed sea. In addition, hazardous chemicals in the marine atmosphere have been monitored from the same ferry since 1997. These results showed that the origin of -HCH in seawater mostly comes from the re-suspension of -HCH accumulated in the sediment, and partly from influx from rivers. -HCH, -HCH, chlordane, and nonachlor mainly come from atmospheric depositions and partly from riverine influx and precipitation.

Concerning biogeochemical factors, a new marine environmental issue has been recognized internationally based on the "silica deficiency hypothesis"; that is, anthropogenic impacts tend to increase the discharge of N and P and decrease the natural supply of Si. The combined effect of these may cause unfavorable conditions for diatoms, which require silicate. This tendency will further lead to a shift from a marine ecosystem based on diatom species to one based on non-diatom phytoplankton species that sometimes cause nuisance states such as red tides or other harmful algal blooms. In order to detect this tendency, we monitored DIN (dissolved inorganic nitrogen), DIP (dissolved inorganic phosphorus), and DSi (dissolved silicate), as well as the compositions of the taxonomic groups of phytoplankton. We carried out this monitoring from a container ship sailing the following track: Japan–East China Sea–South China Sea–Malacca Strait–Malaysia. The seasonal changes in DIN, DIP and DSi normalized by the element ratio of averaged phytoplankton (Redfield ratio) 16 : 1 : 32 at 6 points from May 2000 to February 2001 are shown in Figure 4. At the

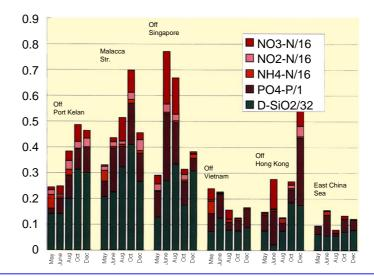


Fig. 3 Persistent Organic Pollutants monitoring system deployed on a tanker.

Fig. 4

Seasonal changes in DIN, DIP and DSi monitored at 6 points along the track of the container ship ACX-LILY (Tokyo Senpaku Co., Ltd.) from May 2000 to February 2001. The values are normalized by the element ratio of averaged phytoplankton (Redfield ratio) 16 : 1 : 32. points off Hong Kong, the values of DSi were lower than the values of DIN or DIP, and dinoflagellates and other non-diatom species appeared after a thick diatom bloom. These results show a tendency toward silica deficiency. On the other hand, the East China Sea and South China Sea are basically oligotrophic and DIN is remarkably depleted. Nitrogen-fixing cyanobacteria and pico-cyanobacteria appeared in these seas. In the Malacca Strait, DSi is abundant, showing its rapid recovery in the surface layer due to the shallowness of the strait.

To promote international cooperation with this monitoring, an international meeting toward Cooperative Environmental Monitoring in the Asian Marginal Seas (CoMEMAMS Meeting) was held twice in Tokyo (1998 and 2000) inviting researchers from China, Korea, Malaysia, the Philippines, Singapore, and Vietnam. The conclusion of the meetings is that the above monitoring program should be carried out on the basis of decisions reached by the participants of the "CoMEMAMS Panel".


Conservation of the biodiversity in coral reefs, which have been called "the tropical rainforests of the sea", is globally recognized as an urgent issue. Corals are unique organisms in that the 3-dimensional structure constructed by the growth of their colonies generates secondary habitats allowing the sustainment of biodiversity. To analyze this mechanism, we developed a method of archiving underwater stereo images and applied it to the reef in the Yaeyama Islands, Okinawa, Japan. A sample image (Fig. 5) shows that coral colonies tend to be recruited and grow on the projections rather than on the hollows; this avoids siltation and efficiently lets symbiotic algae attain light for photosynthesis.

International Comparative Study on Asian Consumers and its Transition

The aim of this project is to use public opinion studies to investigate the attitudes and behaviors of Asian consumers and industries towards the environment. This fiscal year, we surveyed 1) environmentally active Japanese companies about their environmental communication strategies, and 2) Chinese consumers in Hubei Province. Of the 685 Japanese companies that responded to our survey on environmental


Fig. 5

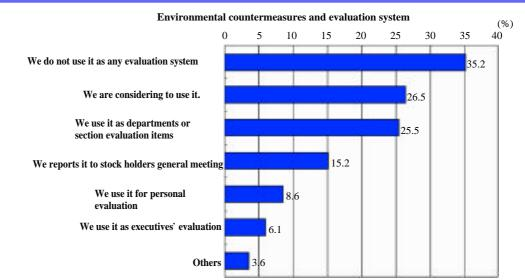
Selected images of coral colonies from the Underwater Image Archive processed from photos taken yearly at a permanent quadrat/ transect at the Yaeyama Islands, Okinawa. Plates (a) and (b) were taken in 1994 and 2000, respectively. The latter is a stereo pair. The unoccupied space found in 1994, which was caused by damage by the crown-of-thorns starfish, had recovered by 2000 due to recruitment and growth of the coral colonies.



(b)Left

(b)Right





Global Environment Division

Fig. 6 Attitudes of companies to a system to evaluate environmental countermeasures.

communication strategies, 475 had published or are planning to publish environmental reports.

Major findings were that: a) for about 30% of responding companies, environmental countermeasures were a major factor when evaluating their personnel and sections (see Figure 6 & Figure 7); b) the most important means for disseminating environmental information were through "Environmental Reports" and "Internet Websites". The environmental reports of more than 70% of the companies appear on internet websites; and c) 37% of responding companies answered that they had changed their environment related strategies because of requests from consumers and other stakeholders.

A Study on the Process of Transformation Towards an Industrial Society with Least Environmental Burden

The purpose of this study was to evaluate the possibilities of voluntary environmental management including ISO14001, LCA, and other related techniques of industrial transformation. The study consisted of 3 major investigations: a survey on the present state of environmental management systems introduced in companies and local governments, an analysis of the effects of environmental management systems on environmental burden reduction, and research into obstacles that need to be removed. These are expected to result in development of supporting countermeasures for

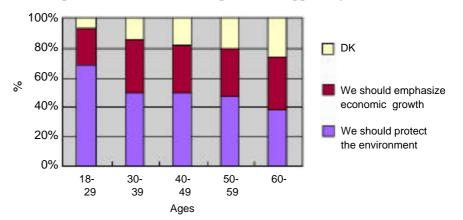


Fig. 7 Consciousness of company personnel to the environment and economy. effective voluntary environmental management systems.

Using a questionnaire, we investigated the effects of ISO14001 on the environmental burden control in various enterprises. There is growing interest from enterprises in applying environmental management systems such as ISO14001 to decrease environmental burdens. However, although most of the enterprises surveyed made new policies and organizations to apply ISO14001, they did not sufficiently change their actions concerned with environment. A few enterprises carried out PRTR and LCA. The management of profit tended to limit investment in strategies to conserve the environment. In many enterprises, information associated with environmental management systems is not publicly available. ISO14001 was positively correlated with environmental actions, but negatively correlated with environmental burden control and advanced systems. The advanced systems were positively correlated with environmental burden control. We found that disclosure of the environmental conservation costs and disclosure of internal audit results both correlated positively with the advanced systems. Thus, so far ISO14001 at a policy level has not yet changed the environmental burden control at a practice level. It seems possible that disclosure of environmental conservation costs and internal audit results could advance environmental burden control.

Study of the Processes and Impacts of Land-Use Change in China

1) Potential productivities and possible increase of crop production in northern and northeastern parts of China

The northern and northeastern parts of China are 2 of the largest bases for crop production in China. It is very important to evaluate potential productivities and possible increases of crop production in these areas from the viewpoint of food self-sufficiency. Therefore, we first developed a set of digital maps including base maps, socioeconomic maps, meteorological maps, soil maps, and land use/land cover maps at a scale of 1:1,000,000. Then, we produced another set of maps showing potential crop productivities under different limiting factors and the increases of production possible for each crop by improving those limiting factors.

2) Environmental degradation in northern China due to land-use change

We studied the long-term problem of declining groundwater resources due to changes in land use and water use in the Hebei plain, northern China. We constructed a quasi 3-dimensional model of groundwater flow to simulate long-term changes up to 2030 in the groundwater level and the head of the unconfined/confined aquifers in the Hebei plain for several given groundwater pumping scenarios. The simulation shows that continuous pumping of groundwater at the 1994 rate may inflict serious damage on the unconfined aquifer in the vicinity of big cities located in the western region, as well as on the confined aquifer in the eastern region by 2030 (Fig. 8). On the other hand, pumping of a proper amount of unconfined groundwater is expected to be effective for the prevention of soil salinization.

Global Environment Division

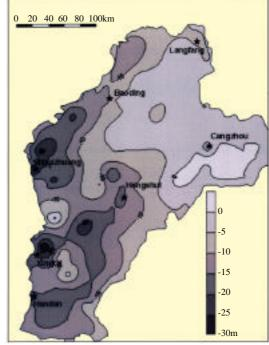


Fig. 8 Simulated result of the drop from the 2000 groundwater level in the unconfined aquifer at 2030 (Scenario: Continuous pumping of groundwater at the 1994 rate).

Studies on Communication and Countermeasure-Making Procedures Concerning Global Environment Risk Management

We conducted a 3-year research program on risk management of the global environment; the 2 most contrasting sub themes—those concerning climate change and acid rain—were successfully carried out in the second year.

1) On the basis of the environmental security concept, we examined the standpoint of our nation on climate change issues by reviewing various expected incidents, constructing the notions of the environmental security concept, and describing the historical development of the concept of the comprehensive security of Japan. To develop an instrument for national level policy-making, we closely examined the opinions and actions of citizen's panels in 3 autonomous bodies on the basis of our risk management formula to reveal ways to recognize and cope with the climate change risk. As a concrete measure of how local residents cope with the climate change issue, we surveyed and evaluated the development processes of wind power generation. Finally, we took into account the social constructivism approach in science studies to deal with the processes of opinion making under the limitations of uncertain scientific knowledge. The approach unveiled 3 stages in the life of scientific knowledge– production, distribution, and consumption. Each of these stages has an implication in the way a non-expert forms an opinion concerning a science-related issue.

2) We investigated the history of international cooperation to overcome the acid rain problems in east Asia, as well as in Europe and North America. The study showed that long-term cooperative research and intensive negotiation in addition to activities by various NGOs have been, and will continue to be, essential to reach an agreed SO_2 protocol. The study proposed a prototype of an international regime to prevent acid rain damage in the region. Further, we scrutinized policies of economic development and environmental regulation in China to predict the acid rain status in the near future and the possibility of international cooperation in Asia. Environmental degradation due to acid rain caused by coal combustion has been observed in south China. Our study points out the fact that the Chinese government has recently strengthened emission regulations; this is considered the consequence of diplomatic awareness of the risk recognition by their neighboring countries.

Plans to Maintain Global Environmental Protection from Widely Arsenic-Affected Groundwater

We plan to study the environmental cycling of arsenic in groundwater, especially after its use, in an arsenic-polluted area of West Bengal, India, in order to establish a scientific basis for the mitigation or remediation of the pollution.

The toxicity and environmental cycling of arsenic depends on its chemical form. Because Cl⁻ in environmental samples interferes with the speciation of some of the arsenic compounds by producing a ⁷⁵(ArCl)⁺-pseudo-peak in HPLC-ICP/MS, we developed an alternative speciation method based on the combination of HPLC, ultrasonic nebulizer, and microwave-induced plasma (MIP)/MS (HPLC-UN-MIP/MS); this was found sufficiently accurate to be applicable to analysis of real samples, including human urine. We collected several environmental samples, including atmospheric particulate matter, from the Domkal region, West Bengal, and arsenic analyses of them are now in progress.

Interdisciplinary Study on the Environmental Management, Planning, and Risk Communication in Gold Rush Regions

Problems arising from small-scale mining can be classified into different facets; e.g., environmental, technological, economic, cultural, and social. This research was initiated in April 2000 to coordinate many different methodologies toward a comprehensive solution. Environmental factors in areas of small-scale gold mining include denudation of forests, siltation of streams, pollution of water, soil and air, and poisoning of residents by mercury compounds formed during smelting and refining. Many of the problems in this category are directly or indirectly related to the behavior of mercury on the surface of the earth. Because knowledge of the basic analytical chemistry will contribute greatly to anticipating environmental change and damage to life, the project includes a basic study on the geochemical behavior of mercury. This basic study will review and develop analytical techniques and carry out chemical analysis of samples. During the first fiscal year, we reviewed the basic mineralogy and geology, and observed the mining and smelting practices in the Philippines. We obtained geologic materials and artifacts from a number of areas and analyzed them to determine the mercury concentration. In addition to these analyses, we applied the PIXE method to water and human hair samples. Many hair samples have already been analyzed and the donors informed of the results through our onsite project partners. The state-of-the-art PIXE of application in this project has been summarized and published, and forms the basis of an improved analytical system.

Regional Environment Division



The Regional Environment Division is a research unit dealing with both national environmental issues and overseas environmental pollution problems. The unit is composed of 16 research teams and 3 principal research staff. Team members have worked in cooperation with members of other NIES divisions and visiting scientists from both domestic and overseas institutions. Major target areas include environmental risk assessment, and pollution mechanisms and countermeasures. Since 1993, international research teams of the Division have been actively promoting the transfer of environmental technology to developing countries. Following is a summary of the current studies of the respective teams. Not all the Division's research projects are included in the present report. Research reports from the respective teams have also been published separately and are available upon request.

Traffic Pollution Control Research Team

This team mainly studies 1) methodologies for assessing the environmental impacts of traffic systems, particularly motor vehicles, and 2) technology assessment of environmentally advanced transport systems.

In recent years, monitoring and regulation of a number of volatile organic compounds (VOCs) in the air have been initiated because of their detrimental effects on health. We have carried out studies to estimate VOC emissions from motor vehicles and fuel distribution systems. We developed a model/calculation system of 1×1 km resolution based on a geographical information system (GIS). The system consists of the following: 1) road traffic census data matched to a digital road map, 2) detailed traffic composition data estimated from existing statistics, 3) VOC emission factors based on chassis-dynamometer studies and tunnel studies, 4) geographical position data of over 50 000 gasoline stations, 5) data on composition and distribution of gasoline, and 6) 1×1 km-resolution meteorological data based on data from AMEDAS.

We have tested an automatic multi-VOC monitoring system, which uses a GC/MS equipped with automatic data handling software for analytical quality assurance (AQA), by long-term monitoring of over 30 VOCs. Data from the automatic system agrees well with those measured by the official manual monitoring methods.

To accurately evaluate vehicle performance and exhaust characteristics, we designed and constructed an innovative vehicle test facility. In addition to conventional test instruments, it also has a 2-axis chassis-dynamometer, a temperature and humidity controllable wind-tunnel-type test room, a high-ratio dilution tunnel, and a largevolume diffusion chamber.

Accurate information on car use–for example, detailed patterns of driving style and journeys taken–and other conditions, such as temperature and road gradient, are indispensable not only to design and discuss an efficient and acceptable alternative to the present transportation system, but also to elucidate the characteristics of air pollution from vehicle exhausts. We have developed a monitoring system to collect such information, and have carried out a preliminary survey.

Traffic demand management (TDM) is an important and fundamental policy to reduce traffic pollution and energy consumption by traffic. We found that urban structure and life pattern affect car-use and, consequently, affects energy consumed by transportation. We reviewed and compared the present Japanese situation with urban planning policies designed to reduce car-dependence and to promote trips by foot, bicycle, and public transportation.

Urban Air Quality
Research TeamThe major objectives of the Urban Air Quality Research Team are to investigate the
mechanisms of urban air pollution formation in order to understand the relationship
between changes in the relative importance of various air pollution sources and the
spatial and temporal patterns of urban air pollution. The team's program for FY 1998
to 2000 comprised 5 research activities, mainly focused on characterizing sources of
VOC.

In cooperation with the Traffic Pollution Control Research Team, we continued a survey of VOC emissions from mobile and fixed sources based on inventory analysis. We used tunnel data to evaluate VOC emission factors from mobile sources in a real world situation. We updated our emission database for solvent VOC from painting and printing.

Analysis of air pollution trends related to changes in pollution loadings from various sources suggested a change over time in the mechanism of photochemical ozone formation in summer in both the Kanto and Kansai areas. Recently, we observed regional photochemical ozone maxima outside the central Kanto and Kansai areas. This trend of the maximum concentrations of urban oxidants spreading might be a reflection of increasing NO_x emissions–indicating an increase in ozone formation potential–and a decreasing ratio of the concentrations of VOC to NO_x–indicating a decrease in photochemical reactivity. In FY 2000, we conducted a series of 3-dimensional field observations covering the Kanto and Kansai areas to determine the mechanisms of air pollution formation.

We conducted thermally stratified wind tunnel studies, mainly focusing on air pollutant distribution in street canyons, to understand the dynamic behavior of urban air pollution. From the wind tunnel data, we developed a practical model for predicting air pollution concentrations for different degrees of atmospheric stability and different street dimensions. The results are useful for determining the optimum sites for air pollution monitoring stations, particularly for investigating the concentrations of hazardous VOC from automobiles. In FY 2000, we continued a study comparing wind tunnel data and computer-simulation data, in cooperation with the Japan Clean Air Program.

Analysis of air pollution trends has shown that annual average concentrations of ozone are increasing over a wide area of Japan. To determine the reasons for this increase, we continued our study applying the Models-3/Community Multiscale Air Quality (CMAQ) modeling system in association with the US EPA/National Exposure Research Laboratory.

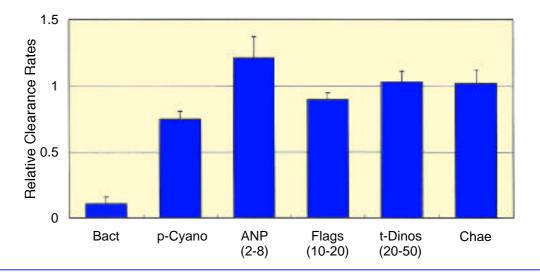
Coastal Environment Research Team The Coastal Environment Research Team aims to develop a precise scientific method to evaluate the vulnerability of shallow ecosystems through a special research project entitled "Studies on the Effect of Restorations on Marine Ecosystems and Restoration Efficiency in Coastal Zones".

As a part of the project, we conducted field surveys in Sanban-se, a shallow area at the head of Tokyo Bay, monitoring water quality, phytoplankton, and macro- and meiobenthos. Bivalves were the dominant benthos, accounting for more than 98% of the total biomass in terms of flesh dry weight (DW). Bivalve filter feeders can clear water columns and affect material cycles in shallow areas. We examined clearance or filtration by bivalves in laboratory and *in situ* experiments. We measured the clearance rates of the Manila clam *Ruditapes philippinarum* for chlorophyll-*a* (Chl-*a*) and various potential prey items (bacteria/picocyanobacteria to chain-forming diatoms) at 24°C in the laboratory. The soft-body-dry-weight (DW)-specific clearance rates for Chl-*a* were generally greater than 1.5 dm³g-DW⁻¹h⁻¹ (average = 2.0 dm³g-DW⁻¹h⁻¹) and were comparable to those for other bivalve species. Picocyanobacteria (ca. 1 µm long) and prey items larger than 2 µm were also filtered effectively. However, the specific clearance rates for free-living bacteria (ca. 0.4 µm long) were much lower than for other prey items (Fig. 1).

We measured sediment oxygen consumption (SOC) at a muddy sediment site (21 m in depth) in the Seto Inland Sea, Japan, once every 3 d in summer 2000. During the experimental period (15 July to 9 August), a diatom bloom occurred, lasted for about a week, and then ceased. The vertical flux of organic carbon and Chl-*a* at 12.5 m depth peaked sharply after the development of the bloom. Under these conditions, SOC ranged from 1.4 to 3.0 mmol-O₂ m⁻² h⁻¹ and was greatly affected by the biomass of macrozoobenthos present in the experimental chambers used for SOC measurements. However, SOC did not follow the changes in the vertical fluxes of organic carbon or Chl-*a*, and the effects of other factors, such as water temperature, concentrations of sediment Chl-*a*, and bacterial abundance, were minor. When SOC values corrected for macrozoobenthos biomass (1.8 mmol-O₂ m⁻² h⁻¹) were converted into the decomposition rates of organic materials they were nearly balanced with the

Fig. 1

Ruditapes philippinarum. Ratio of weight-specific clearance rates for each prey item to that for Nitzschia spp. (70-80 µm long). Vertical error bars show the standard error. Prey items are free-living bacteria (Bact; ca. 0.4 µm long), picocyanobacteria (p-Cyano; ca. 1 µm long), autotrophic nanoplankton (ANP), flagellates (Flags), thecate dinoflagellates (t-Dinos), and Chaetoceros spp. (Chae; chain forming). Their sizes (µm) are in parentheses.



vertical flux of organic carbon averaged over the experimental period (0.7 g-C m⁻² d⁻¹). This indicates that the muddy sediment area in the Seto Inland Sea plays an important role in the degradation of organic materials supplied from the water column.

Lake Conservation **Research Team**

A steady increase in recalcitrant dissolved organic matter (DOM)-defined as the DOM remaining after 100 d aerobic incubation-has been observed in several lakes in Japan, such as Lake Biwa, and may be a new type of lake-water pollution. The accumulation of recalcitrant DOM in lake water clearly influences the way that environmental protection of lakes should be managed; this phenomenon is new and has not been given any previous consideration. It also presents a serious challenge for drinkingwater management. Recalcitrant DOM could be a major precursor of trihalomethanes (THM) produced during chlorination in water treatment. Therefore, evaluation of the characteristics of DOM in lake water is urgently needed.

To examine the characteristics and dynamics of DOM in lake water, we developed a method by which DOM is separated into well-characterized macro-fractions. Using this fractionation method, DOM in water from eutrophic Lake Kasumigaura, its inflowing rivers, and several other DOM sources in the lake catchment area was fractionated into 5 classes: aquatic humic substances (AHS), hydrophobic neutrals (HoN), hydrophilic acids (HiA), bases (BaS), and hydrophilic neutrals (HiN).

DOM-fraction distribution patterns were significantly different depending on the origin of the sample (Fig. 2). AHS and HiA were the dominant fractions in DOM in all samples studied. HiA prevailed over AHS in the lake water, whereas AHS were slightly more abundant than HiA in the river waters. AHS were in the great majority in forest streams and plowed-field percolates. HiA abounded in paddy-field outflow, domestic sewage, and sewage-treatment-plant effluent. Only domestic sewage contained a significant amount of HoN, indicating the presence of linear alkylbenzene sulfonate (LAS)-like DOM.

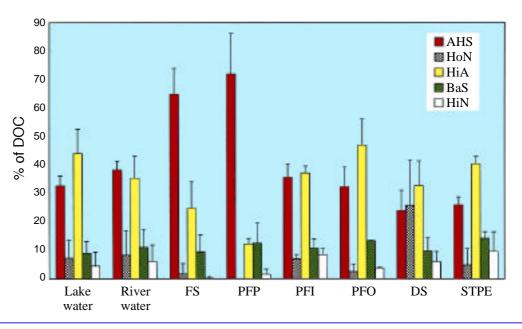


Fig. 2

Dissolved organic matter (DOM) fractionation of water samples from the center of Lake Kasumigaura, inflowing rivers, and other DOM sources in the lake's catchment area. DOM fractions are: AHS, aquatic humic substances;HoN, hydrophobic neutrals; HiA, hydrophilic acids; BaS, bases; HiN, hydrophilic neutrals. DOM sources are: FS, forest streams; PFP, plowed-field percolate; PFI, paddy-field inflow; PFO, paddy-field outflow; DS, domestic sewage; STPE, sewagetreatment-plant effluent. Error bars represent ± 1 standard deviation of the mean except for PFI and PFO; bars for PFI and PFO represent relative deviation of the mean

(|measurement-average|).

Hazardous Waste Research Team This team has undertaken experiments, using model wastes and small-scale landfills, to determine the mechanisms by which hazardous chemical compounds elute from landfills. We are also developing a methodology for monitoring toxicity.

We investigated patterns of dioxins eluted with water from bottom ash and flyash collected from municipal incinerators. We filled separate columns (60 cm i.d., 65 cm height) with bottom ash (41.52 kg) and flyash (34.65 kg) mixed with water, and slowly passed water through the columns. Dioxins in the eluted solutions were extracted with solid-phase extraction and determined by gas chromatography-mass spectrometry with an isotope dilution technique. We carried out this elution experiment over 1 year and took 6 sample fractions (10-12 l) from each column. In fraction #1 from the flyash column, the dioxin concentration rose by the initial drainage. However, the dioxin concentration became very low in fractions #2 to #6. The pattern of dioxin homologues in fraction #1 showed that homologues with many chlorine atoms tended to be the dominant PCDDs and PCDFs. In the elution from the bottom ash column, on the other hand, the initial drainage was not observed and it was noteworthy that only O8CDD concentrations were high. Dioxin concentrations in fraction #1 from the bottom ash column were not high except for O8CDD, and elution of low levels of dioxins continued for a long time. We estimate that the toxicity equivalent after fraction #4 was less than 1 pg l^{-1} , which is the environmental water regulation criterion. Therefore, we conclude that dioxin elution from reclaimed land would not be significant if the initial drainage from the landfill escapes.

Previous studies have shown high concentrations of 1,4-dioxane in leachates from many landfill sites. In this study, we collected samples of leachates monthly from 2 areas of reclaimed land and detected 1,4-dioxane in all samples. However, the origin of the 1,4-dioxane is still uncertain. We collected samples of bottom ash and waste plastics from this area of reclaimed land, shook them with water, and then determined the 1,4-dioxane concentration in the water solution. The waste plastics we collected here had been compressed and a heating process had been applied to further decrease the volume before they were dumped into the reclamation site. Our analysis detected 1,4-dioxane from bottom ash and from all waste plastics collected from this site. On the other hand, we detected 1,4-dioxane in only 2 samples of 26 kinds of plastic collected from the other waste management company that had not used a heating process to compress the plastics. At each site, 1,4-dioxane concentration from the dissolution test and 1,4-dioxane concentrations in the leachates were at equal levels. One of the mechanisms by which 1,4-dioxane is formed might, therefore, be the heating process or incineration.

As a model landfill experiment, we packed a mixture of bottom ash and plastics into a glass cylinder and analyzed the leachates for pH, electric conductivity, COD, inorganic elements, and organic components. Our analysis proved that 1) organic components in plastics were dissolved in water and lowered pH, 2) bisphenol A continued to elute after 2 years, and 3) within the inorganic component, there was a monotonous decline in concentrations of sodium, potassium and calcium, and on aluminum and boron fixed.

Water Quality Renovation Technology Research Team

This team previously studied the contamination of soil and groundwater with hazardous chemicals. Since FY 1996, the Team has filled the role of an ad-hoc project team to manage a new interdisciplinary area, entitled "Life-Cycle Assessment (LCA) of Environmental Burdens and Impacts Originating from Transportation and Waste Management Systems". The study worked toward the development of comprehensive environmental impact assessment methodology from the life-cycle point of view in two areas of concern: fundamental methodologies for life-cycle impact assessment (LCIA) and the application of such methodologies to case studies of transportation and waste management systems. In FY 1999, the Team continued its role as an adhoc interdisciplinary project team to manage a new research project entitled "Development of an Integrated Information System for Assessment and Management of Various Risks Including Environmental Endocrine Disrupters".

In the first year of this new 3-year project, the following studies were carried out. An integrated information system named the "virtual world" was developed, based on a geographic information system (GIS), in order to support risk assessment and risk management of various chemical substances at local and regional levels. The system consists of models for emission, fate prediction and exposure assessment, and databases for emission inventories, environmental monitoring, and observed effects on humans and ecosystems. Data collection for the system focused on emission sources of dioxins and their concentration in several media, as well as the environmental concentration of endocrine disrupting substances. Software tools were developed to support the analysis of these data in various geographical units, e.g. water basins and sewage systems. In addition, substance flow analysis was applied to plastic andditives, to seek possible sources of their release to the environment by tracing the flow of the substances "from cradle to grave". Geographic analysis of demographic and epidemiological data was also conducted.

The study in FY 2000 continued the topics described above; however, this year the study mainly focused on the development of an environmental modeling system for river water quality and the multimedia fate of chemicals. We defined the fundamental data structure of a river catchment system and developed a system for modeling river water quality based on this structure. We also defined the data structures for the necessary geographical, river, and chemical properties.

Air Pollutants Health Effects Research Team

This team has been investigating the role and risks of suspended particulate matter, such as diesel exhaust particles (DEP), diesel exhaust, and PM2.5 (particulate matter smaller than $2.5 \mu m$), in the pathogenesis of pulmonary and cardiovascular diseases.

In FY 1999, we started a special program on the effects of PM2.5, especially DEP, on the pulmonary and cardiovascular systems. The program has the following sub-themes: 1) electrophysiology of pulmonary and cardiovascular functioning, 2) pathology of the cardiovascular system, 3) pharmacology of toxicity and toxicity dosage in the cardiovascular system, 4) biochemistry of cardiac cells and blood endothelial cells exposed to PM2.5 *in vitro*, 5) immunology of tissue and cell damage, and 6) evaluation of overall risk to human health from exposure to PM2.5.

DEP, intravenously injected into rats, induced cardiac arrhythmia –such as ventricular premature and atrioventricular (AV) block– and a spontaneous decrease in blood pressure. The difference in response between the groups administered DEP at levels higher than 50 mg kg⁻¹ and the control group was significantly dose-dependent. Pharmacological investigations with guinea pigs showed that arrhythmia was first induced at 75.5 mg kg⁻¹ and the lethal dose was 132.0 mg kg⁻¹. Pathological analysis of guinea pigs showed that DEP were present in the small arterial endothelial cells following acute exposure. A subcutaneous injection of a low dose of DEP induced abortions in C57Black mice, suggesting that DEP might contain substances that affect the reproductive system. Intratracheally introduced DEP enhanced lung injury related to bacterial inflammation. These results clearly suggest that DEP exposure may cause toxic effects in the pulmonary, cardiovascular, and reproductive systems. We are now conducting more detailed research and an inhalation study.

Chemical Exposure and Health Effects Research Team

This team is in charge of the millennium dioxin research project titled "Exposure and Health Effect Assessment of Dioxins" from FY 2000. The purpose of this research project is to obtain basal data to assess the health risks of dioxins, especially their effects on reproduction and development in humans, by investigating the relationship between body burden of dioxins and biomarkers for health effects.

In FY 2000, in collaboration with the Obstetrics and Gynecology Department of Tokyo University and with the informed consent of the women concerned, we measured concentrations of dioxins in amniotic fluid to assess fetal exposure to dioxins. The median concentration of dioxins in amniotic fluid was 0.011 pg TEQ g-wet⁻¹ (range 0.002-0.066 pg TEQ g-wet⁻¹). This dioxin level was one fourth that of adult serum concentration. The placental barrier does exist; however, fetuses are exposed to a certain amount of dioxins *in utero*.

Drug metabolizing enzyme genes (CYP1A1 and CYP1B1) are sensitively induced by dioxins and related compounds via mechanisms mediated by the aryl hydrocarbon (Ah) receptor. Analyzing the expression of these dioxin-inducible CYP genes in humans may provide useful information on dose-response relationships between human exposure to dioxins and the biological responses as well as a method to assess the variability of human response. We therefore have developed a quantitative reversetranscription polymerase chain reaction (RT-PCR) assay using a real-time fluorogenic detection system. This real-time RT-PCR method has advantages over conventional methods in terms of performance, accuracy, sensitivity, wide dynamic range, and high-throughput capacity. Using this newly established quantitative RT-PCR assay method, we examined the profiles of CYP1A1 and CYP1B1 gene expression in the blood of 71 people in 2 population groups, incinerator workers (Group A) and reference subjects (Group B). Group A exhibited quite large inter-individual variations in the mRNA levels of CYP genes compared to Group B. These inter-individual variations may, in part, reflect different levels of exposure to dioxins as well as to other PAH, although other contributing and confounding factors, such as genetic background, need to be clarified.

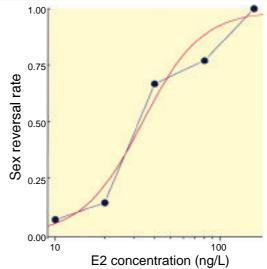


Fig. 3 Dose response curve of the sex reversal rate (%) of FLF strain medaka exposed to E2.

> Ecological Hazard Assessment Research Team

This team is studying effects of chemical substances on aquatic organisms and ecosystems. We have applied a number of long- and short-term test methods to assess the effects of endocrine-disrupting chemicals on reproduction of aquatic test organisms. We assessed the effects of 17 -estradiol (E2) and bisphenol A on the sex reversal and/or reproduction of 2 mutant strains of medaka (Oryzias latipes), drR and FLF. With the FLF strain, a fluorescent microscope can be used to distinguish genetic males from females by the white-pigment leucophores, which are absent in genetic females, in the egg stage from days 3 to 5 after oviposition. We exposed FLF male fry to E2 for 6 d, from day 3 after hatching, at nominal concentrations ranging from 0 to 160 ng l^{-1} . After that, we reared the fry in clean water for 3 months, and then examined their phenotypic sex. The dose response curve of sex reversal (from male to female) is illustrated in Figure 3. All males changed to phenotypic females at E2 concentrations of 160 ng l^{-1} , as determined by the absence of male-characteristic papillae in the anal fins and/or the gonad morphology. The EC₅₀, effective concentration of 50% sexreversal, of E2 was estimated to be 36.7 ng l^{-1} based on a regression curve generated by probit analysis.

We performed the following experiment to clarify the point when sensitivity to sex reversal from male to female in FLF medaka ended. We exposed fry (16 individuals per exposure group) to 200 ng l^{-1} E2 (nominal concentration) for 2 d; in each subsequent exposure group, the first day of exposure was shifted by 1-d intervals from day 1 $(12 \pm 12 \text{ h after hatching})$ to day 11 after hatching. After the exposure, the fishes were reared for approximately 3 months and their phenotypic sex was investigated (Figure 4). The sensitivity to the sex reversal was comparatively high in the first several days after hatching. The sex-reversal rate reached approximately 70% in the 2-d exposures and 100% in a 4-d exposure; however, the rate gradually decreased to 0% around 7 days after hatching. In addition, the reproductive potency of those which remained as males, even though more 50% sex reversal had occurred in the same exposure profile (Fig. 4, a, b, c), was not impaired judging from the fertilization rates of eggs produced from control females mated with the non-sex-reversed males. However, the reproduction of the females that had been sex-reversed from males was significantly impaired based on the number of eggs laid and their fertilization rates by mating with normal males.

Regional Environment Division

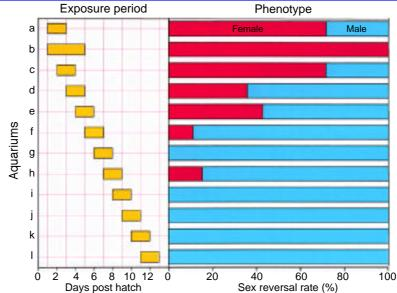
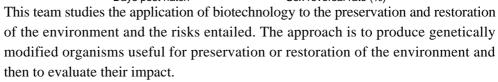


Fig. 4 Sex reversal rates (%) of FLF strain medaka exposed to 200 ng *t*¹ E2 in different exposure periods. Yellow bars (left) show the days after hatching when fish were exposed to E2. Red bars (right) indicate the ratio of sex reversal from male to female.

> Biotechnology Products Assessment Research Team



Using a mercury removal-recovery system able to recover mercury volatilized by biological reduction we tested the removal of mercuric chloride from a mercury-containing buffer solution and soil by resting cells of the genetically engineered mercury-volatilizing bacterium, *Pseudomonas putida* PpY101/pSR134. Under optimum conditions, nearly 100% of the 40 mg l^{-1} of mercuric chloride was removed from the buffer solution and 70% was removed from the soil. The *P. putida* cells were immobilized on various immobilizing carriers to stabilize the mercury removal activity and to prevent the release of genetically engineered cells into the environment. We tested continuous removal of mercury with a semi-batch operation by immobilized cells.

Volatile aliphatic chlorinated compounds, such as trichloroethylene (TCE) and 1,1,1trichloroethane (TCA), have been widely used as solvents; inappropriate disposal of these compounds has frequently resulted in contamination of groundwater. We isolated *Mycobacterium* sp. TA27 that can degrade TCE and TCA with ethane as its energy source. In this study, we determined the TCE and TCA metabolic pathways of strain TA27. The conversions to 2,2,2-trichloroethanol (TCAol), trichloroacetic acid (TCAA), chloral, and dichloroacetic acid (DCAA) derived from degraded TCE were 4.4%, 3.0%, 0.5%, and 0.4%, respectively. The production of TCAol, DCAA, and TCAA from the degradation of TCA suggested a novel pathway.

In plants exposed to ozone, the activity of 1-aminocyclopropane-1-carboxylate synthase (EC 4.4.1.14; ACS), which is the rate-limiting enzyme in the ethylene biosynthesis pathway, was induced after 1 h, while visible injury was not observed until 12 h later. Pre-treatment of plants with an inhibitor for ACS reduced visible damage caused by ozone exposure, suggesting that plants may be protected from ozone damage by suppressing the enzyme activity. Anti-sense DNA for ozone-

inducible ACS from tomato leaves (*LE-ACS6*) was introduced into tobacco leaves under the control of cauliflower mosaic virus 35S promoter. In 7 of the kanamycinresistant T2 generations, ozone-induced ethylene production was reduced in 3 lines. Visible damage was reduced in the 3 lines and the extent of damage was related to the level of ozone-induced ethylene production in the transgenic lines. These results suggest that introduction of anti-sense DNA for *LE-ACS6* improved the ozone-stress tolerance of plants.

Ascorbate (ASA) has an important function in scavenging active oxygen that is produced as a result of some environmental stresses. We have isolated 2 complete cDNA clones for the ASA biosynthesis pathway from *Arabidopsis* seedlings: these correspond to genes for galactono-1,4-lactone dehydrogenase (*GLDH*) and GDP-mannose pyrophosphorylase (*GMP*). Transgenic plants that over-produce or down-express these genes have already been generated. Several transgenic lines were obtained independently and we are presently analyzing their ascorbate content and tolerance to environmental stresses.

Urban Environment and Health Research Team

This team has studied the effects on human health of various urban environmental factors, such as air pollution and electromagnetic fields (EMF).

Public concern regarding possible health risks from residential exposure to low level, extremely low frequency electromagnetic fields (ELF-EMF) produced by power lines has been increasing in recent years. We carried out a project entitled "Health Risk Assessments of Exposure to Extremely Low Frequency Electromagnetic Fields" from FY 1997 to FY 1999.

We built an EMF exposure facility in the Homotron (Community Health and Noise Effects Laboratory). The exposure room (approximately $3 \times 3 \times 3$ m) was designed to optimize EMF field uniformity and to allow control of room temperature and humidity. The facility has a 4-coil system on each of the 3 orthogonal axes, north-south, east-west, and vertical. Volunteers were exposed to EMF, and we recorded the RR intervals (RRI) of their electrocardiograms. Within the range of 20 to 100 μ T we did not find any consistent or dose-dependent trends in average RRI, coefficient of variance of RRI, or spectral powers of heart rate variance. We also exposed volunteers overnight to 50 Hz, 20 μ T sinusoidal EMF + 3rd harmonic + 5th harmonic + transient 1 kHz, 100 μ T (at peak). There were no statistically significant differences between serum melatonin or growth hormone in volunteers exposed to overnight EMF and those not exposed to overnight EMF. We also conducted a field survey of residences close to power lines to determine their exposure to extremely low frequency EMF. Our results showed that the ELF-EMF levels in the bedrooms of the houses depended on the distance from power lines, not on the usage of household electric appliances.

Comprehensive Risk Assessment & Bioassay Team The main project of this team is to establish a comprehensive risk assessment system for environmental chemicals using various bioassays in combination. In particular, we have explored a novel biological index that represents the total hazard existing in the environment. In FY 2000, we made further comparisons of several simple bioassays, including cytotoxicity tests using 5 different cell lines from humans and rodents tested against chemical mixtures consisting of 5 to 20 reference chemicals. In addition, we applied these simplified cytotoxicity testings, together with ecotoxicological testings, to the assessment of the total hazard existing in environmental water and wastewater samples. We compared the resultant bioassay data with conventional chemical analysis data. We also investigated the molecular mechanisms for induction of cell death by these chemicals to establish a new biomarker for cellular damage.

International HealthThis team was organized to assess the health risks associated with air pollution in
Asian-Pacific countries, and to find effective risk-reduction strategies. International
cooperative research on assessment of exposure to both indoor and outdoor air pollution
was begun in China. Elevated levels of atmospheric pollutants from combustion of
fossil fuels were found both indoors and outdoors.

Following these results, we started a new research project to estimate the health effects of urban air pollution and to find preventative options in China.

This project is focused on air pollution caused by smoke from coal combustion in urban energy producing centers, by smoke from various kinds of factories, and by automobiles. In particular, we will measure the concentrations of small, suspended particulates, so-called PM2.5, which have recently begun to attract attention as a significant health-risk factor.

In this study, we will carry out continuous air pollution monitoring to obtain the seasonal variations and regional differences in air pollution levels, and carry out a survey to evaluate personal exposure of residents to PM2.5, at 3 selected locations in the subject city. To clarify the long- and short-term influences on the respiratory functions of school children, we will use a standardized questionnaire together with intermittent use of a spirometer.

International Water Environment Renovation Research Team

The focus of this team is to protect the aquatic environment and to restore eutrophic lakes, reservoirs, and rivers using systems based on bioengineering and ecoengineering. The main research activities are described below.

This team is extensively studying model aquatic ecosystems, such as microcosms, to evaluate the behavior and effects of chemicals, microbial pesticides, agricultural chemicals, and genetically engineered microorganisms in bioengineered and ecoengineered systems. For microcosms consisting of microorganisms (micro-animals and algae as producers and bacteria as decomposers), we achieved very good reproducibility and results similar to those from our research on material cycles, energy-flow, and interactions in natural ecosystems. Based on our results, we are applying these approaches to predict the effects of chemical pollutants in natural ecosystems, such as lakes and marshes.

Regional Environment Division

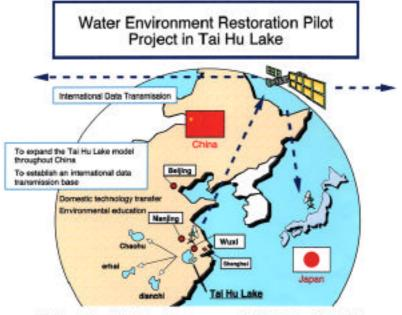


Fig. 5

International cooperation research project between Japan and China.

National Institute for Environmental Studies (NIES) Japan International Cooperation Agency (JICA)

One very important joint research activity concerns restoration of aquatic environments in developing countries, such as China, Korea and Thailand, where populations are increasing and industrial activities are growing. Their aquatic environments have been rapidly polluted as a result of this growth. Figure 5 shows an outline of the Japan-China joint research on environmental restoration of Lake Taihu that will be implemented by ODA with JICA technical cooperation. The research includes transfer and improvement of wastewater treatment technologies and a survey of Chinese wastewater characteristics and ratios of pollutant levels. The International Water Environment Renovation Research Team participated in an exchange of opinions on the importance of introducing advanced domestic wastewater treatment systems. Through this work, our team is promoting development of aquatic environmental restoration in China by bioengineering and ecoengineering systems, such as aquaticplant purification processes, soil treatment processes, and on-site domestic wastewater treatment processes.

International Ecosystem Management Research Team

This team has been investigating the functions of lacustrine and riverine landscape units in maintaining the diversity and integrity of aquatic organisms. Among the various landscape units, aquatic and riparian vegetation provides habitats to organisms, including plankton, fishes, birds and mammals, which enhance the biodiversity in the eco-regions at land-water interfaces. Complex geomorphic characteristics, such as channel meandering and pool-riffle sequences, are landscape units that are important in supporting such vegetation types and thus further enhance the biodiversity.

We investigated aquatic macrophytes, water quality, and phytoplankton community compositions in 3 lakes with different levels of vegetation coverage and nutrient concentrations on the Kushiro Moor during August 2000. Several species of endangered macrophytes (8 species in Lake Shirarutoro, 6 in Lake Takkobu, and 4 in Lake Toro) have probably become extinct since the previous investigation in 1991, for which ongoing eutrophication is suspected to be the primary cause. Linear

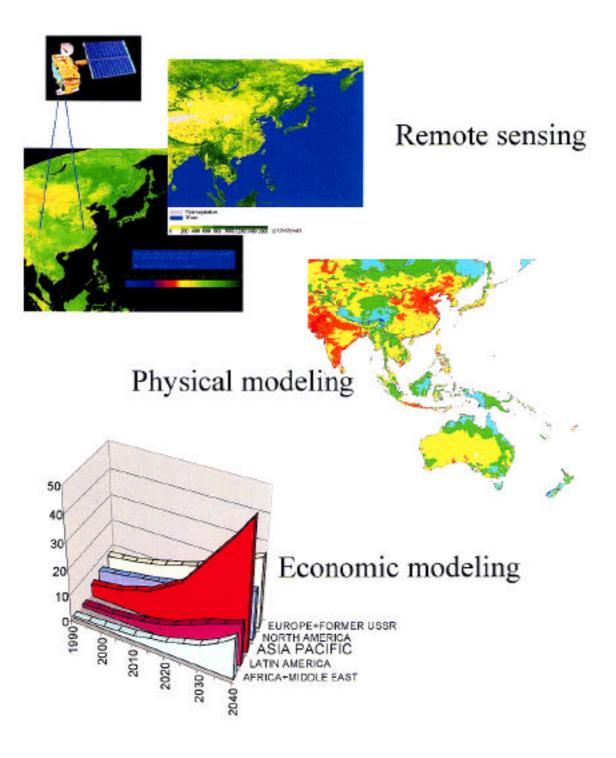
regression analyses of chlorophyll-*a* concentration versus limiting nutrients resulted in a significantly higher y-intercept and a lower slope for a lake with no submersed macrophytes (Lake Toro) than for a lake with abundant submersed macrophytes (Lake Takkobu), indicating differences in water quality, primary productivity, and food webs between lakes with and without the macrophytes. Correspondence analysis showed that 1) phytoplankton community structure differs between lakes with and without submersed macrophytes and that 2) the ordination of phytoplankton species was best explained by environmental gradients in variables such as TP and pH.

International Atmospheric Environment Research Team This team is investigating the origins, chemodynamics, and reaction mechanisms of atmospheric aerosols in China, using a chemical mass balance method and a stable isotope ratios method.

Big cities in those areas, for example Beijing, have been exposed to high atmospheric concentrations of anthropogenic aerosols as well as soil aerosols originating from desert/arid areas. One of our research topics is designed to increase basic understanding of the environmental behavior of the soil aerosol known as 'kosa'. We estimated the ratio of the kosa aerosol content in the total urban aerosol by determining the aluminum and carbonate carbon concentrations. In spring, we estimated the content of mineral aerosols (such as the kosa aerosol) to be over 30% of the total aerosol, whereas we estimated the ratio to be less than 30% in summer and winter in Beijing. We have also been monitoring the fallout dust, which involves particles larger than the atmospheric aerosol, inside Beijing since 1998. We found that in all seasons the contribution of soil was higher in the fallout dust than it was in the atmospheric aerosols. Based on elemental comparison, over 50% of the mass of dust in spring has the same soil origins as the kosa aerosol.

We surveyed several arid areas in Inner Mongolia and various deserts for the origins of the kosa aerosol. We found the surface soil samples from loess areas in Yinchuan, Datong, and Xuanhua to have higher concentrations of carbonate than the other places, and these concentrations were close to those of the kosa aerosol and fallout dust in Beijing. It is strongly suggested that the development of techniques to restore desertification/land degradation in those areas will be useful in lessening the mineral aerosol in Beijing.

Social and Environmental Systems Division



Environmental problems may be defined as those resulting from environmental changes that are consequences of various human activities. Whether these changes are pollution, physical degradation, or ecosystem destruction, they adversely affect or threaten our daily lives, well-being and socio-economic activities. Therefore, the human and societal dimensions of environmental changes are of the utmost importance for environmental protection and conservation. In this context, the Social and Environmental Systems Division is concerned primarily with present and future ways of interaction between social and environmental systems.

The Division consists of a Principal Researcher (PR) and 4 research sections– Environmental Economics (EE), Resources Management (RM), Environmental Planning (EP), and Information Processing and Analysis (IP). In FY 2000, these units conducted basic research on 9 topics.

	Research Theme	Responsible Section
(1)	Fundamental Research on Perception of the Environment	(PR)
(2)	Analysis of the Impact of Environmental Policy on the Economy	(EE)
(3)	Institutions and Measures for the Development	
	of International Coordination for Global Environmental Protection	(EE)
(4)	Analysis of Environmental Changes Associated with Development of	
	Water Resources	(RM)
(5)	Assessment of Environmental Loads Associated with Material Cycling	
	and Measures for Their Reduction Towards A Sustainable Society	(RM)
(6)	Environmental Planning Modeling Considering Local Conditions	(EP)
(7)	Information Processing Systems for Geographic and Image Data	(IP)
(8)	Modeling and Simulation Methodologies for Environmental Evaluation	(IP)
(9)	Consideration of the Human Dimension in the Value of Landscape	(EP)

Basic Research Topics of the Social and Environmental Systems Division

Topic 1, which was conducted primarily by the Principal Researcher and his associate, deals with the effects of selected basic issues on people's awareness and perceptions of the environment. Regional environmental recognition and regional policy needs were clarified on the basis of theoretical discussion and analysis of various descriptions in free-association surveys that were conducted with local respondents near the Greater Seto Bridge.

Environmental Economics Section

In topic 2, we are continuing our study of the effects of a carbon tax on the macroeconomy. In FY 2000, using our economic model, which has been improved and expanded from 10 to 17 sectors, including different transport and service sectors, we estimated the macro-economic impact of a carbon tax with regard to use of the tax revenue. In research topic 3, focusing on the Buenos Aires Action Plan established in 1998 and the "Clean Development Mechanism" proposed in the Kyoto Protocol, we analyzed the effects of climate policy options in relation to international negotiation processes after 2000.

Resources Management Section

In topic 4, we studied the impact of water resource development projects on water quality using as an example a project on a system to distribute water from a eutrophic resource. We investigated changes in water quality within the system and its surroundings as well as the impact on agricultural land and changes in the regional aquasphere. In addition, we investigated the use of communication tools for environmental monitoring with the participation of citizens.

Our society needs to undertake more environmentally oriented material cycling. Topic 5 deals with the development of a life-cycle assessment (LCA) methodology for assessing options to reduce environmental burdens, focusing on improvements in energy and material flows. We conducted case studies on beverage containers and on district heating/cooling systems by analyzing environmental burdens resulting from their production, use, and disposal. We also discussed simplification of the LCA methodology.

Environmental Improvement of local environmental plans is a central theme of topic 6. Many regional and local authorities, prefectural as well as municipal, are now engaged in formulating their own basic environmental plans in conformity with the National Basic Environment Plan. In addition, the latest national legislation on measures to prevent global warming requires intensive involvement of local authorities. In this regard, we have carefully identified and analyzed important common issues arising from the local planning process. In FY 2000, in a symposium of the Academic Society of Environmental Science, we discussed an environmental management system (EMS) for local authorities as a "local Agenda21" process. At that symposium, an EMS that includes partnership, characterized by external review and performance evaluation, was identified as having the potential to improve the EMS system currently used by local authorities.

Landscape evaluation is the main theme of topic 9. We carried out and published an extensive review of descriptions of the Japanese landscape by westerners. We analyzed landscape descriptions by foreign visitors in the Meiji era to identify differences from landscape descriptions by Japanese people.


Information Processing and Analysis Section

In topic 7, we applied advanced information processing techniques to analyze satellite imagery and geographic data in a number of studies. 1) Using satellite tracking and remote sensing techniques, we studied migration routes and habitats of endangered birds (red-crowned cranes and oriental white storks) in East Asia. We used a satellite tracking system to automatically obtain bird location data, from which we identified migration routes and important habitats. We used satellite remote sensing to investigate the environmental conditions of the habitats. 2) We used satellite images to study coral bleaching that occurred in the seashore of the Yaeyama-retto Islands in the summer of 1998. We found that coral bleaching could be detected by LANDSAT/TM images. 3) We estimated vegetation Net Primary Productivity (NPP) in East Asia by using the BIOME-BGC model. We used the Normalized Difference Vegetation Index (NDVI) dataset generated from NOAA/AVHRR data as input data to the model, together with meteorological and soil data.

Topic 8 focuses on development of models to analyze and quantitatively evaluate environmental changes, and on development of simulations based on these models, incorporating a new transformation technique to predict changes. Using the boundaryelement method, we developed and improved an elaborate traffic-noise propagation model. The model simulated noise propagation under complicated environmental conditions more precisely than conventional models did. In addition, we investigated methods for statistical analysis in the processing of environmental data.

Environmental Chemistry Division





Assaying antagonists to estrogen receptors by using yeast 2-hybrid system

High voltage generator of accelerator mass spectrometer

Environmental contamination by various toxic chemicals that threaten human health and wildlife, such as dioxins and endocrine-disrupting chemicals, emphasizes the importance of risk assessment and management of chemical substances. To provide a scientific basis for the risk assessment of chemical contamination, the Environmental Chemistry Division conducts fundamental research on measurement of environmental parameters and on the fates and toxicologies of chemicals. The Division consists of 4 sections: the Analytical Instrumentation and Methodology Section, which conducts research on analytical methods and instrumentation for environmental analysis, in particular using mass spectrometric systems; the Analytical Quality Assurance Section, which conducts research on standardization and quality assurance in environmental analysis; the Environmental Chemodynamics Section, which conducts research on isotope analyses and analyses of chemical states and speciation, as well as on the application of these analyses to understanding the environmental fates of chemicals; and the Chemical Toxicology Section, which conducts studies on the chemical structures and toxicities of both natural and anthropogenic toxic compounds.

In FY 2000, we implemented 7 basic research projects covering a wide range of environmental contamination by various chemicals. In addition, most members of the Division participated in many research projects in collaboration with other divisions of the Institute. Of particular interest were research projects concerning dioxins and endocrine-disrupting chemicals, in which Division researchers were core members of the research teams. In our Division, there are 2 ongoing programs supporting the environmental monitoring of chemicals: the Environmental Specimen Banking Program, and the Environmental Certified Reference Material (CRM) Program.

Below are brief accounts of some of the important results from the Division's research in 2000.

Development of a system for assaying antagonists to estrogen receptors by using yeast and its application to organotin compounds

We developed a system for assaying antagonists to estrogen receptors by using the yeast two-hybrid system incorporating a yeast toxicity test. The principle of the yeast antagonist test for estrogen receptors is to measure the inhibition of expression of galactosidase (b-GAL) by the competition reaction between a test chemical substance and -estradiol added into the medium at 300 pM as a ligand for the receptors. The yeast toxicity test, which measures the residual activity of -galactosidase using the test chemical alone, is designed to indicate the toxicity of the test chemical to yeast. Thus, by comparing the 2 results, we can determine both the general toxicity and the antagonist activity to estrogen receptors. We applied the yeast antagonist test for estrogen receptors to examine the antagonist activities of triphenyltin chloride (TPT) and tributyltin chloride (TBT) to estrogen receptors. For TPT, the EC₅₀ value was 32 nM in the -S9 test and 250 nM in the +S9 test (Fig. 1). TBT showed antagonist activities to estrogen receptors in the -S9 test only, and the EC_{50} value was 560 nM. TPT and TBT showed no toxic effect over the concentration range tested in this study. An estrogen receptor binding test (ER-ELISA) also showed that TPT and TBT were positive. These results suggested that the promotion of imposex observed in

Environmental Chemistry Division

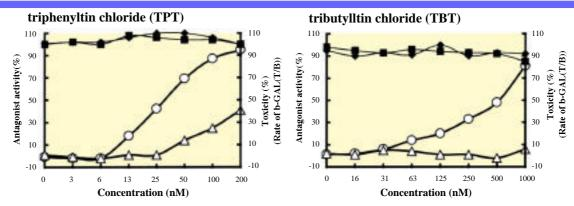


Fig. 1

Dose-response curves of antagonist activity and toxicity of triphenyltin chloride (TPT) and tributyltin chloride (TBT) of -S9 and +S9 using the yeast antagonist assay system for estrogen receptors. The values of antagonist activity are represented as the inhibited rate (%) of CLN intensity (T/B), and the values of toxicity are represented as the residual rate (%) of CLN intensity (T/B) of galactosidase. Antagonist activity of -S9 test (O), antagonist activity of +S9 test (), toxicity of -S9 test (\blacklozenge), and toxicity of +S9 test (■).

rock shells might be induced by the antagonist action of organotin compounds to estrogen receptors.

Global ocean thermohaline circulation during the last 5000 years as revealed by the dating of ancient animal bones by Accelerator Mass Spectrometry

The ocean is the largest reservoir in the carbon cycle on the surface of the earth. The radioisotope carbon-14 (¹⁴C), naturally produced by cosmic ray action in the atmosphere, decays with a half-life of 5730 years during its transfer into the ocean and subsequent circulation with sea water. As a result, dissolved inorganic carbon (DIC) in the surface sea water generally contains smaller ratios of ¹⁴C to the dominant stable isotope ¹²C and shows greater ages, 400 years on average, than the CO₂ in the atmosphere. This age difference is termed the "marine reservoir effect", and it shows local variation. Particularly greater ages, approximately 800 years, are shown in the North Pacific Ocean due to upwelling of old, deep-sea water in this region driven by the thermohaline circulation of the global sea water, a so-called "conveyer belt". The conveyer belt controls the global climate by heat transfer, and the historical reconstruction of its movement is important to understanding global climate change.

As the degree of reservoir effect reflects the strength of this conveyer belt flow, we studied historical changes in the conveyer belt based on the ¹⁴C age differences between terrestrial animals, which reflect the ¹⁴C age of the atmospheric CO₂, and marine animals, which reflect the ¹⁴C age of the oceanic DIC (Fig. 2). A ¹⁴C age difference of about 800 years, derived from the analyses of bone collagen of deer and seals buried in the same layers, has remained nearly constant during the last 5000 years (Fig. 3). This suggests that the global thermohaline circulation (conveyer belt) has been moving fairly constantly during this period. In addition to this, by comparing ¹⁴C contents of human bone collagen with those of deer and seal, we found that the major source of proteins for people living in this place 5000 years ago was of marine origin (80% from marine sources).

Surface alteration of naturally weathered biotite

The natural processes of rock and mineral weathering is a major research topic in earth and environmental sciences. Surface analytical techniques, such as secondary ion mass spectrometry (SIMS) and X-ray photoelectron spectroscopy (XPS), are useful tools with which to get clues on the mechanisms of chemical weathering, which is essentially a surface process. For a better understanding of the chemical weathering process, we used SIMS and XPS to examine surface alterations in laboratory weathered

Environmental Chemistry Division




Fig. 2 Carbon cycling through the conveyer belt.

and naturally weathered biotite (K(Fe,Mg)₃AlSi₃O₁₀ (OH,F)₂), a common rockforming aluminosilicate mineral. We collected naturally weathered biotite samples from Yakushima Island; from Inada, Ibaraki; and from around Mt. Pinatubo, the Philippines. The surface analysis of biotite treated with an acid solution (50 mM H₂SO₄) showed that Fe, Mg, K, and Al were selectively leached during acid dissolution, resulting in the formation of an altered surface layer rich in Si (SiO₂nH₂O). After acid dissolution for 1 week, we estimated the thickness of the altered surface layer to be about 100 nm. On the other hand, such a thick altered surface layer was not observed in the case of naturally weathered biotite. The SIMS depth profiles of naturally weathered samples indicated that Si was somewhat enriched and Fe and Mg were somewhat depleted in the surface layer (< 100 nm). In contrast to acid-leached biotite, Al was held in the surface layer under natural weathering. We attribute the differences in altered surface layers (thickness and chemical composition) between acid-leached and naturally weathered biotites to the acidity and dissolved components of the ambient solution.

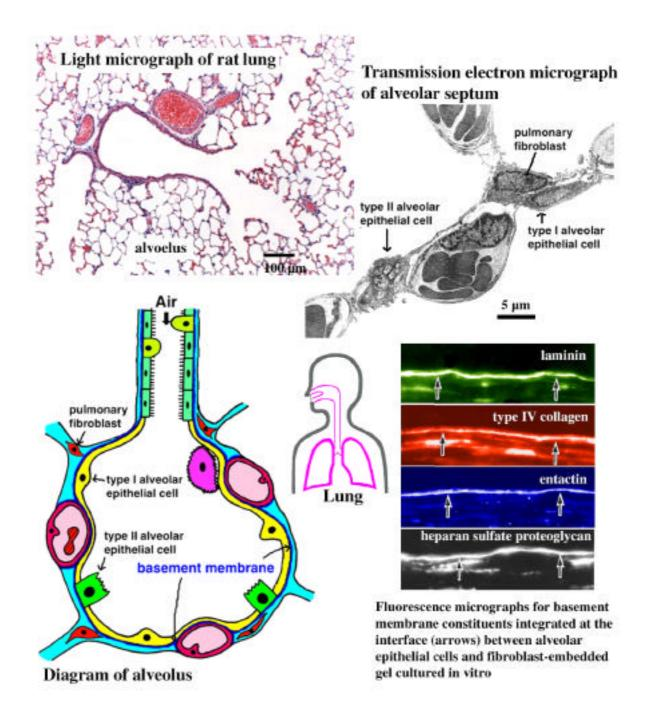
Metabolism and biological effect of a cyanobacterial toxin (Dhb-microcystin)

Several genera and species of cyanobacteria (blue-green algae), which form massive growths (blooms and scums) in eutrophic lakes and reservoirs, produce cyclic heptapeptide hepatotoxins, known as microcystins. Microcystins are protein phosphatase inhibitors and are recognized to be liver tumor promoters. The WHO has adopted a provisional guideline value of $1.0 \ \mu g \ l^{-1}$ for microcystin-LR. Nodularin, an Adda- and Dhb-containing cyclic peptide toxin isolated from the brackish water cyanobacterium *Nodularia*, is not only a tumor promoter but also a carcinogen. Dhb-microcystins have been suggested to be carcinogenic because of their structural relationship with nodularin.

1) During our investigations of the toxic compounds in cyanobacteria, we found a new Dhb-microcystin from *Planktothrix*. The structure was elucidated by spectral data and chemical degradation.

2) We tested microcystin and Dhb-microcystin for reactivity with surfhydryl groups. We treated microcystin and Dhb-microcystin with glutathione in the same tube at alkaline pH. After 30 min, only microcystin reacted with glutathione. Even with overnight treatment, Dhb-microcystin did not react with glutathione. These results suggested that the metabolism of Dhb-microcystin is different from that of microcystin *in vivo*.

Environmental Health Sciences Division



The mission of the Environmental Health Sciences Division is directed to studies on the possible effects on human health of harmful environmental chemicals -such as dioxins, environmental endocrine disruptors, heavy metals, and air pollutants- and physical agents, such as ultraviolet rays and electromagnetic fields. From this perspective, we aim to utilize the knowledge and information obtained from these studies to provide a scientific basis for risk assessment of these agents, alone or in combination. In this division, we have performed both epidemiological and experimental studies. In the latter studies, we have utilized laboratory animals as an experimental model for humans. Although the use of laboratory animals is essential to study how environmental chemicals affect humans, we recognize the importance of alternative experimental models that replace laboratory animals. This approach is thought to be appropriate not only for animal welfare but also for the innovation of new technologies to provide practical and convenient tools for basic understanding of toxicity mechanisms. This year's report of the Environmental Health Sciences Division focuses on one of our studies on the development of an *in vitro* cell-culture system that is intended to be used for inhalation toxicology.

The use of alveolar epithelial cell cultures is an easy and useful way of performing exposure assays in vitro. Alveoli in the lung are composed of types I and II alveolar epithelial cells, with endothelial cells in the capillaries and pulmonary fibroblasts in the interstitium. Beneath the alveolar epithelial cells lies a thin layer of basement membrane with a highly integrated architecture composed of extracellular matrix molecules. The basement membrane regulates cellular functions, such as migration, proliferation and differentiation, and acts as an air-blood barrier (Fig. 1). Although the basement membrane is recognized as important for the integrity of epithelial tissues, it is not sufficiently clear how the formation of the basement membrane is regulated under physiological conditions in vivo. Therefore, it has been difficult to reproduce in vitro epithelial tissues that reflect their in vivo structures and express their intrinsic functions. From the standpoint that formation of the basement membrane is crucial for *in vitro* epithelial tissues to perform their normal functions, we reproduced the pseudo-physiological conditions mimicking the cellular environments surrounding alveolar epithelial cells so that the cells could assemble the basement membrane in vitro.

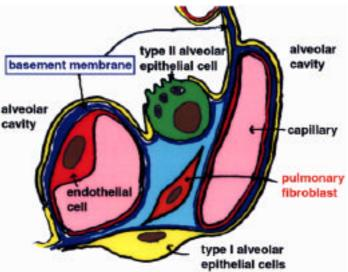


Fig. 1 Diagram of the alveolar septum.

Environmental Health Sciences Division

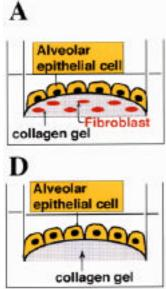
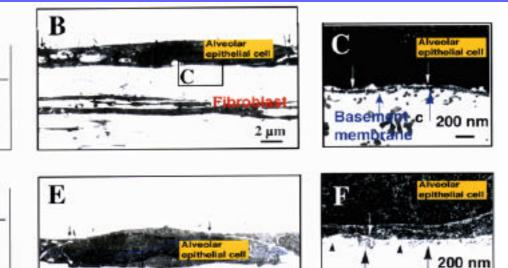


Fig. 2

Culture diagrams and transmission electron micrographs of cocultures of alveolar epithelial cells with pulmonary fibroblasts (A, B and C) and alveolar epithelial cells alone (D, E and F). C and F are the enlarged photographs framed in B and D, respectively. Tight junction (small arrows), basement membrane (big arrows) and discontinuous sites of basement membrane (arrows heads) are indicated.



 $2 \mu m$

Mesenchyme-epithelium interaction is considered important for lung morphogenesis; therefore, we focused on the contribution of pulmonary fibroblasts as a partner in the formation of the basement membrane. Alveolar epithelial cells, when co-cultured with fibroblasts embedded in a collagen matrix, were able to form a continuous basement membrane structure (Fig. 2 A, B, C). Major constituents of the basement membrane, such as laminin, type IV collagen, entactin (nidogen) and heparan sulfate proteoglycan, accumulated in the basement membrane. Alveolar epithelial cells cultured alone on a collagen matrix could not achieve the formation of a continuous basement membrane (Fig. 2 D, E, F); deposits of major basement membrane constituents beneath alveolar epithelial cells were faint and discontinuous (Furuyama, A., Kimata, K. and Mochitate, K., Cell Struc. Func. 22, 603-614, 1997). We therefore succeeded in making an *in vitro* equivalent of the alveolus. Our results showed that fibroblasts play a crucial role in the formation of the basement membrane by alveolar epithelial cells.

F

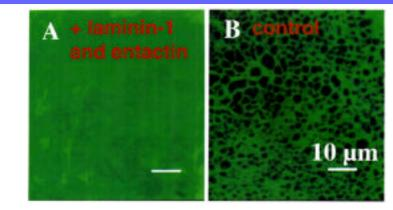
Although a major role of pulmonary fibroblasts is to construct the extracellular matrix of the interstitium that maintains the integrity of pulmonary structure during ventilation, it is also probable that fibroblasts contribute to basement membrane formation by the secretion of basement membrane constituents. We investigated the role of pulmonary fibroblasts as an exogenous source of basement membrane constituents. Immunohistochemical study of fibroblasts and immunoprecipitation of fibroblast-conditioned medium revealed that fibroblasts secreted and deposited the major basement membrane constituents. Alveolar epithelial cells, when supplemented with exogenous laminin-1 and entactin, formed a continuous basement membrane beneath themselves (Fig. 3). These results showed that alveolar epithelial cells need exogenous laminin-1 and entactin to assemble them into the basement membrane and complete its formation (Furuyama, A. and Mochitate, K., J. Cell Sci. 113, 859-868, 2000).

In the development of the lung, various cytokines expressed may affect the behavior of alveolar epithelial cells; transforming growth factor- 1 (TGF- 1) is a representative cytokine involved in extracellular matrix metabolism and is released from fibroblasts. We studied the role of TGF- 1 from pulmonary fibroblasts in basement membrane

Environmental Health Sciences Division

Fig. 3

Deposit of type IV collagen on basement membrane by alveolar epithelial cells supplemented (A) or not supplemented (B) with laminin-1 and entactin. Examination with a confocal laser scanning microscope.



formation by alveolar epithelial cells. Alveolar epithelial cells in culture supplemented with 1.0 mg/ml TGF- 1 formed a continuous basement membrane. Synthesis of basement membrane constituents was significantly enhanced in a dose-dependent manner by the addition of TGF- 1. TGF- 1 did not affect the synthesis of extracellular matrix-regulatory enzymes, such as type II transglutaminase, matrix metalloproteinase-2, plasminogen activator inhibitor-1, or tissue inhibitor of matrix metalloproteinase-1. However, formation of the basement membrane was inhibited at 5.0 ng/ml TGF- 1 by an increase in the amount of cellular fibronectin and type I collagen deposited beneath the alveolar epithelial cells. These results showed that TGF- 1 also regulates basement membrane formation by alveolar epithelial cells (Fig. 4) (Furuyama, A. et al., Eur. J. Cell Biol. 78, 867-875, 1999).

In summary, basement membrane formation is a typical collaboration between alveolar epithelial cells and pulmonary fibroblasts. Mesenchyme-epithelial interactions are indispensable for constructing the alveolar structure and for performing the physiological functions of the lung. The alveolar equivalent developed in this project can be used for *in vitro* research into tissue repair and is expected to be a useful tool to assess the effects of environmental pollutants on the lung.

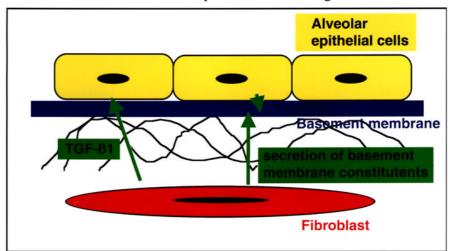



Fig. 4 Role of pulmonary fibroblasts in the basement membrane formation by alveolar epithelial cells.

Atmospheric Environment Division









The Atmospheric Environment Division conducts basic research on the distribution, properties, and reactions of atmospheric constituents including pollutants, as well as joint project studies with other divisions on, for example, the ozone layer, global warming, acid rain, satellite observations, and urban air quality. The Division consists of 4 sections whose research themes are briefly described below. Several experimental and measurement facilities, including a photochemical reaction chamber, a large-scale lidar (laser radar), an ozone lidar, an aerosol chamber and a wind tunnel, are operated for basic and applied studies in cooperation with the Global Environment Division.

Atmospheric Resea Physics Section data a

Research in the Atmospheric Physics Section is focused on numerical modeling and data analysis of atmospheric dynamics and climate systems. A major research topic is analysis of the global and regional climate system using observational data and the CCSR/NIES climate model developed through joint research with the University of Tokyo (Fig. 1). The results facilitate studies of both global-and regional-scale environmental issues, such as the evaluation of climate change. Related research topics include evaluation of the direct and indirect effects of aerosols on global-scale climate change under conditions of increasing atmospheric greenhouse gases, and the development of a regional climate model that includes land surface processes in East Asia. Other specific research themes include derivation of tropospheric aerosol optical parameters from satellite image data, aerosol transport in the climate model, water exchange between atmosphere and land, improvement of parameterization of cumulus convection in climate models, global tracer transport of air pollutants in East Asia.

Chemical Reaction Section

The Chemical Reaction Section deals with chemical processes taking place in the atmosphere. We have carried out studies on the photochemistry of free radicals, studies on the kinetics and mechanisms of atmospheric reactions, and field observations of reactive species related to photochemical ozone formation, secondary aerosol transport, and acid deposition.

Gas-phase Reactions and Spectrometry of Radicals

Laser-induced fluorescence spectra of *trans*- and *cis*-2-chloro-vinoxy radicals (CHCl-CHO) were observed in the region of 320 to 360 nm. We produced the radicals by reacting oxygen atoms with chlorinated ethylenes, such as CH₂CHCl, CH₂CCl₂, CHClCHCl, and CHClCHF, and also by abstracting a hydrogen atom from

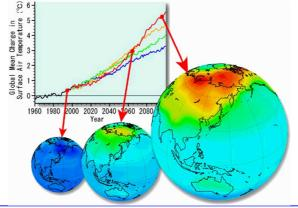


Fig. 1

Future projection of climate change using the CCSR/NIES climate model. Geographical distributions of the changes in surface air temperature from the present are shown for the most extreme case of warming predicted by numerical experiments based on 4 emission scenarios of greenhouse gases and aerosol sources.

chloroacetaldehyde with a Cl atom. We found that the C-C-O skeleton and spectroscopic character of the *cis*- and *trans*-CHClCHO were closer to CH_2CHO than to CH_2CFO which suggested that the reaction mechanisms of O + halogen-substituted olefins are similar to those of O + olefins.

We examined temperature-dependent photochemical ozone formation in a toluene/ NO_x /dry-air/photoirradiation system. A chemical box model calculation suggested that the observed temperature-dependence could be explained in terms of the equilibrium reaction between an OH-adduct radical, O_2 , and peroxy radicals.

Observations of Atmospheric Pollutants in Remote Islands and over the East China Sea

We monitored ozone and hydrocarbons on Okinawa Island. To get high time-resolution data for hydrocarbons, we set up an automatic sampling system that could collect samples at 4-h intervals at Cape Hedo. Low-molecular-weight hydrocarbons, such as ethane and propane, showed a cyclic variation with a frequency of a few days. It was clear that high concentration air masses came from continental Asia and that low concentration air masses came from the Pacific Ocean.

We carried out aircraft observation of atmospheric pollutants over the East China Sea. The Kosa event was visible and we observed high concentrations of SO_2 (> 10 ppb), NO_y (up to 15 ppb), and ozone (> 100 ppb). Sulfate concentration showed a good correlation with the concentrations of SO_2 , NO_y, and PM2.5, but no correlation with PM10.

Upper-Atmospheric Environment Section

Researchers in the Upper-Atmospheric Environment Section study laser remote sensing methods, using such instruments as the lidar (laser radar), and conduct observational studies of the atmosphere using these methods.

We have conducted continuous observation with a compact ground-based lidar since 1996 in Tsukuba to study climatological features of distribution of aerosols and clouds. This year, we started observations in Nagasaki and Beijing in cooperation with Nagasaki University and the China-Japan Friendship Center for Environment Protection, respectively, to study transport of Asian dust aerosols (Fig. 2).

We also conducted observations with the lidar on board the research vessel "Mirai" in 3 cruises in the western Pacific. Latitudinal distribution features of aerosols and clouds were revealed. In the region below about lat 25°N, large size sea-salt aerosols were dominant in the marine atmospheric boundary layer. In contrast, above lat 25°N where westerly airstreams from the Asian continent prevail, the density of small aerosols was higher.

We developed a new bistatic lidar method for observing particle sizes in low-water clouds. The method utilizes scattering angle dependence of the polarization components on the particle size of the scatterer. After studying the method theoretically and experimentally, we developed the receiver system for the Mirai lidar.

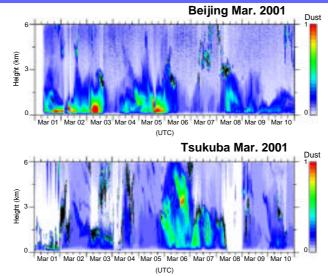


Fig. 2

Time-height indication of Asian dust aerosols observed in Beijing and Tsukuba. Asian dust events were observed in Japan with time lag of about 2 days.

We studied data analysis methods to retrieve optical parameters and distribution of aerosols and clouds for future satellite-borne Mie scattering lidars. We used the Monte Carlo method to study the effect of multiple scattering and to study a method of data retrieval that considers this effect. We also studied the multiple-field-of-view method utilizing the multiple scattering effect for the planned joint NASDA-ESA earth radiation mission.

Atmospheric Measurement Section

The special emphasis of the Atmospheric Measurement Section is on field studies of trace atmospheric constituents including greenhouse gases, reactive chemical species, and aerosols. To understand their origins, distribution and fate in the troposphere, we measured their concentrations and isotopic compositions on global and regional scales. In 2000, we continued measurements of greenhouse gas concentrations at Ochiishi and Hateruma Monitoring Stations. The average rates of increase in methane concentration for the period from 1996 to 2000 were found to be 4 ppb/yr at Ochiishi and 5 ppb/yr at Hateruma. However, a closer look at the variation in concentrations revealed that the increase was by no means uniform: the rate rose temporarily to 20 ppb/yr 1998 and then fell to -10 ppb/yr in 1999. The rate of increase in nitrous oxide concentration was 0.8 ppb/yr at Hateruma during 1996 and 2000; since 1999, it has shown an upward trend reaching 1 ppb/yr in 2000. We measured the abundance ratio of the stable isotope ¹³C in carbon dioxide for air samples taken over Japan and Siberia. We found that the abundance ratio decreased significantly in 1998, but less in 1999; this observation corresponded to the behavior of the concentration, whose rate of increase was high in 1998 and low in 1999, and suggested that the net amount of exchange between the atmosphere and the terrestrial ecosystem varied over those 2 years.

We carried out artificial cloud experiments in a 430-m vertical mineshaft in Iwate Prefecture. In these experiments, clouds were formed in an updraft generated by an electric fan operated at the top of the shaft. Density and size of cloud droplets were varied by adding various kinds of condensation nuclei into the air stream at the bottom of the shaft. A model tree was placed at the top to study the occult deposition onto leaves, and we investigated, for example, the relation between the deposition amount and the wind velocity.

Water and Soil Environment Division









Kuchoro River Catchment (Hokkaido) The Water and Soil Environment Division conducts both fundamental and applied research on transport, biological degradation, and chemical reactions of pesticides, organic matter, heavy metals, chlorinated aliphatic compounds, and biologically available nutrients in aquatic and soil systems. The results of these studies are integrated into biogeochemical models to contribute to the conservation and protection of the environmental quality of such systems.

The division consists of 4 sections: the Water Environment Engineering Section, the Water Quality Science Section, the Soil Science Section, and the Geotechnical Engineering Section. We, in collaboration with members of the Global Environment and Regional Environment Divisions, currently use such experimental facilities as a fresh water microcosm, a marine microcosm, lysimeters, the Environmental Biotechnology Laboratory, and the Lake Kasumigaura Water Research Station.

Water Environment Engineering Section

Modeling and application of sediment routing in river catchments

Sediment transport not only causes the deformation of river morphology, but also changes terrestrial and aquatic ecosystems. Hence, control of sediment from upstream to downstream is indispensable to preserve and manage the aquatic environment and landscape in river catchments. River catchments consist of the river network itself together with various kind of land use. In this study, we proposed 2 mathematical models from the viewpoint of constructing a sediment routing model for entire river catchments.

(1) Two-dimensional flood propagation model

Fine sediment flowing into the Kushiro Mire has increased due to river channelization and agricultural development. Consequently the largest wetland in Japan has been gradually shrinking, causing the degradation of the environment in the mire. In order to predict the propagation of floods and fine sediment, we developed a 2-dimensional flood model, inclusive of the hydraulic resistance of vegetation and a diffusion model of cohesive fine sediment. The results, applied to the Kushiro Mire, showed that the calculated water level qualitatively corresponded to the measured data, which means that the hydraulic resistance of vegetation is significant.

(2) Sediment runoff model due to rainfall runoff processes

We theoretically examined a sediment discharge equation, which included the hydraulic effect of vegetation cover, based upon experiments with a rainfall simulator and previously obtained data. The sediment yield from slide of the surface soil layer was dynamically estimated based upon the stability analysis of steep slope. By applying the proposed model to the Kucyoro River catchment flowing into the Kushiro Mire, we showed that both the sediment yield and the transport of fine sediment throughout the river network is significantly influenced by the different land uses along the streams of the catchment.

Water Quality Science Section

Evaluation of the water purification function of an artificial reed field wetland created on dredged sediments

Several hundred wetlands have now been built throughout the world, primarily for

the purposes of improving water quality. It is widely recognized that wastewater treatment by using constructed wetlands is simple, effective, reliable, and economical. The objective of this study was to evaluate the water purification function of artificial reed field wetland ecosystems created on dredged sediments. We used reed fields planted with reed seedlings on dredged sediments for creating an artificial wetland pilot-plant.

The germination rate of the reed seedlings increased with temperature, and was independent of location, but decreased with increase of salinity. Low-temperature pre-treatment of seedlings at 5° C before germination played an important role in overcoming the adverse effect of high salinity. The growth of seedlings on dredged sediments was good and stable during the 2-year experiment.

In addition, the results from using secondary wastewater to determine the purification function indicated that the removal rates of total nitrogen ranged between 0.1 and 1.3 g m⁻² day⁻¹ and the removal rate of the phosphorus ranged between 0.02 and 0.23 g m⁻² day⁻¹. In summer, the removal rates of nitrogen and phosphorus increased to 1.1-1.5 and 0.2-0.3 g m⁻² day⁻¹, respectively. These results suggest that the creation of reed fields with seedlings on dredged sediments might be applicable to large areas, including brackish-water areas.

Soil Science Section Effects of heavy metal pollution from lead-free electronics wastes on soil ecosystems

Heavy metals are a principal source of environmental contamination. Various kinds of heavy metal contamination in the environment have recently begun escalating. Because of the concern about toxicity of lead to living things, materials once made of lead are now increasingly made of lead-free materials. As a result, use of bismuth, antimony, indium, silver, etc. will expand as they replace lead in many kinds of semiconductors or solders. Therefore, heavy metal contamination by these leadreplacement metals is expected to become serious in the future. However, we still lack information about these lead-replacement heavy metals, particularly their behaviors and toxicities.

In order to understand the behaviors and toxicities of these lead-replacement metals in soils, we set up undisturbed soil lysimeters (80 cm \times 150 cm), which can determine the soil temperature, pF value, and collect soil solutions with depth. We collected soil cores for the lysimeters from Andosol in Tsukuba. Room temperature and soil temperature were controlled at 25 °C and 20 °C, respectively. We applied silver (Ag), indium (In), tin (Sn), antimony (Sb), and bismuth (Bi) to the lysimeter soils at 10 to 100 times their natural abundance.

We determined natural abundances of Ag, In, Sn, Sb, and Bi in this soil by ICP-MS after acid digestion by HNO_3 : $HCIO_4$: HF = 1 : 1 : 1. Average concentrations in the A-horizon (0 to 60 cm depth) were as follows: Ag, 0.16 ± 0.01 ppm; In, 0.093 ± 0.007 ppm; Sn, 2.5 ± 0.2 ppm; Sb, 0.77 ± 0.05 ppm; and Bi, 0.33 ± 0.02 ppm. Average concentration of Bi in the B-horizon (60 to 180 cm depth) was 0.29 ± 0.01 ppm.

Water and Soil Environment Division

We investigated the effect of the lead-replacement metals on soil bacterial population growth in a 1/10 TSB solution media by using the MPN (most probable number) method. The population growth of the bacterial fraction was suppressed by 1 ppm of Ag and 50 ppm of Bi. So far, the accumulation of these 2 lead-replacement metals is not so serious that their abundances induce ecotoxicity. However, if large quantities of these metals accumulate in the soil, it will be detrimental to living things, which is the same as for other metals now considered detrimental.

Geotechnical Land subsidence in Takada, Joetsu, Japan

Engineering Section

Urban Takada, situated south of the city of Joetsu in western Niigata Prefecture, is a typical heavy snowfall area in Japan. The groundwater level decreases greatly in winter, due to excessive pumping of groundwater to melt snow, resulting in subsidence caused by consolidation of Quaternary deposits. Recently, severe decline of the groundwater level of a confined aquifer at about 50 to 60 m deep, known as "G1 bed", has occurred due to increase pumping of groundwater from wells there. The "C1 bed", about 6 to 50 m deep, is mainly composed of very soft clay with humus, and accordingly its compressibility is large.

Environmental Biology Division



The Environmental Biology Division consists of 4 sections: Molecular Biology, Environmental Microbiology, Environmental Plant Science, and Ecosystem Study. The Division carries out basic and applied research on the effects of various environmental stresses, both chemical and physical, on organisms at various levels, from molecules and cells to individuals, species, populations, and ecosystems. The Division's work is also directed towards the conservation of genetic diversity, species, and ecosystems. In 2000, the Division performed 18 studies funded by NIES, 2 studies funded by the Environmental Research and Technology Division (Environment Agency), 1 study funded by the Science and Technology Agency, and 5 studies funded by the Japan Ministry of Education, Science and Culture.

Molecular Biology Section

Research in the Molecular Biology Section has included physiological and molecular biological studies on the mechanisms of plant tolerance to stress caused by various environmental conditions.

Ozone is considered the most phytotoxic air pollutant to which vegetation is exposed in the natural environment. Until now, assessments of the phytotoxicity of this pollutant have been performed largely based on estimates of visible leaf injury. We developed a novel method to detect and analyze the effects of ozone on plants that is more sensitive and specific than other methods currently available. This method is based on the detection of changes in expression of selected genes by cDNA microarray analysis. Using this method, shifts in gene expression in *Arabidopsis thaliana* induced by ozone exposure were shown to be distinct from those induced by drought or wounding, but similar to responses induced by UV-B irradiation (Fig. 1). These findings illustrate the potential of the cDNA microarray technique for detecting and analyzing the responses of plants to various stresses.

Environmental
MicrobiologyResearch conducted in the Environmental Microbiology Section includes: 1) studies
on microbial diversity, including genetic and morphological variations, potential
biodiversity in nature, and functional diversity in microbial communities; 2)

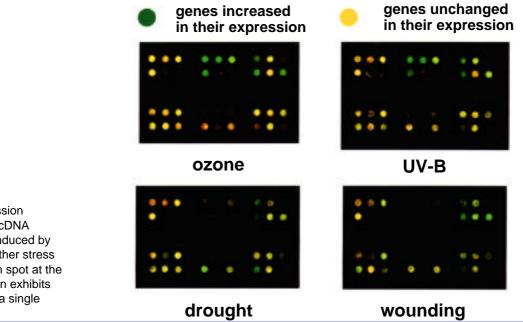
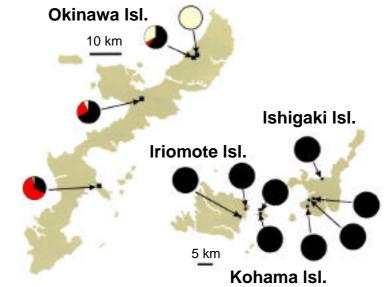


Fig. 1

Gene expression profiles of a cDNA microarray induced by ozone and other stress factors. Each spot at the same location exhibits the result of a single gene.

Environmental Biology Division



management of the NIES-Microbial Culture Collection and the development of related techniques; 3) analyses of microbial activity in carbon and nutrient cycles; 4) development of genetic markers in microalgae; and 5) biodiversity and ecophysiological studies on coccolithophorids.

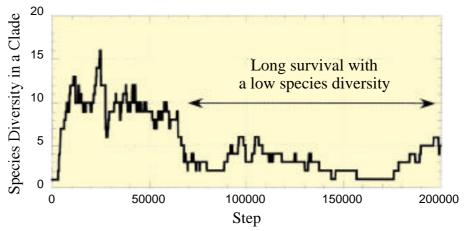
Microalgae often attract our attention when they make visible water blooms and produce harmful substances. However, microalgae are necessary for the integrity of aquatic ecosystems, their relationship with the carbon and nutrient cycles, etc. In addition, microalgae have been recognized as genetic resources that produce useful substances including industrial and food materials. Thus, we must pay attention to the preservation, as well as the control, of these organisms. For this purpose, it is necessary to analyze, and sometimes preserve, the genetic diversity of such microalgae, because genetic diversity is an important factor that influences occurrence and persistence of microalgal populations. We examined genetic variations in the microalga Closterium ehrenbergii using allozyme analyses. Among microalgae, whose species boundaries are not always well defined, this alga is considered an appropriate model organism for this kind of analysis. In C. ehrenbergii, the potential of genetic exchange has been clearly demonstrated between local populations. By analyzing the allozyme patterns of 3 enzymes, we showed that the genetic structure of C. ehrenbergii differed between 2 local populations, one in Okinawa Island and the other in the Sakishima Islands (Fig. 2).

Environmental Plant Science Section In the Environmental Plant Science Section, we conducted research into 1) the effects of desertification and global warming on plants; 2) conservation of alpine and subalpine plant species; 3) the theoretical analysis of the dynamics of species diversity in an evolutionary context; and 4) simulation studies of the effects of climate change on forest dynamics.

Taxonomic groups with low taxonomic diversities are considered to be prone to extinction. However, "living fossils", which have not exhibited any remarkable morphological change throughout their history, have survived for a long time with low taxonomic diversities. We carried out computer simulations of a food web system.

Fig. 2 Genetic structures of *Closterium ehrenbergii* from Okinawa Island and from the Sakishima Islands. We observed 3 patterns for phosphoglucomutase on Okinawa Island, whereas we observed only one pattern on the Sakishima Islands (Iriomote, Ishigaki, and Kohama).

Environmental Biology Division



Each species constituting the system feeds on others in accordance with its feeding preferences. The system evolves via evolution of species. In the system, clades (a clade is defined as a group of species derived from a common ancestor species) consisting of species with low evolutionary rates cannot increase their species diversities because of high predation pressure and intra-clade competition for food, factors both derived from their low evolutionary rates. However, because of the low species diversities, their predators soon become extinct due to lack of food. In addition, because of their low evolutionary rates, such clades sustainably utilize prey clades and, consequently, are provided with sufficient food. Such clades, therefore, survive for a long time with low species diversities (Fig. 3). This study strongly suggests that the low evolutionary rates of living fossils allow their long survival with low taxonomic diversities.

Ecosystem Study Section

Ecosystem research has included 1) studies on the process of restoration of disturbed ecotone ecosystems of lakes; 2) the significance of natural populations of firefly as an indicator of the state of the environment; 3) studies on habitats of benthos in the littoral zones of lakes; 4) fundamental studies on the classification and ecology of lotic macroinvertebrates; and 5) comparative studies on population dynamics of wetland macrophytes.

We investigated seasonal changes in the concentrations of total inorganic carbon (TIC) and dissolved organic carbon (DOC) in about 50 bog pools in the Ozegahara Mire of central Japan to study the limiting factors of growth of 2 floating-leaved plants, *Nuphar pumilum* var. ozeense and *Nymphaea tetragona*. The maximum TIC and DOC in the water were 3 and 20 mg-C L⁻¹, respectively. There was good correlation between the concentration of TIC and DOC in June, July, and October. Bog pools 0.5 m deep had a relative light intensity < 1% and had the highest concentrations of DOC. *Nuphar pumilum* var. *ozeense* with rhizome lengths < 10 cm and *Nymphaea tetragona* with rhizome lengths < 1 cm had only submerged leaves. There were many young plants and small plants without floating leaves in shallow pools with high DOC and in deeper pools (> 1 m) with intermediate concentrations of TIC or DOC. High TIC was a positive growth factor providing a source of carbon for young plants of the 2 species. On the other hand, high DOC was a negative limiting factor on the growth of those plants due to the associated reduced light intensity.

Fig. 3 Example of a "living fossil" clade.

Waste Management Research Division



Waste Issues and Research Objectives

Material cycles and waste management policy for solid waste in Japan began as a matter of public health in the latter part of the 20th century. The main purpose was to treat waste appropriately and safely to prevent infectious diseases resulting from microbes in waste. Since the 1960s, incineration facilities have been established by the specified planning schedule. The oil crisis in the 1970s forced us to consider waste as a potential energy source and prompted power generation by waste incineration. In the 1980s, warnings regarding the waste generated by the structure of our society based on industrial and consumption started to be heard. The Revised Waste Management Law enacted in 1991 was the first official legislation in Japan to give such a warning. This policy included the concepts of "waste avoidance" and "recycling" as measures of waste management; these concepts were added to the former waste management policy that had been based on "stabilization, reduction, and energy recovery". The principles behind the "Environmental Basic Law" drawn up in 1993 were material cycles, sustainable development, and international cooperation. In 2000, the "Basic Law for the Establishment of a Material Cycles Oriented Society" created a hierarchical system; that is, "priority is given to waste avoidance, reuse, recycling, proper treatment, and final disposal, in this order, as the basic principles of measures for waste management". This has become a basic tenet for various regulations and voluntary plans created by industrial circles and citizens' groups.

When the Central Government was reorganized in January 2001, waste management administration was unified under the aegis of the Ministry of the Environment. Along with this reform, the National Institute for Environmental Studies created the Waste Management Research Division on 6 January 2001 to promote waste and recycling studies. The research objectives at this division are to consider and present an overview of the Material Cycles Oriented Society and proper waste management methods. The division covers various aspects of waste issues, ranging from waste prevention to recycling, treatment and disposal of wastes. Our research encompasses basic studies of waste characterization, hazardous substance management and risk assessment, and practical research into technological control methods and system development and assessment. In April 2001, the Waste Management Research Division was renamed the Research Center for Material Cycles and Waste Management, the research conditions, which would be able to deal with environmental policies as well as basic studies, were readied to study how to create a desirable Material Cycles Oriented Society.

Research Sections for Fiscal Year 2000

From January to March 2001, research performed by the former Department of Waste Management Engineering at the Institute of Public Health was taken over by 3 NIES sections: the Waste Management Planning Section, the Waste Treatment and Recycling Section, and the Final Disposal Engineering Section. In addition, 2 research programs were carried out by the Hazardous Waste Assessment Section.

Waste Management Research Division

The Waste Management Planning Section has mainly studied methodological developments for prevention, recycling, treatment and disposal of waste, and has carried out risk management and created a waste management information database. The Waste Treatment and Recycling Section has engaged in developing process technologies in terms of recycling and treatment of waste, and has focused on constructing and operating facilities for these technologies. They have also proceeded to more in-depth research analyzing chemical processes during recycling and treatment, such as the formation and/or destruction and the prevention/removal of micro hazardous chemicals. The Final Disposal Engineering Section has performed research into risk reduction in final disposal sites and research into the arrangement, maintenance, and monitoring of the related facilities. In addition, they have focused on how to use landfill sites and technologies for remedying environmental damage. The Hazardous Waste Assessment Section has developed and evaluated test methods in waste management. It has investigated the status of environmental pollution by using chemical analyses to analyze the behavior of the wastes themselves and to analyze the formation mechanisms and behaviors of hazardous chemicals created during the treatment process. Basic studies concerning the formation of polychlorinated dioxins and dibenzofurans (PCDDs/DFs) in small-scale incineration clearly showed the possibility that inorganic sodium chloride could form PCDDs/DFs. The formation mechanism was also examined.

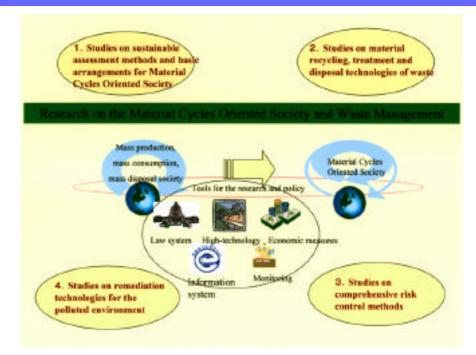
Formation mechanism of PCDDs/DFs in small-scale incineration


PCDDs/DFs are formed during combustion and flue gas treatment in incineration systems. There are few clear analyses on the formation mechanisms of PCDDs/DFs, because most studies have analyzed the entire incineration system as a single entity. This study focused on combustion in small-scale incinerators and considered how inorganic sodium chloride that combusted together with organic matter could form PCDDs/DFs. Specifically, we incinerated newspapers with sodium chloride in a small-scale incinerator and measured PCDDs/DFs which formed during combustion. By examining the mass balance of inorganic ions, we detected a process triggering the formation of PCDDs/DFs via chloride radicals formed from sodium chloride. By analyzing low-chlorinated dioxins we also observed that the formation mechanisms of dibenzodioxins are different from those of dibenzofurans.

Research Center for Material Cycles and Waste Management

Targets and Outline

The current economic and social system –the so-called mass production, mass consumption, mass disposal society– is being steered toward a "Material Cycles Oriented Economy and Society". However, a precise map or compass for where the world is going and where it should arrive is not available yet. Under these circumstances, in April 2001, the Waste Management Research Division at NIES changed its name to the Research Center for Material Cycles and Waste Management and energetically set out to promote the new focus of research. This research center intends to keep an eye on progress towards realizing a Material Cycles Oriented Society by way of developing methods for processing and analyzing a wide range of information, innovative technologies, and monitoring techniques. The tools for research and policy that we will consider include the legal system, advance of high technologies, economic





measures, information systems, and monitoring techniques (Fig. 1).

The 4 main topics we will tackle are as follows: 1) assessment methods of sustainable society and the basic systems arrangement for a Material Cycles Oriented Society, 2) material recycling, treatment, and disposal technologies, 3) comprehensive risk control methods related to material cycles, and 4) remediation technologies for polluted environments. We will focus on research concerning assessment methods of sustainable society and the preparation of basic systems for supporting the conversion to a Material Cycles Oriented Society. Many issues concerning waste –from waste prevention to recycling, treatment, and disposal of wastes– are our targets of research. To achieve these targets, we will carry out research ranging from basic studies of waste characterization, hazardous substance characterization, and risk management, toward practical studies of technological control methods and system development and assessment.

Environmental Information Center

NIES WWW (http://www.nies.go.jp/)



Transient for the first state of	About El-Guide
Annolis for and mail south for some energy and enternative. Four-encoded Management (page and and a second se	The state of the s
Elastia -	What is the D-South
 Vide to de la construcción de la const	 More of environmental initiation term into any server and 171100, wat the paint of provide a provide of the initiation between the later and a cost of the original paint of provide a provide of the initiation of the original server and the initiation of the paint of provide any and the initiation of the original server and the initiation of the paint of provide any and the initiation of the original server and the initiation of the paint of provide any and the original server and the original
Selectional sectors Additional sectors	core upplies. The sectory introduct intervation quest after and inside and environmental intervation in their accurate the development intervation. Accuracy and explanation of their writes, and one constraints the measurement explanation of the environmental environmental termination and environmental or integration.
Che source en la factoria de la factoria del la factoria	and we have to exist a strate partie provide the parties parties by the parties of the parties o
- Determine	
 An effect of the strength on the strength of the	- What is in the D-Garile Dealish Version
 Constituciona Contrati Presentación addecimienta de acessiva de acessiva de acessiva de aces acessiva de acessiva de aces acessiva	The beautive that agree the set over the base the beautive that have the beautive to that the
B faile Datier forier	In remeter stat reports and after als
 model (Registra 1) A State in Administra (Materia): Same is \$2000 Materia (Same in Administra (Same is \$2000) Materia (Same in Administra (Same is \$2000) Materia (Same in Administra (Same is \$2000) 	
DECTMA arms 17 Jacob 200	TITUE INDEX

http://www.nies.go.jp/joho/index-e.html http://www.nies.go.jp/english/cic-c/eig01.html

The Environmental Information Center is responsible for various functions and services related to the collection and provision of environmental information. We operate and maintain databases, a library, and a computer system, enabling the handling of a wide range of environmental information.

Database Section Processing and Provision of Environmental Information Databases

1) Monitoring data files

Many types of numerical environmental data are needed for environmental research as well as for environmental policy development, implementation, and enforcement. The Center has compiled, processed, stored, and provided access to (in computeraccessible form) data files of air quality and water quality monitoring data, which are transmitted by local governments to the Environment Agency under the Air Pollution Control Law and the Water Pollution Control Law. These data files are provided to outside users including other governmental organizations and laboratories. A duplication service for use by the public is also available for some files. In addition, data files are exchanged with other governmental organizations.

2) Natural environment

Development of a General Reference System for the Natural Environment began in FY 1991 with the aim of providing basic reference materials that facilitate both understanding present conditions and forecasting changes in the natural environment. A database system (GREEN) using a UNIX database server is available on NIESNET to enable searches for and display of environmental data from all over Japan. Since FY 1995, we have been developing a system to provide database access by personal computers (PGREEN), based on previously recorded results and data.

3) Environmental information sources

Surveys of environmental information have been in progress since FY 1992 with the goal of providing a directory of information sources in a form widely accessible to the public. The surveys, including information about where and in what mode environmental information is being accumulated (environmental information sources) as well as explanations of laws, treaties and terms concerning the environment, are being provided to the public. We call this database the "EI-Guide".

NIES-WWW

In March 1996, NIES began to provide environmental information on NIES research activities and results (in English and in Japanese) to the world via the Internet (http://www.nies.go.jp/). In April 2001, NIES-WWW was improved to enable the public to access NIES information more easily.

EICnet

In March 1996, the Center established the "Environmental Information & Communication Network" (EICnet) in accordance with the Basic Environment Law, to promote national activities for conservation of the environment. In April 2001, EICnet was modified and made available through an environmental Internet portal site. This system is currently available only in Japanese via the Internet (http://www.eic.or.jp/).

Library and Research Information Section

Compilation of Documentary Information on Environmental Research

Documentary information concerning the environment is essential for competent environmental research and management. We have created database systems containing informative documents about the environment to meet such needs. In addition, we have provided Institute users with access to other Japanese and foreign commercial databases.

Commercial databases available off-line on CD-ROM or diskette in the Institute include NTIS, Ei Energy and Environment, and Current Contents on Diskette. MEDLINE is available on-line from the ERL Internet Service. Access is also provided to several other on-line databases: JOIS, DIALOG, STN-International, G-Search and the British Library inside web.

Library Management and Operations

As of March 2001, the NIES library held 41 905 books, 583 technical and scientific serials, 8501 maps, 113 608 microfiches, and various other reports and reference materials. Library facilities include separate reading rooms for books, for journals, for indexes and abstracts, for reports, and for maps and microfiches, as well as a database access room and a photocopying room.

Editing/Publication

Reports concerning NIES research activities and results, an official newsletter (NIES News, in Japanese), and other reference materials are published by the Center and distributed to many organizations.

Information Management Section

UNEP-Infoterra

UNEP-Infoterra is the global environmental information exchange network of the United Nations Environment Programme. The network operates through a system of government-designated national focal points that at present number 178. The Center has been designated as one of the national focal points of Japan since 1975. Focal points provide a wide range of environmental information products and services, including directories of sources of information, query-response services, and access to Internet services.

In September 2000, a global conference on reform of INFOTERRA was held in Dublin. There the following were agreed: 1) renaming of INFOTERRA to UNEP-Infoterra; 2) full support of each country to the environmental Internet portal development by UNEP; 3) establishment of a national consortium (network) in each country consisting of environment-related organizations, NGOs, etc.; and 4) cooperation between UNEP-Infoterra and the Aarhus Convention. In February 2001, this reform of INFOTERRA was reported at the UNEP Governing Council 21st Session and the global environmental portal site (UNEP.Net) was launched.

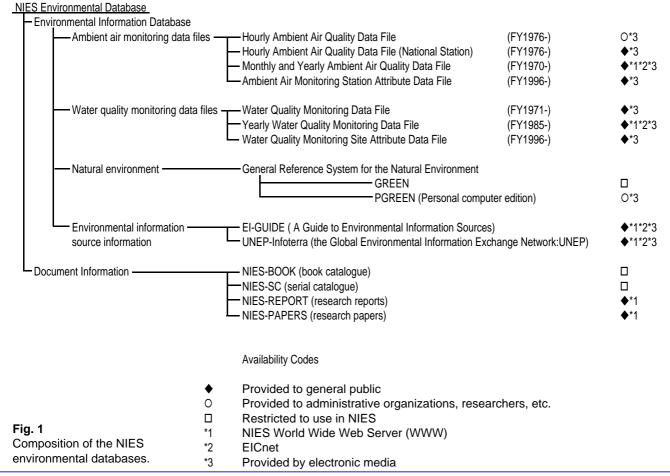
Management and Operation of Computers and Related Systems

A new computer system started operation in March 1997. The system is an integration of a general-purpose computer system and a supercomputer system to meet the

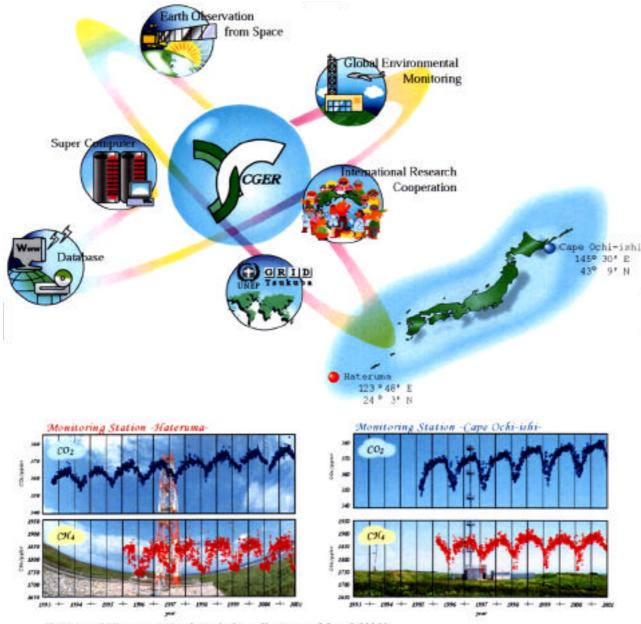
increasing demand for computing resources and a multiplicity of processing uses. This UNIX-based computing environment consists of a comparatively large-scale supercomputer system (NEC SX-4/32 [32 CPU]) and various subsystems such as a scalar-computing server (IBM RS6000/SP2 [16 CPU]), database servers (3 sets of SUN Enterprise 2/1200 [Oracle7, SAS] and 2 sets of NEC Express 5800/160 Pro [Oracle7 Workgroup]), and file servers (a DEC Alpha Server 8400 5/440 [4 CPU], 2 sets of Alpha Server 4100 5/400, a SONY File Bank system, and a Peta Site system).

Our SX-4/32 vector-computing system, including a front-end system (SX-4/4C [4 CPU]), employs the SUPER-UX (UNIX-based) operating system. The system is equipped with a FORTRAN compiler (with high-level debugging, high-efficiency optimization) and executes large-scale programs to handle global environmental problems. It is also equipped with an image processor and a 3-dimensional graphics processor (SGI Onyx MIPS R10000/R4400 [2 CPU]).

A LAN, called the NIES Network (NIESNET), was established at the Institute in 1992. File transport in various computer systems, as well as the IP Switch and IP Switch Gateway, were upgraded in March 1997; the network configuration was restructured and large-scale file transport performance was improved at that time. All Institute researchers can access the computer system from their own desk through the LAN. Foreign as well as Japanese registered users outside the Institute have remote access to the supercomputer system through NIESNET's connection to the Internet via the Inter-Ministry Network (IMnet).



Center for Global Environmental Research



Figs. CO2 and CH4 concentration change in time at Hateruma and Cape Ochi-ishi

Center for Global Environmental Research (CGER) was established in October 1990 to contribute broadly to the scientific understanding of global change and to the elucidation of and solutions for our pressing environmental problems. CGER has 3 major activities: integration of global environmental research, management of a global environmental database, and global environmental monitoring.

Integration of global environmental research

Our objectives in integrating research are as follows: 1) to ensure communication and networking among researchers and decision-makers; 2) to cooperate with the Research and Information Office of the Global Environment Department of the Environment Agency of Japan in coordinating scientific and socio-economic research on global change; 3) to cooperate in international efforts to establish a research network for global change; 4) to promote model research using our supercomputer facilities, which are open to researchers at institutes and universities around the world; and 5) to conduct integrated research into policy options for coping with global environmental problems.

Enhancement of communication

CGER hosted several seminars, symposia, and conferences on research into global environmental change in FY 2000. As are listed in Table 1, CGER also supported groups seeking to organize workshops or symposia on specific research programs. These included: "IDGEC Carbon Management Flagship Research Activity Planning Workshop" (May 2000); "Recent Researches on Environmental Biology and Biodiversity of Terrestrial Cryptogamic Plants–Ecological and Taxonomical Points of View" (August 2000); "International Workshop for Advanced Flux Network and Flux Evaluation" (September 2000); "Joint Forum: Taxonomy Initiatives for Biodiversity Conservation in an IT Era" (January 2001); and "Workshop on GHG Emissions from Rice Fields in Asia" (February 2001).

Cooperation to promote and coordinate global change research

With the cooperation of the Research and Information Office, Environment Agency of Japan, CGER actively serves as secretariat for the Scientist Network on Indonesian Forest Fire (SNIFF). In FY 2000, CGER collected information on biodiversity as the regional center of Species 2000 Asia Oceania, and managed BIOS (Bacteriology

Table 1 Recent "	Global Environment	Tsukuba"	conferences
------------------	--------------------	----------	-------------

Торіс	Date	Place	Participants
Biodiversity and its Information	July 1999	Tsukuba	133 (69)
Indonesian Forest Fire	Mar. 2000	Tokyo	68 (15)
Integration and Regional Researches to Combat Desertification	Dec. 2000	Tsukuba	103 (29)
Marine Pollution by Persistent Organic Pollutants (POPs)	Feb. 2001	Tsukuba	56 (14)

*Figures in parentheses show number of participants from overseas.

Insight Orienting System), a database on bacteria and archaea. CGER has been participating in the work of the Intergovernmental Panel on Climate Change (IPCC), which approved its Third Assessment Report in March 2001. CGER also contributed to several international activities, such as the Interim Steering Committee for Global Biodiversity Information (GBIF); the Thematic Programme Network 1 (TPN1), which is a regional program of the Convention to Combat Desertification (CCD); the Acid Deposition Monitoring Network in East Asia (EANET); and the Working Group on Global Environmental Monitoring.

Coordinating supercomputer-aided research programs

CGER upgraded its supercomputer system to an NEC SX-4/32 in March 1997, and added ultra-high speed functions and large magnetic disks in March 1999, which have greatly improved the system's performance and facilitated research on global change. CGER published its annual "Supercomputer Activity Report" and "Supercomputer Monograph Report" and convened the "8th Supercomputer Research Workshop" to disseminate the latest knowledge obtained by users of the supercomputer. In FY 2000, CGER provided authorization for supercomputer system usage to 22 research programs. Among them, the main research themes were Predictions of Global Climate by NIES and MRI; their results are reported in the IPCC Assessment Report 2001.

Integrated research on policy options

Integrated Research, a special research category in the Environment Agency's Global Environment Research Program, is directed towards actual decision-making processes, through the development of conceptual models and the generation of data used widely in interdisciplinary research. Two research projects in this category were implemented in 2000: "Studies on Integrated Environmental-Economic Analysis toward a Sustainable Global Society" and "Studies on Methodology for Establishing a Greenhouse Gas Inventory System".

Management of the global environmental database

CGER is establishing a global environmental database system as well as producing and distributing UNEP/GRID environmental datasets to support environmental research and administrative decision-making.

During FY 2000, we focused on constructing a database of greenhouse gas sinks. We have been collecting satellite data and modeling sink activities since 1999. We organized the initial planning meeting for the Carbon Management Research Activity, (CMRA) together with the International Human Dimensions Programme on Global Environmental Change (IHDP). CMRA is one of the 3 major Projects of Institutional Dimensions of Global Environmental Change (IDGEC).

Regarding the original database, we continued work on our database of mitigation measures for climate change (the original database of individual fields) and updated the IPCC scenario database of greenhouse gas emissions for predicting the future environment in the Asian region. We used remote sensing to measure the amount of greenhouse gases removed by sinks such as forests and forest soils. We published a report on the international trends in projects concerning greenhouse gas sinks that were discussed at COP6.

We also updated the inventory of the sources of SO_2 and NO_x discharged in Korea, China and India, which was created as a basic database for elucidating long-range trans-boundary air pollution in East Asia. To grasp land use change in East Asia from the past to the present, we continued making mosaic land use maps for 500 km square North Korea (circa 1980). We also continued to collecting terrestrial ecosystem data from sites in Malaysia and Sri Lanka to grasp the present conditions and changes in tropical forests.

GRID

The Global Resource Information Database (GRID) was established in 1985 within UNEP to provide timely and usable environmental data to the world community of researchers and policy makers. GRID-Tsukuba was founded at CGER in May 1991, as the 8th GRID Center. During FY 2000, 104 datasets were distributed to users in and outside of Japan in response to 18 requests. We updated 0.5° grid data on world solar radiation in a database for studies on greenhouse gas sinks. We reported GRID-Tsukuba's activity at the First collaborative Assessment Network Meeting, held in Thailand on 25 and 26 October.

Global Environmental Monitoring

CGER has observed and recorded data on various global phenomena via long-term monitoring programs. These data are available through published data reports or dataset files provided by the international networks in which CGER participates. The following 12 projects are presently coordinated by CGER.

Ozone monitoring with ozone lidar (laser radar) and millimeter-wave ozone radiometer

CGER measures the vertical profile of ozone in the lower stratosphere over Tsukuba with an ozone lidar that was installed in August 1988. Monitoring of the ozone layer commenced in October 1990. In FY 1996, the ozone lidar system was modified to extend the ozone measurements to range from 10 to 45 km. Millimeter-wave measurements ranging from 35 to 75 km started in October 1995. Since then, we have determined vertical ozone profiles through the whole stratosphere. We analyze the millimeter-wave measurements to clarify temporal variations in ozone levels.

Monitoring network for ultraviolet-B radiation

In 1999, CGER started a nationwide ultraviolet monitoring network at 20 sites in collaboration with several universities and institutions to identify the trends in ultraviolet-B radiation (UV-B) at the ground surface resulting from stratospheric ozone layer depletion, and to evaluate the effect of UV-B on human health.

Stratospheric monitoring in northern Japan

To monitor the stratospheric ozone layer over the northern part of Japan, the Rikubetsu Station for the Detection of Stratospheric Change was established in Hokkaido in October 1997. NIES has cooperated with the Solar-Terrestrial Environment Laboratory

of Nagoya University in monitoring ozone and related species. In March 1999, we installed a millimeter-wave radiometer, which measures ozone levels hourly at heights of 20 to 60 km; in May 1999, we installed a Brewer Spectrophotometer, which measures UV-B and total column ozone.

Ground-based monitoring of greenhouse gases (Hateruma Island and Cape Ochiishi)

We continuously monitor the concentrations of greenhouse gases (GHGs) at these 2 stations to understand trends in the background air quality in Japan. Atmospheric data from the monitoring station on Hateruma, the southernmost inhabited island in Japan, is expected to be representative of the air quality in southern Japan. Monitoring there started in October 1993. We have collected similar data for northern Japan at the station in Cape Ochi-ishi, Hokkaido, since September 1995; in 1999, this station joined the Acid Rain Monitoring Network in East Asia as a rural site.

Monitoring of greenhouse gases over Siberia by aircraft

The boreal forest CO_2 sink and CH_4 emissions are among the factors that govern variations in the carbon cycle in the northern hemisphere. Vertical concentration profiles of GHGs from 500 to 7000 m in several areas of Siberia are obtained monthly by sampling from aircraft, followed by laboratory analysis in NIES. We have been carrying out monitoring over Surgut (lat 60°N) in central western Siberia since 1993, over Yakutsk (lat 60°N) in eastern Siberia since 1996, and over Novosibirsk (lat 55°N) in southwestern Siberia since 1997. The seasonal amplitude of CO_2 variations over Siberia appears to be larger than that measured over the sea at the same latitude.

Monitoring of greenhouse gases along a north-south transect in the western Pacific by ships-of-opportunity

Routine sampling of background air along a north-south transect became possible by using a cargo ship sailing regularly between Japan and Australia 8 times a year. Additional sampling at higher latitudes started in 1995 by utilizing a cargo ship sailing regularly between Canada and Japan. Samples are collected and sent to CGER after every voyage for high-precision determination of GHGs such as CO₂, CH₄, and N₂O. The data are useful for studies on global cycles of GHGs.

Monitoring of atmosphere-ocean carbon dioxide exchange by a ship-ofopportunity

Influx of CO_2 from the atmosphere to the ocean constitutes one of the most important sinks in global carbon cycling. To estimate the net rate of atmosphere-ocean CO_2 exchange we installed instruments on a cargo ship sailing between Canada and Japan to automatically measure the partial pressure of CO_2 in the air and surface of the ocean. In the northern sub-arctic Pacific, there is clear influx of CO_2 into the ocean in summer and outflow of CO_2 from the ocean to the atmosphere in winter. In the midlatitude Pacific, the ocean behaves as a CO_2 sink throughout the year.

Monitoring the flux of greenhouse gases in a northern forest

In 2000, CGER, in cooperation with the Hokkaido Regional Forestry Office, started

measuring CO_2 flux in woodland ecosystems as a global environmental monitoring activity. The site is in a larch (Larix) forest located in the Tomakomai National Forest, Hokkaido. The project aims to measure fluxes of CO_2 and energy according to internationally standardized techniques, provide continuous measurements of various functions of the ecosystem, and play a role in the AsiaFlux Network as a core site for development and examination of observation systems in Japan and Asia.

High temporal-spatial resolution biogeochemical monitoring of the western Pacific by ships-of-opportunity

The cycles of chemical elements such as C, N, P, and Si have changed from those in pre-industrial and pre-agricultural times. These changes are thought to have an impact on the ocean through marginal seas. CGER has been measuring temperature, salinity, pH, fluorescence, dissolved nutrients, chlorophyll-*a*, and pheopigments in the continuous water intake of vessels sailing between Osaka and Beppu.

Mapping the vegetation index with NOAA satellite data

To monitor changes in vegetation and land cover in East Asia, Normalized Difference Vegetation Index (NDVI) mosaic images are composed from Advanced Very High Resolution Radiometer (AVHRR) data from NOAA satellites. In FY 2000, monthly NDVI mosaic images from January to December 1999 were produced from AVHRR data received by the 2 receiving stations at Tsukuba in Ibaraki Prefecture and Kuroshima in Okinawa Prefecture. We estimated Net Primary Production (NPP) values of vegetation by integrating monthly NDVI values over a year.

ILAS-II data-handling facility

ILAS-II is a satellite sensor that will be launched in 2002. The ILAS-II data-handling facility (DHF) houses a computer system to process ILAS-II data to retrieve atmospheric gas profiles in the polar stratospheric ozone layer. The ILAS-II DHF has also re-processed a set of data measured by ILAS, which operated for about 8 months from November 1996 to June 1997. The resulting data products have been used for atmospheric scientific research and provided to general users via the Internet. In FY 2000, we carried out system performance tests and updates of the ILAS-II DHF. Also in FY 2000, we installed a new computer system in a room at the ILAS-II DHF to research data retrieval algorithms for SOFIS, the successor of ILAS-II. Management of the ILAS-II DHF is the responsibility of CGER in cooperation with the Satellite Remote Sensing Research Team.

GEMS/Water Program

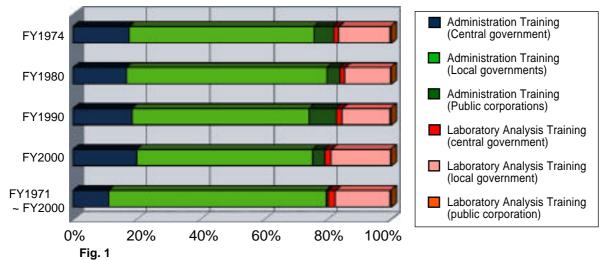
GEMS/Water is the Global Environmental Monitoring System for rivers and lakes, organized under UNEP and WHO. A network of 23 stations in Japan has been established for GEMS/Water Phase II activities. Lakes Mashu and Kasumigaura have been registered as network sites. CGER is responsible for coordinating GEMS/Water data transmissions, etc., as the Japanese National Center (focal point). CGER also participates in an Analytical Quality Control (AQC) Program.

Environmental Training Institute



Since its foundation in 1973, the National Environmental Training Institute (NETI) has provided governmental staff with training courses on administrative skills and analytical techniques in the environmental field. A total of 30,989 individuals from governmental and other organizations had completed their training at NETI by the end of March 2001 (Table 1). Among them, 74% were from local governments, 20% from the central government, and the remainder from public corporations (Fig. 1). NETI also accepts trainees from overseas.

In FY 2000, we provided 19 courses on administration, 13 on laboratory analysis, and 7 on international cooperation (Table 2). There were several new courses. One of them was the Global Warming Control course that shows the "best practices" carried out inside and outside Japan that are contributing to the mitigation of global warming. The course also introduces a procedure for drafting an action plan that, as stipulated by law, local governments and the central government must now draw up. Because the hazards of dioxins and endocrine disrupters have become widely recognized throughout the country, this year we added several courses for analyzing dioxins to ensure that local governments are properly equipped with technical officials. Also,



Percentages of the participants from the central, local governments and public corporations in administration training courses and laboratory analysis training courses.

Table I				
FY	Central government	Local government	Public Corporations	Total
1975	143	745	9	897
80	208	692	39	939
85	186	672	66	924
90	230	804	103	1,137
95	242	926	101	1,269
96	234	860	114	1,208
97	250	925	103	1,278
98	252	974	48	1,274
99	261	911	46	1,218
2000	255	1,068	57	1,380
Total (1971-2000)	6,044	22,992	1,953	30,989

Environmental Training Institute

Table 2 (FY 2000)

Administration Training Course

Course name	Length (days)	Number of Participants
Environmental policy	4	56
Regional environmental management and the Basic Environment Plan	5	83
Environmental education	5	76
Environmental impact assessment	8	104
Nature conservation	5	66
Wildlife conservation	5	42
Air pollution control	5	105
Noise and vibration control	5	74
Water pollution control	5	103
Environmental conservation of ground, soil and ground water	5	54
Environmental information management	5	19
Hazardous chemical substance control	5	60
Environmental administration for supervisor	3	39
Staff of Ministry of the Environment (sub-section chiefs)	5	8
New recruits of Ministry of the Environment (class I)	7	19
New recruits of Ministry of the Environment (class II & III)	5	20
Newly assigned staff of regional environmental information office	4	10
Nature conservation for National Park Ranger	5	38
Environmental policy research and formulation	62	1
Sub Total	_	977

Laboratory Analysis Training Course

Course Name	Length (days)	Number of Participants
Instrumental analysis	10	41
Air quality analysis	12	22
Water quality analysis	12	38
Offensive odor analysis	5	11
Special instrumental analysis I (twice)	5	20
Special instrumental analysis II (twice)	5	19
Special Topics		
Periphytic algae	5	6
Plankton	5	12
Macrobenthic invertebrate	5	13
Environmental monitoring for dioxins (basic course) (3 times)	22	30
Environmental monitoring for dioxins (advanced course)		
Air and exhaust gas course	18	6
Water quality and ground soil course	18	4
Special analysis	20	1
Sub Total	_	223

International Cooperation Training Course

Course Name	Length (days)	Number of Participants	
Global environmental conservation	5	40	
Global warming control	7	70	
Trainers for overseas trainees	5	4	
Expert development for international environmental cooperation (step 1)) 5	44	
Expert development for international environmental cooperation (step 2)		14	
Expert development for international environmental cooperation (step 3)			
Environmental administration and planning	20	5	
Environmental analysis and monitoring	20	3	
Sub Total	—	180	

Course Name	Length (days)	Number of Participants
Environmental Monitoring (Water Quality)	32	12

following the legislation of the pollutant release and transfer register (PRTR), we introduced the Chemical Substance Control course; this course explains the hazardous characteristics and risks of chemical substances, how to respond to anxieties of citizens from the side of law enforcement, and particularly, the role of local governments. Another course worth noting here was the Environmental Administration for Supervisors course, designed for high-ranking officials in positions of environmental administration in central and local governments to learn the priorities and trends in environmental administration in the new century, through lectures and exchange of opinion among participants.

In FY 2001, NETI is introducing 4 new courses on wastes and recycling. Lately, various waste-related problems, such as disputes over locations of landfill, illegal waste dumping, pollution of the environment by dioxins, etc., have been mounting throughout the country. In response to these problems, the Basic Law for Establishing a Recycling-Based Society and other related laws have been enacted. However, there are far from sufficient administrative personnel to enforce these laws, and quite high expectations that local governments should appropriately manage waste disposal and recycling. For this reason, NETI is committed to providing training courses that aim to develop personnel able to draw up policy plans in their respective prefectures, cities, etc. As for techniques to detect and monitor dioxins, NETI is adding yet another analysis course for dioxins and is now building a second facility for conducting training in dioxin analysis.

NETI is going to be transferred from NIES to the General Environmental Policy Bureau of the Ministry of the Environment in April 2001, as a part of structural reform of the former Environment Agency. As before, NETI continues to be committed to offering training courses that meet the new demands for environmental training courses, as new legislation is enacted or changed and the focus of environmental administration shifts.

<Global Environment Research Projects>

	Ocean biological	processes related	to uptake of	CO ₂ in the North	1 pacific , Muka	i, H., 1999-2000
--	------------------	-------------------	--------------	------------------------------	-------------------------	------------------

Factors influencing the future ozone layer, Imamura, T., 1999-2001

- Development of matrix for air pollutants emission and deposition and international cooperative field survey in East Asia, Hatakeyama, S., 1999-2001
- Environmental load through Chang Jiang River catchment and its effect on marine ecosystem in East China Sea, Watanabe, M., 1999-2001
- Optimizating the sustainable management of tropical forests, Okuda, T., 1999-2001

Satellite remote sensing, Sasano, Y., 1989-2002

- Special collaborative studies for the assessment of integrated sustainable development policies to mitigate climate change based on AIM (Asia-Pacific Integrated Model), Kainuma, M., 2000-2002
- Studies on the development of monitoring and evaluation technology for the global-scale marine pollution with hazardous chemicals, Kunugi, M., 2000-2002

<Special Research Projects>

Chemical behavior of hazardous substances from waste landfill, Yasuhara, A., 1998-2000

Development of comprehensive toxicity testings for the assessment of total risk from environmental chemicals, Kunimoto, M., 1998-2000

VOCs distribution and its effects on urban air quality, Wakamatsu, S., 1998-2000

Experimental study on damaging-mechanism on cardiovascular system of suspended five particulate matters (PM2.5), Takano, H., 1999-2001

Exposure and health effects assessment of dioxins, Yonemoto, J., 2000-2002

- Quantitative analysis on prospect to sustainable recycle based society focussing on wastes management, Masui, T., 2000-2001
- Development of new measurement method of Dioxins, Ito, H., 2000-2002

<International Joint Research Projects>

- Development and application of environmental analysis and evaluation methods for atmospheric aerosols in China, Nishikawa, M., 1996-2000
- International collaborative research on environmental management of watershed, Watanabe, Masataka; 1996-2000
- International cooperative research on health effects of urban air pollution and its preventive measures in China, Tamura, K., 2000-2004

<Others>

Comprehensive studies on the endocrine disrupting compounds (EDC) in the environment, Morita, M., 1999-2003

International Workshop for Advanced Flux Network and Flux Evaluation

September 27-29, 2000 Hokkaido University, Sapporo, Japan Sapporo, Japan Hokkaido University, Sapporo, Japan Hokkaido University, Sapporo, Japan Sapporo, Japan Hokkaido University, Hokkaido Universi

The 8th Japan-U.S. Workshop on Global Change

—Health and the Environment

November 13-15, 2000 Natcher Center National Institute of Health Bethesda, Maryland This workshop was the eighth in a series of Japan-U.S. Workshops on Global Change Research held under the framework of the Japan-U. S. Agreement on Cooperation in Research and Development in Science and Technology. The workshop focused on the topic of Health and the Environment: Climate Change and Health Effects of Exposure to Higher Temparatures, Air Pollutant Concentrations and Ultraviolet Radiation. 65 individuals participated in the workshop, including sicentists, science managers from governments, hospitals, and national institute of Japan and United States. Many major recommendations for collaboration in areas in which Japanese and American scientists can work together to address many of the difficult questions affecting the global climate have been identified.

16th Global Environment Tsukuba 2000

International Symposium: Integration and Regional Researches to Combat Desertification ---Present State and Future Prospect----

December 7-8, 2000 NIES, Tsukuba, Japan Affecting more than one forth of the total land areas of the world, desertification is one of the most serious global environmental problems in the world and is closely related to both the natural environmental and the socioeconomic conditions in each affected area. To combat desertification, we need to develop appropriate strategies urgently. In this workshop, we compared and examined the present state of desertification research and countermeasures around the world in order to clarify the regional and global characteristics of the desertification problem and also to discuss the direction of desertification research. Researchers from Japan, China, Mongolia, Sub-Saharan Africa, Western Australia and other regions reported their own knowledge and information on desertification. More than one hundred researchers participated in this symposium, and 28 oral presentations and 20 poster presentations were made in two days.

17th Global Environment Tsukuba '01

-International Workshop on Marine Pollution by Persistent Organic Pollutants (POPs)

February 26-27, 2001 NIES, Tsukuba, Japan Tsukuba,

Japan/US International Workshop on Endocrine Disrupting Chemicals and Their Toxicological Evaluation

February 28-March 3, 2001
NIES,
Tsukuba, JapanUnder the Japan-US Environmental Protection Agreement as well as Japan-US Science and Technology
Cooperation Agreement, NIES held this workshop suppoted by JISTEC/STA. The worshop aimed to
exchange latest scientific research contents in both countries regarding EDC effects especially focused
on the aspect of reproductivity. 124 reseachers and administrators including 20 scientists in US participated
in this workshop, and 6 research statements which direct future cooperation between Japan and US was
adopted.

COUNTRY

No.Title

Collaborating Institution NIES Partner

AUSTRALIA

- 1. Biogeochemical studies on the trace elements in marine environments
 - Western Australian Marine Research Lab. Environmental Chemistry Div.
- Development of new methodologies to assess physiological effects of environmental pollutants Dept. Biochemistry, Univ. Tasmania
 - Environmental Health Sciences Div.
- 3. Cooperative research on global environmental monitoring CSIRO
 - Atmospheric Environment Div.
- 4. A comprehensive database of microbial diversity: cyanobacteria
 - University of NSW
 - Environmental Biology Div.
- Trace characterization of organic/inorganic carbon in marine environment WA. Marine Res. Labs
 - Regional Environment Div.

CANADA

- 1. Arctic atmosphere under polar sunrise Atmospheric Environment Service Environmental Chemistry Div.
- Elucidation of the cycling and transformation of chemical substances in the North Pacific Ocean Dept. Chemistry, Univ. British Columbia Environmental Chemistry Div.
- 3. Monitoring of the atmosphere-ocean carbon dioxide exchange rate
 - Center for Ocean Climate Chemistry, Institute of Ocean Sciences
 - Global Environment Div.
- Development of new methodologies to assess physiological effects by environmental pollutants University of Western Ontario
 - Environmental Health Sciences Div.
- Development of assessment and testing method for endocrine disrupting chemicals
 Division of Environmental Risk Assessment, National Institute of Environmental Research Regional Environment Div.

CHINA

- 1. Advanced wastewater treatment processes for China Research Institute for Environmental Engineering/Dept. Environmental Engineering, Tsinghua Univ.
 - Regional Environment Div.
- Advanced sewage treatment processes by soil system applicable to China Institute of Applied Ecology, Chinese Academy of
 - Sciences
 - Regional Environment Div.
- 3. Development of wastewater and water resources treatment processes applicable to China

Chinese Research Academy of Environmental Sciences Regional Environment Div.

- Preparation and evaluation of environmental certified reference materials China-Japan Friendship Environmental Protection Center Environmental Chemistry Div.
- Development of monitoring method and surveillance of dry deposition

China-Japan Friendship Environmental Protection Center Atmospheric Environment Div.

6. Effects of environmental load on marine ecosystem in the East China sea and the impacts of runoff on marine ecosystem

Department of International Cooperation State Oceanic Administration

Water and Soil Environment Div.

- A study on the health effects of heavy metals in China Environmental Medical Research Institute, Beijing Medical University Environmental Health Sciences Div.
- Research on the development of water pollution control techniques for the Taihu Lake in China by bio/ ecoengineering Chinese Research Academy of Environment Sciences Water and Soil Environment Div.
- Dioxins analysis and survey of dioxins sources in China China-Japan friendship Center for Environmental Protection Regional Environment Div.

 Development of suitable technologies to control the greenhouse gas emission during the treatment of domestic waste water Tongji University

Regional Environment Div.

 Development of eco-engineering technologies for the control of eutrophication in the drainage area Honfeg Lake and Baihua Lake in China Guizhou Guizhou Provincial Environmental Protection Bureau Regional Environment Div.

FINLAND

 Accumulation of heavy metals by bryophytes in acidic environments Dept. Botany, Helsinki Univ. Global Environment Div.

FRANCE

- 1. Ozone layer observation from satellite
 - Lab. Physique Moleculaire et Applications, CNRS/Univ. Pierre et Marie Curie
 - Global Environment Div.
- Assessment of lung injury by air pollutants Unite de Biologie Moleculaire, Hospital Armand Trousseau Regional Environment Div.
- 3. Chemotaxonomy and molecular phylogeny of cyanobacteria Institute Pastuer

Environmental Biology Div.

 A molecular biological study for mechanisms of environmental adaptation plants University of Picardie Environmental Biology Div.

- Studies on intermediary species in atmosphere and flames Lab. of University Pierre et Marie Curie Environmental Chemistry Div.
- 6. Biodiversity of microalgae obtained from the Atlantic and the Pacific Ocean
 - University of Caen
 - Environmental Biology Div.
- 7. Hormonal regulation of the toxicity of environmental pollutants
 - INSELM U469
 - Regional Environment Div.
- Study on measurement of atmospheric trace species using FTIR and other methods in Siberia Institute of Solar-Terrestrial Physics, RAS Atmospheric Environment Div.

GERMANY

- 1. Monitoring of stratospheric ozone by laser radar Hohenpeissenberg Meteological Observatory Global Environment Div.
- Observational studies of the arctic ozone layer using satellite, airborne and other sensors Div. Climate and Atmospheric Research, BMFT
- Global Environment Div.3. Comparative study on total material flow balance between Japan and Germany
 - Wuppertal Institute for Climate, Environment and Energy Regional Environment Div.
- 4. Evaluation method of environmental burden Federal Environmental Agency Social Environmental Systems Div.
- 5. Research on the changing composition of the atmosphere Univ. Bayreuth

Atmospheric Environment Div.

 Studies on eutrophication and related problems in closed water bodies Nuclear Research Center, Karlsruhe

Water and Soil Environment Div.

7. Satellite measurement of atmospheric gases (ADEOS project)

Alfred Wegener Institute Global Environment Div.

ISRAEL

 Novel applications of supersonic free jet for environmental measurement Sch. Chemistry, Tel Aviv Univ. Environmental Chemistry Div.

KOREA

- Aircraft and ground-based observations of acidic and/or oxidative pollution in East Asia Environment Research Center, Korean Institute of Science and Technology Global Environment Div.
- A joint-study on health effects of high-tech-related materials Gyeong-Sang Natl. University Regional Environment Div.
- Cross-cultural comparison of landscape evaluation between Japanese and Korean

KyungPook University

- Social and Environmental Systems Div.
- Organotin pollution and "imposex" in sea snails in Korea Yosu National University Regional Environment Div.
- Study on the monitoring of harmful algal bloom and effects of nitrogen and phosphorus National Institute of Environmental Research Regional Environment Div.
- 6. Study on the monitoring of long range transported air pollutants and acid deposition in the northeast Asia region Department of Air Pollution, National Institute of Environmental Research Atmospheric Environment Div.
- 7. Study on the marine pollution using ship-of-opportunity Korea Ocean Research and Development Institute Global Environment Div.

8. Study on the long range transport of POPs by using ship-of opportunity

Korea Ocean Research and Development Institute Global Environment Div.

NORWAY

 Studies on analyses of observed data of the stratospheric ozone layer Norwegian Institute for Air Research

Global Environment Div.

 Global environmental database GRID-Arendal Center for Global Environmental Research

POLAND

1. Molecular mechanisms of plant adaptation to atmospheric stresses

Plant Breeding and Acclimatization Institute Regional Environment Div.

2. Establishment of methodology of health risk assessment on air pollutants

Institute of Occupational and Environmental Health Environmental Health Science Div.

RUSSIA

1. Research programs under the Baikal International Center for Ecological Research Limnological Institute, Russian Academy of Sciences

Environmental Chemistry Div.

- 2. Airborne measurement of greenhouse gases over Siberia Central Aerological Observatory
 - Center for Global Environmental Research
- 3. Modeling of methane emission rates from natural wetlands Institute of Microbiology
 - Center for Global Environmental Research
- 4. Measurement of methane emission rates from permafrost areas

Permafrost Institute

- Center for Global Environmental Research
- Environmental change and its effects on the global warming in Siberian permafrost region Yakut Institute of Biology, Permafrost Institute, Pacific

Yakut Institute of Biology, Permafrost Institute, Pacific Oceanological Institute Center for Environmental Research Research Programs under the Baikal International Center for Ecological Research (BICER) Limnological Institute, RAS

Environmental Chemistry Div.

7. Vertical profile measurement of greenhouse gases over Siberia

Institute of Atmospheric Optics Center for Global Environmental Research

 Collaborative research on management of wetland ecosystems
 Institute of Biology & Soil Sciences Environmental Biology Div.

SPAIN

1. Development of new methodologies to assess physiological effects by environmental pollutants

Dept. Cellular Biology, Autonomous Univ. Barcelona Environmental Health Sciences Div.

SWEDEN

1. Development of risk assessment methodologies using in vitro toxicity testing

Dept. Toxicology, Uppsala Univ. Environmental Health Sciences Div.

2. Health risk assessment of heavy metal exposure: Effects of increase in human activity

Kalolinska Institute Environmental Health Sciences Div.

U. K.

- Solubilization of toxic heavy metals from man-made objectives by acid rain Dept. Earth Science, Univ. Sheffield Regional Environment Div.
 In vivo NMR spectroscopy method and its application to the
 - field of environmental health Dept. Biochemistry, Univ. Cambridge

Environmental Health Sciences Div.

- 3. Effects of environmental pollution on the metabolism of trace elements in man
 - Rowett Research Institute
- Environmental Health Sciences Div. 4. Algae and Protozoa
 - CCAP, Institute of Freshwater Ecology Environmental Biology Div.
- 5. Impacts of atmospheric change on crops and native species University of Newcastle
 - Center for Global Environmental Research
- Cooperation on the development and application of Coupled Chromatography-Accelerator Mass Spectrometry Techniques University of Oxford
 - Environmental Chemistry Div.
- 7. Studies on intermediary species in atmosphere and frames Department of Chemistry, University of Wales Swansea Environmental Chemistry Div.
- Structural and biological characterization of novel toxic products in filamentous cyanobacteria (*Oscillatoria* and *Nostoc*) from Japanese and British waterbodies Department of Biological Sciences, University of Dundee Environmental Chemistry Div.

 Studies on molecular biology and ecology of methanotrophs University of Warwick, Department of Biological Sciences

Water and Soil Environment Division

- Analysis of observation of stratospheric ozone layer using three dimensional models Department of Chemistry, University of Cambridge Atmospheric Environment Div.
- Studies on the bark pockets as pollution time capsules for monitoring of the environment University of Sheffield Global Environment Div.
- 12. Biodiversity and phylogeny of *coccolithophorids* Paleontology Department, The Natural History Museum Environmental Biology Div.
- 13. Mechanisms of phagocytic activities in alveolar macrophages Sir William Dunn School of Pathology University of Oxford
 - Regional Environment Div.

U. S. A.

- Ecological and physiological aspects of methanotrophs Dept. Microbiology, Biochemistry and Molecular Biology, Univ. Maine Water and Soil Environment Div.
- 2. Development of bioremediation technologies for cleanup of contaminated soil

Center for Environmental Biotechnology, Univ. Tennessee

Water and Soil Environment Div.

- Precise measurement of the greenhouse gases in the global baseline atmosphere Climate Monitoring and Diagnostics Lab, NOAA Center for Global Environmental Research
- 4. Health impacts of climate change and environmental degradation on human morbidity in regional societies National Institute of Environmental Health Sciences Regional Environment Div.
- 5. Effects of logging on lakes ecosystems University of Alaska Fairbanks Regional Environment Div.
- 6. Human impacts on biodiversity and nutrient cycling in mire wetland
 - Smithsonian Institute
 - Environmental Biology Div.
- 7. Establishment of phytotron research network Duke University Environmental Biology Div.
- 8. Studies on standardization of measurement and health effect of particulates
 - USEPA, National Center of Environmental Assessment Environmental Health Sciences Div.
- Studies on the feasibility of the FTIR network for vertical profiling atmospheric trace species University of Denver
 - Atmospheric Environment Div.
- Conservation and reproductive biology of wildlife Department of Animal and Plant Science, Sheffield University Global Environment Div.

- CANADA Agreement between National Institute for Environmental Studies and Institute of Ocean Sciencies (1995).
 - CHINA Agreement for Collaborative Research to develop a Chinese Greenhouse Gas Emission Model. Energy Research Institute of China (1994).

Agreement on cooperative research projects between the National Institute for Environmental Studies, Environment Agency of Japan and the Institute of Hydrobiology, Chinese Academy of Sciences (1995).

Memorandum of understanding between Institute of Hydrobiology, Chinese Academy of Sciences, Peoples's Republic of China (IHBCAS) and National Institute for Environmental Studies, Japan (NIES) for collaborative research on microalgal toxicology, systematics and culture collection operations (1995).

Memorandum of Understanding between Institute of Remote Sensing Applications, Chinese Academy of Science, People's Republic of China (IRSACAS) and National Institute for Environmental Studies, Japan (NIES) for Collaborative Research on Development of Remote Sensing and GIS Systems for Modeling Erosion in the Changjian River Catchment (1996).

Memorandum of Understanding between Changjiang Water Resources Commission, Ministry of Water Resources, People's Republic of China and National Institute for Environmental Studies, Japan for Collaborative Research on Developments of Monitoring Systems and Mathematical Management Model for Environments in River Catchment (1997)

Memorandum of Understanding between National Institute for Environmental Studies, Japan (NIES) and Chinese Research Academy of Environmental Sciences, People's Republic of China (CRAES) for Collaborative Research on Advanced Treatment of Domestic Wastewater (1997)

Memorandum of Understanding between National Institute for Environmental Studies and School of Environmental Sience and Engineering Shanghai Jiao Tong University for Collaborating Research on Eutrophicated lake and marsh water improvement using Bio-ecoengineering Technology (2000).

- INDIA Memorandum of Understanding between the Indian Council of Agricultural Research and the National Institute for Environmental Studies for Collaborative Research on Desertification (1993).
- INDONESIA Memorandum of Understanding between Research and Development Center for Biology, Indonesian Institute of Sciences (RDCP-LIPI), Bogor-Indonesia and National Institute for Environmental Studies, Tsukuba-Japan concerning Scientific and Technical Cooperation on the Biodiversity and Forest Fire (2001).
 - KOREA Agreement for Collaborative Research to develop a Korean Greenhouse Gas Emission Model. Korean Energy Economics Institute (1994).

Implementing Arrangement between the National Institute for Environmental Studies of Japan and the National Institute of Environmental Research of the Republic of Korea to establish a cooperative framework regarding environmental protection technologies (1988, and revised in 1994).

Implementing Agreement between Naitonal Institute for Environmental Studies of Japan and National Institute of Environmental Research of the Republic of Korea to establish a cooperative frameword regarding endocrine disrupting chemicals research (1999).

- MALAYSIA Memorandum of Understanding between the Forest Research Institute Malaysia (FRIM), the University Pertanian Malaysia (UPM) and the National Institute for Environmental Studies, Japan (NIES) for Collaborative Research on Tropical Forests and Biodiversity (1991, and revised in 1995).
 - RUSSIA Agreement on a Joint Geochemical Research Program; Impact of Climatic Change on Siberian Permafrost Ecosystems between the Permafrost Institute, Siberian Branch, Russian Academy of Sciences, Russia and the National Institute for Environmental Studies, Japan (1992).

Agreement on a Cooperative Research Project between the Central Aerological Observatory, Committee for Hydrometeorology and Monitoring of Environment, Ministry of Ecology and Natural Resources, Russian Federation and the National Institute for Environmental Studies, Japan (1992).

Agreement on Cooperative Research Projects between National Institute for Environmental Studies, Environment Agency of Japan and Institute of Atmospheric Optics, Russian Academy of Sciences (1997).

Agreement on Cooperative Research Project between Institute of Solar-Terrestrial Physics (ISTP), Siberian Branch, Russian Academy of Science and National Institute for Environmental Studies, Environment Agency of Japan.

- THAILAND Memorandum of understanding between Kasetsart University, Bangkok, Thailand and National Institute for Environmental Studies, Japan (NIES) for collaborative research on microalgal and protozoan biochemistry and toxicology, systematics and diversity, and application (1995).
 - UN Memorandum of Understanding referring to the establishment and operation of a GRID-compatible Centre in Japan (1991).

<Host Division>

<Global Environment Division>

- **Hooper**, Rowan Earle, U. K., 1997. 9. 1~2000. 11. 30 Individual variation of parasite resistance in Calopterigid damselflies (Tsubaki, Y.)
- **Hylander**, Lars Daniel, SWEDEN, 2000. 10. 26~2000. 12. 24 Studies on the historical change of environmental pollution by using barkpockets (Satake, K.)
- **Klotz**, Bjoern, GERMANY, 1999. 10. 15~ Atmospheric photooxidation reactions of aromatic hydrocarbons from motor vehicles. (Washida, N.)
- Lefèvre, Franck, FRANCE, 2000. 12. 15~2001. 3. 31 Stratospheric denitrification and composition of polar stratospheric clouds inferred from 3D simulations and ILAS data (Nakajima, H.)
- **Oshchepkov**, Sergei Leonidovitch, BELARUS, 2000. 5. 24~2001. 3. 31

A study on simultaneous retrieval of aerosol/non-gaseous components with gases from multi-spectral satellite measurements (Nakajima, H.)

- Yang, Hong-Wei, CHINA, 2000. 1. 10~2000. 4. 9 Development of simulation model for Chinese energy system analysis (Kainuma, M.)
- Yang, Hong-Wei, CHINA, 2000. 9. 21~2001. 3. 31 International collaborative studies for evaluating the effects of CDM (Clean Development Mechanism) (Kainuma, M.)

<Regional Environment Division>

- **Anuradha**, D. Cunnigaipur, INDIA, 1998. 11. 2~2000. 11. 1 Gene expression in the lung following exposure to atmospheric pollutants (Hirano, S.)
- Anuradha, D. Cunnigaipur, INDIA, 2000. 11. 2~2001. 2. 1 Apoptosis in fluoride-exposed cells (Hirano, S.)

Ding, Guoji, CHINA, 2000. 7. 14~2001. 3. 31 Development of advanced biological wastewater treatment system by effectively using useful protozoa and metazoa besed on ecological engineering (Inamori, Y.)

- Guang, Jia, CHINA, 2000. 2. 1~2001. 3. 31 Mechanistic study of heavy metal-induced carcinogenesis (Sone, H.)
- **Gui**, Ping, CHINA, 2000. 7. $1 \sim 2001. 3. 31$ Development and generalization of key techniques on CH₄ and N₂O emission control in domestic and industrial wastewater treatment using bio-ecosystem (Inamori, Y.)
- Jang, Min-Ho, KOREA, 2001. 1. 4~2001. 3. 3 Change of toxin production of cyanobacteria affected by predators, such as fish, zooplankton (Takamura, N.)

Kim, Baik-Ho, KOREA, 1998. 4. 16~2000. 4. 15 Relations between Aquatic Organism and Water Quality Shallow Lake Kasumigaura (Takamura, N.)

Kim, Jeong-Soon, KOREA, 1999. 11. 1~2001. 3. 31 Effect of Alcaligenes faecalis on Nitrous Oxide Emission and Nitrogen Removal in Municipal Wastewater Treatment. (Inamori, Y.)

- Krishnalumar, Bhaskaran, INDIA, 2000. 10. 1~2001. 3. 31 Control of Biomass Production in Nutrient Removing Activated Sludge System by Increased Non growth Energy Dissipation (Inamori, Y.)
- **Kyong**, Ha, KOREA, 1999. 11. 16~2000. 11. 3 Fundamental Studies on lakes and river for ecosystem managements: with the emphasis on interrelation ships (Takamura, N.)
- **Kyong**, Ha, KOREA, 2001. 1. 4~2001. 3. 3 Morphologic changes of phytoplankton by the limitation of the nutrients supplying and grazing effects of predators (Takamura, N.)
- Nam, Kwang-yun, KOREA, 1999. 12. 21~2000. 10. 24 Activated sludge modeling and it's application to conbined activated sludge and Alcaligenes Faecalis immobilization carrier process (Inamori, Y.)
- **Poonam**, Sarkar, INDIA, 2000. 4. 1~2001. 3. 31 Effect of 2,3,7,8-tetrachlorodibenzo-*p*-dioxin on aromatase activity in rats (Yonemoto, J.)
- Preeti, Dass, INDIA, 2000. 8. 29~2001. 3. 31 Development and generalization of key techniques on CH₄ and N₂O emission control in domestic and industrial wastewater treatment using bio-ecosystem (Inamori, Y.)
- Sun, Liwei, CHINA, 2001. 2. 1~2001. 3. 31 Establishment of the multiple-trophic level biological system in wastewater treatment to improve the quality of the effluents and minimize the biomass yields (Inamori, Y.)
- **Wui**, Seong Uk, KOREA, 2000. 7. 31~2001. 2. 26 A study of the technology to improve water quality assessment using an ecosystem model (Inamori, Y.)
- **Wui**, Seong Uk, KOREA, 2001. 2. 27~2001. 3. 31 Effect of pesticides to individual movement in the microcosm (Inamori, Y.)
- **Yufang**, Yang, CHINA, 2000. 6. 19~2001. 3. 31 Development of effective treatment technology for sludge wastes from domestic wastewater and lake water purification system (Inamori, Y.)

<Social and Environmental Systems Division>

- Ahish, Rana, INDIA, 2000. 5. 23~2001. 3. 31
- Model assessment of macro-economic effect of environmental industries (Morita, T.)
- **Dolf**, J. Gielen, NETHERLAND, 2000. 10. 1~2001. 3. 31 Accounting and modeling of energy and material flows (Moriguchi, Y.)
- En, Wu, CHINA, 2000. 6. 15~2000. 7. 28 Development of sustainable method for tourism planning (Aoki, Y.)
- **Eric**, W. Welch, U. S. A., 2000. 5. 15~2000. 7. 14 Effect of the pollution reduction agreement in the electric industry (Hibiki, A.)
- Malik, Amin Aslam, PAKISTAN, 2000. 11. 26~2000. 12. 25 Sustainable technology transfer with in the context of the design of the clean development mechanism (Kawashima, Y.)
- **Pranab**, Jyoti Baruah, INDIA, 2000. 6.19~2001. 3. 31 Water quality of Lake Kasumigaura using remote sensing (Tamura, M.)

Researcher, COUNTRY, Research Period Research Subject (Host Researcher)

Yang, Cuifen, CHINA, 2001. 3. 1~2001. 3. 31 Study on the land cover changes and its driving factors in the Lio River (Tamura, M.) You, Songcai, CHINA, 2000. 4. 1~2001. 3. 31 Development of assessment model for climate change impact on agriculture in China (Morita, T.) 3.31 <Environmental Chemistry Division> Alam, Mohammed Golam Mahbub, BANGLADESH, 1999. 8. 9~2001.3.31 Bioacumulation of heavy metal through food web system in Lake Kasumigaura (Tanaka, A.) Chatterjee, Amit, INDIA, 1998. 6. 10~2000. 6. 9 Speciation and efficient removal of arsenic in the environment (Shibata, Y.) Chowdhury, A.Z.M.Shaifullah, BANGLADESH, 1999. 10. 1~2001. 3. 31 Arsenic speciation in the environment: in context of Bangladesh (Shibata, Y.) Guodong, Yuan, CANADA, 2000. 11. 13~2001. 1. 31 Surface Reactions of Heavy Metals with Clay Minerals and Natural Organic Matter (Seyama, H.) Jian, Zheng, CHINA, 2001. 3. 1~2001. 3. 31 Development of hyphnated technique for multi-element speciation analysis and its application to biological, medical and environmental sciences (Shibata, Y.) Kareev, Mikhail Sergeyevich, RUSSIA, 1998. 11. 25~2000. 11.24 Detection of free radical species in plasma & atmospheric environment with use of Li+ion attachment techniques (Fujii, T.) Lu, Ming, CHINA, 1999. 8~2000. 9. 30 Analytical Chemical Study on Effects of Endocrine Disruptors to Reproduction in Marine Organisms (Horiguchi, T.) Panneer, Christopher Selvin, INDIA, 2000.5.15~ Computer chemistry for formation reaction & toxicity index of dioxins (Fujii, T.) Radu, Gabliel Lucian, ROMANIA, 2001. 1. 15~2001. 3. 14 Effects of metal ions on growth of toxic cyanobacteria (Kaya, K.) Sablier, Michel Claude, FRANCE, 2000. 8. 1~ Characterization of radical species involved in atmospheric chemistry and combustion processes (Fujii, T.) <Environmental Health Sciences Division> Bai, Yushi, CHINA, 2000. 4. 1~2001. 3. 31 Construction of human Pulmonary endothelial tissue model and assessment of diesel exhaust particles toxicity with the model (Mochitate, K.) Lee, Jae-Seong, KOREA, 1999. 10. 10~ Development of transgenic zebrafish for detecting mutagens (Aoki, Y.) Wu, Q, CANADA, 2000. 7. 30~2001. 3. 31 Effects of dioxin on mammalian embryos (Ohsako, S.)

<Atmospheric Environmental Division>

- **Loukianov**, Alexandre, RUSSIA, 2000. 5. 24~2001. 3. 31 Clarification of ozone depletion using the Photochemical model (Nakane, H.)
- Patroescu-Klotz, Inlia Varelia, ROMANIA, 2000. 4. 1~2001. 3. 31
 - Studies on the photochemical oxidation of organic sulfur compounds (Hatakeyama, S.)

Velayutham, Murugesan, INDIA, 2000. 10. 1~2000. 12. 31 Effect of the addition of chlorine atoms to photochemical ozone formation in the atmosphere (Hatakeyama, S.)

Vladimir, A. Yushkov, RUSSIA, 2000. 10. 22~2000. 11. 30 Study on the behaviors of ozone and related trace species over Yakutsk in the East Siberia (Nakane, H.)

Voelger, Peter, GERMANY, 2000. 4. 1~2000. 7. 31 Relevance of multiple scattering in space lidar measurements of clouds and Aerosols (Sugimoto, N.)

Zhang, Jiahua, CHINA, 1999. 7. 1~ Study on modeling of carbon exchange processes at the land surface (Kanzawa, H.)

Zhang, Weijun, CHINA, 2001. 1. 15~2001. 3. 14 Studies on gas-phase reactions by use of a large photochemical-reaction chamber (Hatakeyama, S.)

<Water and Soil Environment Division>

Hou, Hong, CHINA, 2000. 12. 15~2001. 3. 31 Study on behavior of bismath in soil (Takamatsu, T.)

Wang, Qinxue, CHINA, 2000. 4. 1~2001. 3. 31 Digital Database for Diagnostic Analysis of the Environment in Northern and Northeastern China —Estimation of Potential Land Productivity in Northern and Northeastern China by GIS— (Otsubo, K.)

Xin, Xiaoping, CHINA, 2000. 10. 1~2000. 12. 31 A study on the Degradation of Grassland and its Productivity in China based on Remote-Sensing Data (Otsubo, K.)

Yonghui, Yang, CHINA, 2000. 3. 1~2001. 3. 31 Impact of global warming induced temperature and precipitation changes on productivity (Watanabe, M.)

Zhang, Jiqun, CHINA, 2000. 8. 8~2001. 3. 31
Estimation of environmental load through the Changjiang river (Watanabe, M.)
Zhao, Xin, CHINA, 2000. 5. 24~2001. 3. 31

Cellulose-decomposing bacteria in wetland (Uchiyama, H.)

<Environmental Biology Division>

Gao, Yong, CHINA, 2000. 8. 18~2001. 3. 31 Evaluation of indicators for the monitoring and assessment of desertification in China (Tobe, K.)

Hehmann, Anett, GERMANY, 1999. 7. 1~ Selective control of toxic water bloom and detoxification of toxic compound, microcystins by using bacteria and algicides (Watanabe, M. M)

Noel, Mary-Helene, FRANCE, 2000. 5. 22~2000. 8. 21 Evaluation of coccolithophorids as biomarker for global environment change (Kawachi, M.) **Qiu**, Guo yu, CHINA, 1999. 10. 1~2001. 3. 31

Evaluation of the activities and technologies to combat desertification in China (Tobe, K.)

Robertson, Bronwyn R., AUSTRALIA, 1998. 6. 1~2000. 5. 31

Molecular taxonomy and phylogeny of cyanobacteria as a model for evaluating biodiversity (Watanabe, M. M)

<Waste Management Division>

Yang, Jin-Woo, KOREA, 2001. 3. 1~2001. 3. 31 A study on substance flows and material flows for hazardous chemicals in waste management (Inoue, Y.)

<Center For Global Environmental Research>

Alexandrov, Georgii Albertovich, RUSSIA, 2000. 5. 24~2001. 3. 31

Modeling of Carbon Cycle in Forests (Inoue, G)

Chen, Suying, CHINA, 2001. 2. 28~2001. 3. 31 Study on the physiological characters of crops in high concentration of carbon dioxide (Shimizu, H.)

Damasa, B. Magcale-Macandog, PHILIPPINES, 2000. 4. 1~2001. 3. 11

Improving the accuracy of greenhouse gas emissions from land use, land use change and dorestry sectors —lmproving estimates of C stocks of different fallow systems in tropical Asia— (Shimizu, H.)

Dong, Hongmin, CHINA, 2000. 11. 27~2001. 3. 31 Improving the accuracy of greenhouse gas emissions from industry and agriculture sectors —Improvement on the estimates of CH emissions from enteric fermentation of China— (Shimizu, H.)

Feng, Yanwen, CHINA, 2000. 8. 3~2001. 3. 31 Research on decline of *Betule ermanii* related to some environmental factors (Shimizu, H.)

Golubyantnikov, L., RUSSIA, 2000. 9. 18~2000. 12. 18 Carrying out joint research on Methods for assessing uncertainty and risk of carbon sink projects (Yamagata, Y.)

Liang, N., CHINA, 2000. 5. 10~2001. 3. 31 In situ measurement of photosynthetic characteristics of *Larix leptolepis* (*Sieb. et Zucc.*) Gordon (Yamagata, Y)

Maksyutov, Shamil, RUSSIA, 2000. 6. 22~2001. 3. 31 Modeling of Green House Gases Flux (Inoue, G.)

Maureen, Hill, CANADA, 2000. 8. 8~2000. 11. 30 A comparison of forestry clean development mechanism projects (Yamagata, Y.)

Thomas, Paul Kurosu, GERMANY, 2000. 10. 7~2001. 3. 31 Detection of Polar Stratospheric Clouds for ILAS-type Satellite Sensors (Yokota, T.)

Akiyoshi, H. (2000)

Modeling of Chemistry and Chemistry-radiation Coupling Processes for the Middle Atmosphere and a Numerical Experiment on CO_2 Doubling with a 1-D Coupled Model, *J. Meteorol. Soc. Jpn.*, **78**(5), 563-584

Alam, M. G. M. (*1), Tanaka, A., Stagnitti, F. (*2), Allinson, G. (*1), Maekawa, T. (*1) (*1 Univ. Tsukuba, *2 Deakin Univ.) (2001)

Observations on the effects of caged carp culture on water and sediment metal concentrations in Lake Kasumigaura, Japan, *Ecotoxicol. & Environ. Saf.*, **48**, 107-115

Allinson, G. (*1), Turoczy, N. J. (*1), Kelsall, Y. (*1), Allinson,

M. (*1), Stagnitti, F. (*1), Lloyd-Smith, J. (*1), Nishikawa, M. (*1 Deakin Univ.) (2000)

Mobility of the constituents of chromated copper arsenate in a shallow sandy soil, *N. Z. J. Agric. Res.*, **43**, 149-156

Ando, M., Yamamoto, S., Asanuma, S. (*1), Usuda, M. (*1),

Kawahara, I. (*2), Matsushima, S. (*3), Wakamatsu, K. (*4)

(*1 Jpn. Inst. Rural Med., *2 Matsumoto Den. Coll., *3 Saku Cent. Hosp., *4 Fukuoka Women's Univ.) (2000)

Lipid Peroxidative Damage in Chronic Paraquat (1,1-dimethyl-4,4-bipyridinium dichloride)-treated Rat, *IAAMRH J.*, **23(1)**, 40-48

Anuradha, C. D., Hirano, S., Shyamala, Devi C. S.(*1) (*1 Univ. Madras) (1999)

Studies on the nature and significance of collagen in experimentally induced oral submucous fibrosis in rats, *J. Clin. Biochem. Nutr.*, **127**, 123-130

 Anuradha, C. D., Kanno, S., Hirano, S. (2000)
 Fluoride induces apoptosis by caspase-3 activation in human leukemia HL-60 cells, *Arch. Toxicol.*, 74, 226-230

Anuradha, C. D., Kanno, S., Hirano, S. (2000) RGD peptide-induced apoptosis in human leukemia HL-60 cells requires caspase-3 activation, *Cell Biol. & Toxicol.*, 16, 275-283

Arts, M. T. (*1), Robarts, R. D. (*1), Kasai, F., Waiser, M. J.

(*1), Tumber, V. P. (*1), Plante, A. J. (*1)., Rai, H. (*2), de Lange, H. J. (*3) (*1 Natl. Water Res. Inst., *2 Max Planck Inst. Limnol., *3 Lehigh Univ.)(2000)

The attenuation of ultraviolet radiation in high dissolved organic carbon waters of wetlands and lakes on the northern Great Plains, *Limnol. Oceanogr.*, **45**(**2**), 292-299

Arulmozhiraja, S., Fujii, T.(2000)

Li⁺ Ion Affinities of Global-Warming Perfluorocarbons, J. *Phys. Chem. A*, **104(42)**, 9613-9618

Arulmozhiraja, S., Fujii, T., Tokiwa, H. (*1) (*1 Rikkyo Univ.) (2000)

Electron affinity for the most toxic 2,3,7,8-Tetrachlorodibenzo*p*-dioxin (TCDD): A density functional theory study, *J. Phys. Chem. A*, **104(30)**, 7068-7072

Asai, N. (*1), Nakajima, N., Tamaoki, M., Kamada, H. (*1),

Kondo, N. (*2) (*1 Univ. Tsukuba, *2 Univ. Tokyo) (2000) Role of Malate Synthesis Mediated by Phosphoenolpyruvate Carboxylase in Guard Cells in the Regulation of Stomatal Movement, *Plant Cell Physiol.*, 41(1), 10-15

Bai, Y., Suzuki, A. K., Sagai, M. (*1) (*1 Aomori Univ. Health & Welfare) (2001)

The cytotoxic effects of diesel exhaust particles on human pulmonary artery endothelial cells in vitro: role of active oxygen species, *Free Radical Biol. & Med.*, **30**(**5**), 555-562

Balucani, N. (*1), Alagia, M. (*1), Cartechini, L. (*1), Casavecchia, P. (*1), Volpi, G. G. (*1), Sato, K., Takayanagi, T. (*2), Kurosaki, Y. (*2) (*1 Univ. di Perugia, *2 JAERI) (2000)

Cyanomethylene Formation from the Reaction of Excited Nitrogen Atmos with Acetylene: A Crossed Beam and ab Intio Study, *J. Am. Chem. Soc.*, **122**, 4443-4450

Beattie, K. A. (*1), Kaya, K., Codd, G. A. (*1) (*1 Univ. Dundee) (2000)

The cyanobacterium Nodularia PCC 7804, of freshwater origin, produces [L-Har (2)] nodularin, *Phytochem.*, **54**, 57-61

Chatterjee, A., Shibata, Y., Morita, M. (2000)

Determination of selenite and selenomethionine by HPLC-HGhigh power N2-MIP-MS: a suitable coupling for selenium speciation, J. Anal. At. Spectrom., **15**, 913-919

Chatterjee, A., Shibata, Y., Yoshinaga, J. (*1), Morita, M. (*1Univ. Tokyo) (2000)

Determination of Arsenic Compounds by High-Performance Liquid Chromatography-Ultrasonic Nebulizer-High Power Nitrogen-Microwave-Induced Plasma Mass Spectrometry: An Accepted Coupling, *Anal. Chem.*, **72**, 4402-4412

Choi, W. (*1), Kim, S. (*1), Sasano, Y. (*1 Seoul Natl. Univ.) (2000)

Investigation of High-Latitude Tracer Characteristics in The Stratosphere by Use of ILAS and Haloe Data, *ASIAN-PACIFIC Remote Sensing & GIS J.*, **12(1)**, 53-60

Doi, T., Uehiro, T. (2000)

Radionuclides in aerosol samples collected after the criticality accident in the JCO uranium conversion facility, *J. Environ. Radioact.*, **50(1-2)**, 119-122

Dong, X. (*1), Gao, S. (*1), Sakamoto, K. (*1), Hatakeyama, S., Wang, Q. (*2), Luo, R. (*3), Hashimoto, Y. (*4), Yang, Z. (*5) (*1 Saitama Univ., *2 Int. Good Neighborhood Assoc., *3 Chongqing Res. Inst. Environ. Sci., *4 Keio Univ., *5 Chengdu Res. Inst. Environ. Sci.) (2000)

Studies on Emission Control for Precursors Causing Acid Rain (III) Chemical Components of Coal and Bio-Briquette Combustion Aerosols and Its Relationship to Acid Rain, *J. Aerosol Res. Jpn.*, **15**(1), 50-57

Edmonds, J. S. (*1), Morita, M. (*1 De Montfort Univ.) (2000) The Identification of Selenium Species in Biological Samples, *Appl. Organomet. Chem.*, **14**, 133-145

Endo, O. (*1), Koyano, M. (*1), Mineki, S. (*2), Goto, S. (*1),

Tanabe, K., Yajima, H. (*2), Ishii, T. (*2), Matsushita, H. (*3)

(*1 Natl. Inst. Public Health, *2 Sci. Univ. Tokyo, *3 Shizuoka Inst. Environ. Hyg.) (2000)

Estimation of Indoor Air PAH Concentration Increases by Cigarette, Incense-stick, and Mosquito-repellent-incense

Smoke, *Polycyclic Aromat. Compo.*, **21**, 261-272 **Faye, T. (*1), Brunot, A. (*1), Sablier, M. (*1), Tabet, J. C.**

(*1), Fujii, T. (*1 Univ. Paris 6) (2000)

Sodium ion attachment reactions in an ion trap mass spectrometer, *Rapid Commun. Mass Spectrom.*, 14, 1066-1073 Fujibe, T. (*1), Watanabe, K. (*1), Nakajima, N., Ohashi, Y. (*2), Mitsuhara, I. (*2), Yamamoto, K. T. (*3), Takeuchi, Y.

(*1) (*1 Hokkaido Tokai Univ., *2 NIAR, *3 Hokkaido Univ.) (2000)

Accumulation of Pathogenesis-Related Proteins in Tobacco Leaves Irradiated with UV-B, *J. Plant Res.*, **113**, 387-394 Fujii, K. (*1), Inamori, Y., Sugiura, N. (*1), Matsumura, M. (*1) (*1 Univ. Tsukuba) (2000)

Environmental Condition for Producing Eggs of *Rotifera Philodina erythrophthalma*, *Jpn. J. Water Treat. Biol.*, **36(2)**, 57-62

Fujii, T., Muraki, J. (*1), Arulmozhiraja, S., Kareev, M. (*1 Meisei Univ.) (2000)

Possible production of C_3N_4 in the microwave-discharge plasma of C_2H_2/N_2 , *J. Appl. Phys.*, **88(10)**, 5592-5596

Fujimaki, H. (2000)

Immune Suppression by UV-B Irradiation, *Environ. Sci.*, **7(4)**, 241-248

Fujimaki, H., Ishido, M., Nohara, K. (2000)

Induction of apoptosis in mouse thymocytes by cadmium, *Toxicol. Lett.*, **115**, 99-105

- Fukuda, M. (*1), Hasezawa, S. (*1), Nakajima, N., Kondo, N. (*1) (*1 Univ. Tokyo) (2000)
 - Changes in Tubulin Protein Expression in Guard Cells of *Vicia* faba L. Accompanied with Dynamic Organization of Microtubules during the Diurnal Cycle, *Plant Cell Physiol.*, **41(5)**, 600-607

Fukui, Y. (*1), Ogawa, H. (*1), Xiao, K. C. (*1), Iwasaka, Y. (*1), Nakane, H., Nagahama, T. (*1 Nagoya Univ.) (2000)

Ground-Based millimeterwave instrument for measurement of stratospheric ClO using a superconductive (SIS) receiver, *Adv. Space Res.*, **26(6)**, 975-978

Fukushima, M., Takamura, N., Sun, L. (*1), Nakagawa, M.

(*2), Matsushige, K., Xie P. (*3) (*1 Tokyo Univ. Fish., *2

Environ. Res. Cent. Co., Ltd, *3 Chin. Acad. Sci.) (1999) Changes in the plankton community following introduction of filter-feeding planktivorous fish, *Freshwater Biol.*, **42**, 719-735

Fukushima, T. (*1), Matsushige, K., Weisburd, R. S. J. (*2) (*1 Hiroshima Univ., *2 Tsukuba Univ.) (2000)

Characteristics of nighttime respiration in outdoor mesocosms, *Limnol.*, **1**, 159-170

Goka, K. (1999)

The effect of patch size and persistence of host plants on the development of acaricide resistance in the two-spotted spider mite *Tetranychus urticae (Acari: Tetranychidae), Exp. & Appl. Acarol.*, **23**, 419-427

Harada, S. (*1), Koshikawa, H., Watanabe, M., Kohata, K.,

Ioriya, T. (*2), Hiromi, J. (*3) (*1 Kyoto Univ., *2 Tokyo Univ., *3 Nihon Univ.) (2000)

Contribution of bacterial production to sinking Carbon Flux in a Japanese coastal area: A marine mesocosm study, *J. Global Environ. Eng.*, **6**, 51-64

```
Hashimoto, A. (*1), Iwasaki, K., Nakasugi, N., Nakajima, M. (*2), Yagi, O. (*1 CREST-JST, *2 Nihon Univ.) (2000)
```

Degradation of trichloroethylene and related compounds by *Mycobacterium* spp. isolated from soil, *Clean Prod. & Processes*, **2**, 167-173

Hatakeyama, S. (Shigehisa), Inoue, T., Suzuki, K. (*1), Sugaya, Y., Kasuga, S. (*1 Kinki Univ.) (1999)

Assessment of overall herbicide effets on growth of duckweed in a flowthrough aquarium carrying pesticide polluted river water, *Jpn. J. Environ. Toxicol.*, **2**(1), 65-75 Hatakeyama, S. (Shigehisa), Inoue, T., Tada, M. (1999)

Temporal changes in river water toxicity revealed by shrimptest in a river system flowing through a rural district composed mainly of paddy fields (1), *Jpn. J. Environ. Toxicol.*, **2**(2), 113-125

Hatakeyama, S. (Shigehisa), Sugaya, Y. (2000)

Acute toxicity of the pyrethroid insecticide, etofenprox, to freshwater shrimp (*Paratya compressa improvisa*) via lake sediment in a flowthrough exposure system, *Jpn. J. Environ. Toxicol.*, **3(2)**, 63-74

Havens, K. E. (*1), Fukushima, T. (*2), Xie, P. (*3), Iwakuma, T. (*4), James, R. T. (*1), Takamura, N., Hanazato, T. (*5),

Yamamoto, T. (*6) (*1 South Florida Water Manage. Dist., *2 Hiroshima Univ. *3 Chin. Acad. Sci., *4 Hokkaido Univ., *5

- Shinshu Univ., *6 Ibaraki Pref.) (2001)
 - Nutrient dynamics and the eutrophication of shallow lakes Kasumigaura (Japan), Donghu (PR China), and Okeechobee (USA), *Environ. Pollut.*, **111**, 263-272
- Hayashida, S. (*1), Saitoh, N. (*1), Kagawa, A. (*1), Yokota,
- T., Suzuki, M. (*2), Nakajima, H., Sasano, Y. (*1 Nara Women's Univ., *2 EORC/NASDA) (2000)

Arctic polar stratospheric clouds observed with the Improved Limb Atmospheric Spectrometer during winter 1996/1997, *J. Geophys. Res.*, **105(D20)**, 24715-24730

Higurashi, A., Nakajima, T. (*1), Holben, B. N. (*2), Smirnov,

A. (*2), Frouin, R. (*3), Chatenet, B. (*4) (*1 Univ. Tokyo, *2

NASA, *3 Univ. California, *4 Univ. Paris) (2000) A study of global aerosol optical climatology with two-channel AVHRR remote sensing, *J. Climate*, **13(12)**, 2011-2027

Hirano, S., Anuradha, C. D., Kanno, S. (2000) Transcription of krox-20/egr-2 is upregulated after exposure to fibrous particles and adhesion in rat alveolar macrophages, *Am.J.Respir.Cell Mol.Biol.*, 23, 313-319

Honda, H. (*1), Yajima, N. (*1)., Yamagami, T. (*1), Aoki, S. (*2), Hashida, G. (*3), Machida, T., Morimoto, S. (*3) (*1 Inst. Space & Astronaut. Sci., *2 Tohoku Univ., *3 Natl. Inst. Polar Res.) (2000)

Balloon operation for stratospheric air sampling at Antarctica, *Adv.Space Res.*, **26**(9), 1369-1372

Hong, S. C. (*1), Kurokawa, Y., Kabuto, M., Ohtsuka, R. (*2) (*1 Natl. Inst. Environ. Res. Seoul, *2 Univ. Tokyo) (2001)

Chronic Exposure to ELF Magnetic Fields During Night Sleep With Electric Sheet: Effects on Diurnal Melatonin Rhythms in Men, *Bioelectromagnetics*, **22(2)**, 138-143

Horiguchi, T., Takiguchi, N. (*1), Cho, H. S. (*2), Kojima, M., Kaya, M., Shiraishi, H., Morita, M., Hirose, H. (*3), Shimizu, M. (*3) (*1 Kanagawa Pref. Res. Inst. Fish. Sci., *2 Yosu Natl. Univ., *3 Nihon Univ.) (2000)

Ovo-testis and disturbed reproductive cycle in the giant abalone, Haliotis madaka: possible linkage with organotin contamination in a site of population decline, *Mar. Environ. Res.*, **50**, 223-229

Horiuchi, K. (*1), Kobayashi, K. (*1), Oda, T. (*2), Nakamura, T. (*3), Fujimura, C. (*2), Matsuzaki, H. (*1), Shibata, Y. (*1

Univ. Tokyo, *2 Tohoku Univ., *3 Nagoya Univ.) (2000) Climate-induced fluctuations of ¹⁰Be concentration in Lake Baikal sediments, *Nucl. Instrum. & Methods in Phys. Res.*, B172, 562-567

Horiuchi, K. (*1), Minoura, K. (*2), Hoshino, K. (*2), Oda, T.	Kabuto, M., Akiba, S. (*1)
(*2), Nakamura, T. (*3), Kawai, T. (*1 Univ. Tokyo, *2 Tohoku	(*3), Land, C. E. (*4) (*1
Univ., *3 Nagoya Univ.) (2000)	Northwest Nat. Lab., *3 R
Palaeoenvironmental history of Lake Baikal during the last	Cancer Inst.) (2000)
23000 years, <i>Palaeogeogr. Palaeoclimatol. Palaeoecol.</i> , 157 , 95-108	A Prospective study of Est Women, <i>Cancer Epidemi</i>
Imamura, T., Akiyoshi, H. (2000)	Kageyama, T. (*1), Kabuto, J
Uptake of acetone into sulfuric-acid solutions, <i>Geophys. Res.</i>	K. (*2), Suzuki, S. (*3), Take
<i>Lett.</i> , 27(9) , 1419-1422	& Health Sci., *2 Univ. Ry
Inaba, K. (2000)	Nagasaki) (2000)
Unusually slow extraction rate and mechanism of iron (III)	Prevalences of periodic lin
with trifluoroacetylacetone in triton X-100 micellar system.	like symptoms among Ja
Part I. Extraction routes, Anal.Sci., 16, 811-817	Neurosci., 54 , 296-298
Inaba, K. (2000)	Kareev, M., Sablier, M. (*1)
Unusually slow extraction rate and mechanism of iron (III)	Diagnosis of a CH ₄ /N ₂
with trifluoroacetylacetone in triton X-100 micellar system.	Neutral Species, J. Phys.
Part II. Interfacial transport, Anal. Sci., 16, 819-824	Katami, T. (*1), Nakamura,
Inaba, K. (2000)	T. (*2) (*1 Gifu Pref. Inst.
Spectrophotometric determination of the partition constant for	California) (2000)
Five -diketones in triton X-100 miceller systems, Anal. Sci.,	Migration of Organophos
17 , 349-352	Prothiofos Residues from
Inamori, Y., Lu, X. (*1), Xu, K. (*1 Southeast Univ.) (2000)	Apple-Pears (Pyrus pyrif
Comparative Studies on nitrogen removal between the	Food Chem., 48(6) , 2499
treatment processes of SND and SQND for controlling N_2O	Katami, T. (*1), Ohno, N. (
emission, Jpn. Coord. comm. MAB, 59-66	(*3) (*1 Gifu Pref. Inst. Heal
Ishido, M., Suzuki, T., Adachi, T., Kunimoto, M. (1999)	*3 Univ. California, Davis)
Zinc Stimulates DNA Synthesis during Its Antiapoptotic	Formation of dioxins fr
Action Independently with Increments of an Antiapoptotic	newspapers by combustic
Protein, Bcl-2, in Porcine Kidney LLC-PK1 Cells, J.	64 , 372-376
Pharmacol. & Exp. Ther., 290(2) , 923-928	Kato, H., Takamura, N., M
Iwami, N., Sugiura, N. (*1), Itayama, T. (*2), Inamori, Y.,	Inst. Public Health & Envir
Matsumura, M. (*1) (*1 Univ. Tsukuba, *2 Mitsubishi Heavy Ind., Ltd.) (2000)	Distribution of macroinve zone of a deep and oligotr
Control of cyanobacteria, Microcystis, using predatory	<i>Sin.</i> , 23 (Suppl.), 96-105
microanimals inhabiting bioreactor, <i>Environ. Technol.</i> , 21 ,	Kawamura, K. (*1), Nak
591-596	Morimoto, S. (*2), Aoki, S.
Iwasaki, K., Yagi, O., Ishibashi, Y. (*1), Seto, H. (*2) (*1	(*2), Watanabe, O. (*2) (*1
Tohoku Gakuin Univ., *2 Sci. Univ. Tokyo) (2000)	Res., *3 Inst. Global Chang
Survival and Effect of Genetically Engineered Pseudomonads	Variations of the carbon
in the Soil Environment, Environ. Sci., 13(4), 483-489	over the last 250 years r
Jiang, K. (*1), Masui, T., Morita, T., Matsuoka, Y. (*2) (*1	Antarctica, Polar Meteor
Energy Res. Inst., *2 Kyoto Univ.) (1999)	Kawashima, Y. (2000)
Long-Term emission scenarios for China, Environ. Econ. &	Japan's decision-making
Policy Stud., 2, 267-287	comparative study of deci
Jiang, K. (*1), Masui, T., Morita, T., Matsuoka, Y. (*2) (*1	Econ. & Policy Stud., 3, 2
Energy Res. Inst.,*2 Kyoto Univ.) (2000)	Kawata, K. (*1), Tanabe, A
Long-Term GHG Emission Scenarios for Asia-Pacific and the	A. (*1 Niigata Pref. Res. La
World, Technol. Forecasting & Soc. Change, 63, 207-229	Identification of Hydroca
Jiang, K. (*1), Morita, T., Masui, T., Matsuoka, Y. (*2) (*1	Sediments from Niigata
Energy Res. Inst., *2 Kyoto Univ.) (2000)	<i>Toxicol.</i> , 65 , 660-667
Global long-term greenhouse gas mitigation emission scenarios	Kim, B. H. (*1), Choi, M. (*
based on AIM, Environ. Econ. & Policy Stud., 3, 239-254	Univ.) (2000)
Jin, W. (*1), Wada, S. (*2), Arai, K. Y. (*3), Kishi, H. (*4),	Effects of Planktivoro
Herath, C. B. (*2), Watanabe, G. (*1), Suzuki, A. K., Groome,	Morphology of the Small (
N. P. (*5), Taya, K. (*1) (*1 Gifu Univ., *2 Lab. Vet. Physiol., *2 Takwa Univ. A spin & Taskaal *4 Nath Last Anim. Ind	var. nordica (Cryptophyc
*3 Tokyo Univ. Agric. & Technol., *4 Natl. Inst. Anim. Ind.,	Kim, B. H. (*1), Takamura,
*5 Oxford Brookes Univ.) (2001)	Morphological study of

Testicular Secretion of Inhibin in the Male Golden Hamster (Mesocricetus auratus), J. Andrology, 22(2), 207-211

Stevens, R. G. (*2), Neriishi, K. 1 Kagoshima Univ., *2 Pacific adiat. Eff. Res. Found., *4 Natl.

tradiol and Breast Cancer in Japanese iol. Biomarkers & Prev., 9, 575-579

M., Nitta, H., Kurokawa, Y., Taira, emoto, T. (*4) (*1 Oita Univ. Nurs. ukyus, *3 Univ. Gunma, *4 Univ.

mb movement-like and restless legsapanese adults, Psychiatry & Clin.

, Fujii, T. (*1 Univ. Paris 6) (2000) Microwave Discharge: Ionic and Chem. A, 104(31), 7218-7223

M. (*1), Yasuhara, A., Shibamoto, Health & Environ. Sci., *2 Univ.

sphorus Insecticides Cyanophos and Impregnated Paper Bags to Japanese folia Nakai Cv. Nijisseiki), J. Agric. -2501

(*2), Yasuhara, A., Shibamoto, T. lth & Environ. Sci., *2 Asahi Univ., (2000)

om sodium chloride-impregnated on, Bull. Environ. Contam. Toxicol.,

Aikami, H. (*1) (*1 Aomori Pref. con.) (1999)

ertebrate communities in the littoral ophic lake in Japan, Acta Hydrobiol.

kazawa, T. (*1), Machida, T.,

(*1), Ishizawa, M. (*3), Fujii, Y. Tohoku Univ., *2 Natl. Inst. Polar

e Res.) (2000)

isotopic ratio in atmospheric CO₂ recorded in an ice core from H15, ol. Glaciol., **14**, 47-57

g about climate change problems: isions in 1990 and in 1997, Environ. 29-57

. (*1), Mitobe, H. (*1), Yasuhara, b. Health & Environ.) (2000)

arbons and Oxygen Compounds in a, Japan, Bull. Environ. Contam.

*1), Takamura, N. (*1 Wonkwang

us Fish and Zooplankton on the Cryptomonad Plagioselmis prolonga eae), Algae, 15(4), 299-306

N. (*1 Wonkwang Univ.) (2000) Morphological study of the coenobium of Coronastrum lunatum (Chlorophyceae), Phycol. 39, 153-156

Kim, B. H. (*1), Choi, M.-K. (*1), Takamura, N. (*1 Wonkwang Univ.) (2000)

Feeding Behavior of One-year-old Silver Carp, Hypophthalmichthys molitrix, on Dominant Phytoplankton During Summer in the Enclosure of Shallow-hypertrophic Lake, *Korean J. Limnol.*, **33(4)**, 319-327

Kishi, H. (*1), Fujii, T. (*1 Oyama Natl. Coll. Technol.) (2000)
Internal energy deposition through collison of hyperthermal neutral molecules with energies up to 5 eV with a surface, *Int. J. Mass Spectrom.*, **194**, 75-83

Kobayashi, T. (2000)

Exposure to Diesel Exhaust Aggravates Nasal Allergic Reaction in Guinea Pigs, *Am. J. Respir. Crit. Care Med.*, **162**, 352-356

Koike, M. (*1), Kondo, Y. (*1), Ikeda, H. (*1), Gregory, G. L.

(*2), Anderson, B. E. (*2), Sachse, G. W. (*2), Blake, D. R.

(*3), Liu, S. C. (*4), Singh, H. B. (*2), Sugita, T., et al. (*1 Nagoya Univ., *2 NASA, *3 Univ. California, *4 Georgia Inst.

Technol.) (2000)

Impact of aircraft emissions on reactive nitrogen over the North Atlantic Flight Corridor region, *J. Geophys. Res.*, **105(D3)**, 3665-3677

Komura, K. (*1), Yamamoto, M. (*1), Muroyama, T. (*1),

Murata, Y. (*1), Nakanishi, T. (*1), Hoshi, M. (*2), Takada, J.

(*2), Uehiro, T., Doi, T., Tanaka, A., *et al.* (*1 Kanazawa Univ., *2), Uiwahiwa Usi, (2000)

*2 Hiroshima Univ.) (2000)

The JCO criticality accident at Tokai-mura, Japan: overview of the sampling campaign and preliminary results, *J. Environ. Radioact.*, **50(1-2)**, 3-14

Kondo, Y. (*1), Koike, M. (*1), Ikeda, H. (*1), Anderson, B. E.

(*2), Brunke, K. E. (*3), Zhao, Y. (*1), Kita, K. (*4), Sugita,

T., Singh, H. B. (*2), Liu, S. C. (*5), *et al.* (*1 Nagoya Univ., *2 NASA, *3 Christopher Newport Univ., *4 Univ. Tokyo, *5

Georgia Inst. Technol.) (1999)

Impact of aircraft emissions on NO_X in the lowermost stratosphere at northern midlatitudes, *Geophys. Res. Lett.*, **26(20)**, 3065-3068

Kondo, Y. (*1), Sugita, T., Koike, M. (*1), Kawa, S. R. (*2),

Danilin, M. Y. (*3), Rodriguez, J. M. (*4), Spreng, S. (*5),

Golinger, K. (*5), Arnold, F. (*5) (*1 Nagoya Univ., *2 NASA,

*3 Atmos. & Environ. Res., Inc., *4 Univ. Miami, *5 Max-

Planck-Inst. fur Kernphysik) (2000)

Partitioning of reactive nitrogen in the midlatitude lower stratosphere, *J. Geophys. Res.*, **105(D1)**, 1417-1424

Konuma, A., Tsumura, Y. (*1), Lee, C. T. (*2), Lee, S. L. (*2),

Okuda, T. (*1 For. & Forest Prod. Res. Inst., *2 Forest Res. Inst. Malaysia) (2000)

Estimation of gene flow in the tropical-rainforest tree *Neobalanocarpus heimii (Dipterocarpaceae)*, inferred from paternity analysis, *Mol. Ecol.*, **9**, 1843-1852

Koshikawa, M. K., Hori, T. (*1) (*1 Kyoto Univ.) (2000) Adsorption selectivity of sugars toward hydrous zirconium (IV) and hydrous iron (III) oxide surfaces, *Phys. Chem., Chem. Phys.*, **2**, 1497-1502

Kram, T. (*1), Morita, T., Riahi, K. (*2), Roehrl, R. A. (*2), Rooijen, S. V. (*1), Sankovski, A. (*3), Vries, B. D. (*4) (*1 Netherlands Energy Res. Found., *2 Int. Inst. Appl. Syst. Anal., *3 ICF, *4 RIVM) (2000)

Global and Regional Greenhouse Gas Emissions Scenarios, *Technol. Forecasting & Soc. Change*, (63), 335-371

Kunimoto, M. (2000)

A Neuron-Specific Isoform of Brain Ankyrin, 440kD AnkyrinB, As a Useful Tool in Neurobiology and Neurotoxicology, *J. Health Sci.*, **46**(**3**), 178-181

Lal, M. (*1), Harasawa, H. (*1 Cent. Atmos. Sci., Indian Inst. Technol.) (2000)

Comparison of the Present-Day Climate Simulation over Asia in Selected Coupled Atmosphere-Ocean Global Climate Models, J. Meteorol. Soc. Jpn., **78(6)**, 871-879

Li, R. (*1), Carmichael, W. W. (*1), Liu, Y. (*2), Watanabe,

M. M. (*1 Wright State Univ., *2 Chin. Academy Sci.) (2000) Taxonomic re-evaluation of Aphanizomenon flos-aquae NH-5 based on morphology and 16S rRNA gene sequences, *Hydrobiol.*, **438**, 99-105

Li, R. (*1), Watanabe, M. (*2), Watanabe, M. M. (*1 Wright State Univ., *2 Natl. Sci. Museum) (2000)

Taxonomic studies of planktic species of Anabaena based on morphological characteritics in cultured strains, *Hydrobiol.*, **438**, 117-138

Liu, Z., Voelger, P., Sugimoto, N. (2000)

Simulations of the observation of clouds and aerosols with the Experimental Lidar in Space Equipment system, *Appl. Opt.*, **39**, 3120-3137

Maeda, J. (*1), Bandow, H. (*1), Watanabe, I. (*2), Komazaki,

Y. (*3), Murano, K., Hatakeyama, S. (Shiro) (*1 Osaka Pref.

Univ., *2 Natl. Public Health Inst., *3 Keio Univ.) (2001)

Airborne peroxyacetyl nitrate (PAN) and total nitrogen oxides (NO_y) measurements on IGAC project in 1997 and 1999, *J. Jpn. Soc. Atmos. Environ.*, **36**(1), 22-28

Makuta, M. (*1), Moriguchi, Y., Yasuda, Y. (*2), Sueno, S. (*2) (*1 Honda Motor Co., Ltd, *2 Univ. Tsukuba) (2000)

Evaluation of the effect of automotive bumper recycling by life-cycle inventory analysis, *J. Mater. Cycles Waste Manage.*, **2**, 125-137

Matsumoto, M., Imagawa, M. (*1), Aoki, Y. (*1 Nagoya City Univ.) (2000)

Epidermal growth factor regulation of glutathione S-transferase gene expression in the rat is mediated by class Pi glutathione S-transferase enhancer I, *Biochem. J.*, **349**, 225-230

Matthiensen, A. (*1), Beattie, K. A. (*1), Yunes, J. S. (*2), Kaya, K., Codd, G. A. (*1) (*1 Univ. Dundee, *2 Univ. Pesquisas) (2000)

[D-Leu(1)] Microcystin-LR, from the cyanobacterium Microcystis RST 9501 and from a Microcystis bloom in the Patos Lagoon estuary, Brazil, *Phytochem.*, **55**, 383-387

Minami, M. (*1), Endo, T. (*1), Hamaue, N. (*1), Hirafuji, M.

(*1), Mori, Y. (*1), Hayashi, H. (*1), Sagai, M. (*2), Suzuki, A. K. (*1 Health Sci. Univ. Hokkaido, *2 Aomori Univ. Health Welfare) (1999)

Electrocardiographic Changes Induced by Diesel Exhaust Particles (DEP) in Guinea Pigs, *Res. Commun. Mol. Pathol.* & *Pharm.*, **105**(**1 & 2**), 67-76

Mitsumoto, A. (*1), Kim, K. -R. (*1), Oshima, G. (*1),

Kunimoto, M., Okawa, K. (*2), Iwamatsu, A. (*2), Nakagawa, Y. (*1) (*1 Kitasato Univ., *2 Kirin Brew. Co. Ltd.) (1999)

Glyoxalase I is a novel nitric-oxide-responsive protein, *Biochem. J.*, (**344**), 837-844

Miyoshi, K. (*1), Nishio, T. (*1), Yasuhara, A., Morita, M. (*1 Univ. Tsukuba) (2000)

Dechlorination of hexachlorobiphenyl by using potassiumsodium alloy, *Chemosphere*, **41**, 819-824

Mori, Y., Huppes, G. (*1)	Udo, de Haes H. A. (*1), Otoma, S.
(*1 Leiden Univ.) (2000)	

Component Manufacturing Analysis A Simplified and Rigorous LCI Method for the Manufacturing Stage, Int. J. Life Cycle Assess., 5(6), 327-334

Moriguchi, Y. (2000)

Industrial Ecology in Japan, J. Ind. Ecol., 4(1), 7-9 Moriguchi, Y., Terazono, A. (2000)

A Simplified Model for Spatially Differentiated Impact Assessment of Air Emissions, Int. J. Life Cycles Assess., 5(5), 281-286

Morita, T., Nakicenovic, N. (*1), Robinson, J. (*2) (*1 Int. Inst. Appl. Syst. Anal., *2 Univ. Br. Columbia) (2000)

Overview of mitigation scenarios for global climate stabilization based on new IPCC emission scenarios (SRES), Environ. Econ. Policy Stud., 3(2), 65-88

Mukai, H., Machida, T., Nojiri, Y., Fujinuma, Y., Katsumoto, M. (2000)

<CO₂> Cape Ochi-Ishi Station, Japan, WMO WDCGG DATA REP., (21), 14-15.

Mukai, H., Machida, T., Nojiri, Y., Fujinuma, Y., Katsumoto, **M. (2000)**

<CO₂> Hateruma Station, Japan, WMO WDCGG DATA REP., (21), 16-17

Murakami, K. (*1), Asou, H. (*2), Adachi, T. (*2), Takagi, T.

(*2), Kunimoto, M., Saito, H. (*1), Uyemura, K. (*1 Keio Univ., *2 Tokyo Metrop. Inst. Gerontol.) (1999)

Neutral Glycolipid and Ganglioside Composition of Type-1 and Type-2 Astrocytes From Rat Cerebral Hemisphere, J. Neurosci. Res., (55), 382-393

Murano, K., Mukai, H., Hatakeyama, S. (Shiro), Jang, E. S. (*1), Uno, I. (*1) (*1 Kyushu Univ.) (2000)

Trans-boundary air pollution over remote islands in Japan: observed data and estimates from a numerical model, Atmos. Environ., 34, 5139-5149

Murano, K., Oishi, O. (*1) (*1 Fukuoka Inst. Health & Environ. Sci.) (2000)

Emission, concentration variation, and dry and wet deposiotion of reduced Nitrogen Compounds (NHx) in Japan, Global Environ. Res., 4(1), 13-23

Muraoka, H. (*1), Tang, Y., Terashima, I. (*2), Koizumi, H. (*3), Washitani, I. (*1) (*1 Tsukuba Univ., *2 Osaka Univ., *3 Gifu Univ.) (2000)

Contributions of diffusional limitation, photoinhibition and photorespiration to midday depression of photosynthesis in Arisaema heterophyllum in natural high light, Plant, Cell & Environ., 23, 235-250

Nagahama, T., Nakane, H., Ninomiya, M. (*1), Ogawa, H., Fukui, Y. (*2) (*1 Global Environ.Forum, *2 Nagoya Univ.) (2000)

Ground-Based Millimeter-Wave Observations of Ozone in the Upper Stratosphere and Mesosphere at Tsukuba and Nagoya, Adv. Space Res., 26, 1017-1020

Nakane, H. (2000)

Long and short term variability in the dynamical attributes of the Arctic polar vortex and its effect on ozone, SPARC Newsl

Nakano, T. (*1), Kasasaku, K. (*2), Minari, T. (*2), Satake, K., Yokoo, Y. (*1), Yamanaka, M. (*1), Ohde, S. (*3) (*1 Univ. Tsukuba ,*2 Kagoshima Pref. Inst. Environ. Sci., *3 Ryukyu Univ.) (2000)

Geochemical Characteristics of Wet Precipitation on the Deep-Forest, Mountainous Island of Yakushima, Southern Japan: Sr Isotopic Signature of Plant-Derived Ca in Rain, Global Environ. Res., 4(1), 39-48

Nakayama, T. (*1), Kawachi, M., Inouye, I. (*1) (*1 Univ. Tsukuba) (2000)

Taxonomy and the phylogenetic position of a new prasinophycean alga, Crustomastix didyma gen. & sp. nov. (Chlorophyta), Phycol., 39(4), 337-348

Niki, T. (*1), Kunugi, M., Otsuki, A. (*1) (*1 Tokyo Univ. Fish.) (2000)

DMSP-lyase activity in five marine phytoplankton species: its potential importance in DMS production, Marine Biol., 136, 759-764

Nishikawa, M., Hao, Q. (*1), Morita, M. (*1 Natl. Res. Cent. Environ. Anal. & Meas.) (2000)

Preparation and Evaluation of Certified Reference Materials for Asian Mineral Dust, Global Environ. Res., 4(1), 103-113

Nishikawa, M., Mori, I., Morita, M., Hao, Q. (*1), Koyanagi, H. (*2), Haraguchi, K. (*2) (*1 China-Jpn. Friendship Cent. Environ. Prot., *2 C-JFCEP Team Jpn. Int. Coop. Agency)

(2000)

Characteristics of Sand Storm Dust Sampled at an Originating Desert - Case of the Taklamakan Desert-, J. Aerosol Sci., 31(Suppl.1), 755-756

- Nishimura, A. (*1), Tamaoki, M., Sakamoto, T. (*2), Matsuoka, M. (*1) (*1 Nagoya Univ., *2 Univ. Tsukuba) (2000)
 - Over-expression of tobacco knotted1-type class1 homeobox genes alters various leaf morphology, Plant Cell Physiol., 41(5), 583-590
- Nishimura, S. (*1), Itoh, K. (*1), Tang, Y., Koizumi, H. (*2) (*1 Natl. Inst. Agro-Environ. Sci., *2 Gifu Univ.) (2000)

Difference in diurnal courses of microclimate and gas exchange on rice (Oryza sativa L.) leaves with various orientations in a paddy field., J. JASS, 16(2), 156-162

Nishimura, S. (*1), Tang, Y., Itoh, K. (*1), Koizumi, H. (*2) (*1 Natl. Inst. Agro-Environ. Sci., *2 Gifu Univ.) (2000)

Photosynthetic Light-use Efficiency in Rice (Oryza sativa L.) Leaf under Light with Fluctuatuing Intensities at Two Different Ambient Humidities, Plant Prod. Sci., 3(2), 79-83

Noda, N. (*1), Ikuta, H. (*2), Ebie, Y. (*2), Hirata, A. (*1),

Tsuneda, S. (*1), Matsumura, M. (*2), Sumino, T. (*3),

Inamori, Y. (*1 Waseda Univ., *2 Univ. Tsukuba, *3 Hitachi Plant Eng. & Constr. Co., Ltd.) (2000)

Rapid quantification and in situ detection of nitrifying bacteria in biofilms by monoclonal antibody method, Water Sci. & Technol., 41(4-5), 301-308

Nohara, K., Fujimaki, H., Tsukumo, S., Ushio, H., Miyabara, Y., Kijima, M., Tohyama, C., Yonemoto, J. (2000)

The effects of perinatal exposure to low doses of 2,3,7,8tetrachlorodibenzo-p-dioxin on immune organs in rats, Toxicol., 154, 123-133

Nohara, K., Ushio, H., Tsukumo, S. (*1), Kobayashi, T., Kijima, M. (*1), Tohyama C., Fujimaki H. (*1 CREST) (2000)

Alterations of thymocyte development, thymic emigrants and peripheral T cell population in rats exposed to 2,3,7,8tetrachlorodibenzo-p-dioxin, Toxicol., 145, 227-235

Nozaki, H. (*1), Misawa, K. (*1), Kajita, T. (*1), Kato, M. (*1), Nohara, S., Watanabe, M. M. (*1 Univ. Tokyo) (2000)

Origin and Evolution of the *Colonial Volvocales* (*Chlorophyceae*) as inferred from Multiple, Chloroplast Gene Sequences, *Mol. Phylogenetics & Evol.*, **17(2)**, 256-268

Numata, S. (*1), Kachi, N. (*1), Okuda, T., Manokaran, N. (*2) (*1 Tokyo Metrop. Univ., *2 Forest Res. Inst. Malaysia) (2000)

Leaf Damage and Traits of Dipterocarp Seedlings in a Lowland Rain Forest in Peninsular Malaysia, *Trop.*, **9(4)**, 237-243

Ohsako, S., Miyabara, Y., Nishimura, N., Kurosawa, S., Sakaue, M., Ishimura, R., Sato, M., Takeda, K., Aoki, Y., Sone, H., *et al.* (2001)

Maternal Exposure to a low dose of 2,3,7,8-tetrachlorodibenzo*p*-dioxin (TCDD) suppressed the development of reproductive organs of male rats: dose-dependent increase of mRNA levels of 5alpha-reductase type 2 in contrast to decrease of androgen receptor in the pubertal ventral prostate, *Toxicol. Sci.*, **60(1)**, 132-143

Okino, S. (*1), Iwasaki, K., Yagi, O., Tanaka, H. (*1) (*1 Univ. Tsukuba) (2000)

Development of a biological mercury removal-recovery system, *Biotechnol. Lett.*, **22**, 783-788

Omasa, K. (*1), Tobe, K., Hosomi, M. (*2), Kobayashi, M. (*2)

(*1 Univ. Tokyo, *2 Tokyo Univ. Agric. & Technol.) (2000) Absorption of ozone and seven organic pollutants by Populus nigra and Camellia sasanqua, *Environ. Sci. Technol.*, 34, 2498-2500

Onaya, H., Itai, Y. (*1), Yoshioka, H., Doy, M. (*2), Mitsumori, F. (*1 Univ. Tsukuba, *2 Tsukuba Med. Cent.) (2000)

Peliosis hepatis and neoplastic/dysplastic lesions in aged male Long-Evans Cinnamon rats: MR imaging with pathologic correlation, *Magn. Resonance Imaging*, **18**, 143-150

Ono, M. (2000)

Assessment of Exposure to Ultraviolet Radiation within a Lifetime, *Environ. Sci.*, **7**(4), 281-294

Oshima, G. (*1), Kunimoto, M., Nakagawa, Y. (*1) (*1 Kitasato Univ.) (2000)

Appearance of Extracellular Glutathione Peroxidase (eGPx) in the Ascite Fluid of Casein-Elicited Rats, *Biol. Pharm. Bull.*, **23(5)**, 532-536

```
Otomo, J. (*1), Oshima, Y. (*1), Takami, A., Koda, S. (*1) (*1
Univ. Tokyo) (2000)
```

KrF Excimer Laser-induced Ozone Formation in Supercritical Carbon Dioxide, J. Phys. Chem. A, **104**, 3332-3340

```
Otsuka, S. (*1), Suda, S. (*2), Li, R. (*3), Matsumoto, S. (*1),
```

Watanabe, M. M. (*1 Univ. Tokyo, *2 Global Environ. Forum, *3 Univ. Tsukuba) (2000)

Morphological variability of colonies of Microcystis morphospecies in culture, J. Gen. Appl. Microbiol., 46, 39-50

Pinandito, M. (*1), Rosananto, I. (*1), Hidayat, I. (*1), Sugondo,

S. (*1), Asiati, S. (*2), Pranowo, A. (*2), Matsui, I., Sugimoto, N. (*1 LIPI, *2 LAPAN) (2000)

Mie Scattering Lidar Observation of Aerosol Vertical Profiles in Jakarta, Indonesia, *Environ.Sci.*, **13(2)**, 205-216

Plaistow, S. J. (*1), Tsubaki, Y. (*1 Univ. De Bourgogne) (2000) A selective trade-off for territoriality and non-territoriality in the polymorphic damselfly *Mnais costalis*, *Proc. R. Soc. Lond. B*, 267, 969-975

Rana, A., Morita, T. (2000)

Scenarios for greenhouse gas emission mitigation: a review of modeling of strategies and policies in integrated assessment models, *Environ. Econ. Policy Stud.*, **3(2)**, 267-289

Saito, T. (*1), Yokouchi, Y., Kawamura, K. (*1) (*1 Hokkaido Univ.) (2000)

Distributions of C2-C6 hydrocarbons over the western North Pacific and eastern Indian Ocean, *Atmos. Environ.*, **34**, 4373-4381

Sakamoto, T. (*1), Nishimura, A. (*2), Tamaoki, M., Kuba, M. (*2), Tanaka, H. (*3), Iwahori, S. (*1), Matsuoka, M. (*2) (*1 Univ. Tsukuba, *2 Nagoya Univ., *3 Natl. Inst. Agrobiol. Resour.) (1999)

- The conserved KNOX domain mediates specificity of tobacco KNOTTEDI-type homeodomain proteins, *Plant Cell*, **11**, 1419-1431
- Sasaki, H. (*1), Jonasson, F. (*2), Kojima, M. (*1), Katoh, N.

(*3), Ono, M., Takahashi, N. (*1), Sasaki, K. (*1), The Reykjavik Eye Study Group (*1 Kanazawa Med. Univ., *2

Univ. Iceland, *3 Tokyo Women's Med. Sch.) (2000)

The Reykjavik Eye Study-Prevalence of Lens Opacification with Reference to Identical Japanese Studies, *Ophthalmol.*, (214), 412-420

Sasaki, H. (*1), Shui, Y. B. (*1), Kojima, M. (*1), Chew, S. J.

- (*2), Ono, M., Katoh, N. (*3), Cheng, H. (*2), Takahashi, N.
- (*1), Sasaki, K. (*1) (*1 Kanazawa Med. Univ., *2 Singapore Eye Res. Inst., *3 Tokyo Wemen's Coll.) (2001)

Characteristics of Cataracts in the Chinese Singaporean, J. Epidemiol., **11(1)**, 16-23

Satake, K. (2000)

Iron accumulation on the cell wall of the aquatic moss *Drepanocladus fluitans* in an acid lake at pH 3.4-3.8, *Hydrobiologia*, **433**, 25-30

Satake, K. (2000)

Overview of the acid deposition problem, *Global Environ. Res.*, **4(1)**, 1-2.

Sato, H. (*1), Sagai, M. (*2), Suzuki, K. T. (*1), Aoki, Y. (*1 Chiba Univ., *2 Aomori Univ. Health & Welfare) (1999)

Identification, by cDNA microarray, of A-raf and proliferating cell nuclear antigen as genes induced in rat lung by exposure to diesel exhaust, *Res. Commun. Mol. Pathol. & Pharm.*, **105(1&2)**, 77-86

Sato, H. (*1), Sone, H., Sagai, M. (*2), Suzuki, K. T. (*1), Aoki,

Y. (*1 Chiba Univ., *2 Aomori Univ. Health & Welfare) (2000) Increase in mutation frequency in lung of Big Blue rat by exposure to diesel exhaust, *Carcinog.*, 21(4), 653-661

Sato, S. (*1), Doi, T., Sato, J. (*1) (*1 Meiji Univ.) (2000) Atmospheric Concentration of ²¹⁰Pb at Beijing and Chengdu, the People's Republic of China, *Radioisot.*, **49**(**9**), 439-446

Satoh, M., Naganuma, A. (*1), Imura, N. (*2) (*1 Tohoku Univ., *2 Kitasato Univ.) (2000)

Modulation of adriamycin toxicity by tissue-specific induction of metallothionein synthesis in mice, *Life Sci.*, **67**, 627-634

Satoh, M., Shimada, A. (*1), Zhang, B., Tohyama, C. (*1 Tottori Univ.) (2000)

Renal Toxicity Caused by Cisplatinum in Glutathione-Depleted Metallothionein-Null Mice, *Biochem. Pharmacol.*, **60**, 1729-1734 Schlesinger, M. E. (*1), Malyshev, S. (*1), Rozanov, E. V. (*1), Yang, F. (*1), Andronova, N. G. (*1), Vries, B. D. (*2), Grubler, A. (*3), Jiang, K., Masui, T., Morita, T. *et al.* (*1 Univ. Illinois at Urbana-Champaign, *2 Natl. Inst. Public Health & Environ., *3 Int. Inst. Appl. Syst. Anal.) (2000)

Geographical Distributions of Temperature Change for Scenarios of Greenhouse Gas and Sulfur Dioxide Emissions, *Technol. Forecasting & Soc. Change*, **65**, 167-193

Seo, S. (*1), Okamoto, M. (*2), Iwai, T. (*1), Iwano, M. (*3), Fukui, K. (*4), Isogai, A. (*3), Nagajima, N., Ohashi, Y. (*1) (*1 Natl. Inst. Agrobiol. Resour., *2 TOAGOSEI Corp., *3 Nara Inst. Sci. & Technol., *4 Hokuriku Natl. Agric. Exp. Stn.) (2000)

Reduced levels of chloroplast FtsH protein in tobacco mosaic virus-infected tobacco leaves accelerate the hypersensitive reaction, *The Plant Cell*, **12**, 917-932

Shi, F. X. (*1), Mochida, K. (*2), Ogura, A. (*2), Matsuda, J. (*2), Suzuki, O. (*2), Watanabe, G. (*1), Hutz, R. J. (*3), Tsonis,

C. G. (*4), Suzuki, A. K., Taya, K. (*1) (*1 Tokyo Univ. Agric. & Technol., *2 Natl. Inst. Infect. Dis., *3 Univ. Wisconsin-

Milwaukee, *4 Biotech Aust.) (2000)

Follicle Selection in Cyclic Guinea Pigs with Active Immunization Against Inhibin -Subunit, *Life Sci.*, **66(25)**, 2489-2497

Shi, F. X. (*1), Mochida, K. (*2), Suzuki, O. (*2), Matsuda, J. (*2), Ogura, A. (*2), Ozawa, M. (*3), Watanabe, G. (*1), Suzuki, A. K., Taya, K. (*1) (*1 Gifu Univ., *2 Natl. Inst. Infect.

Dis., *3 Tokyo Univ. Agric. & Technol.) (2000)

Ovarian Localization of Immunoglobulin G and Inhibin -Subunit in Guinea Pigs after Passive Immunization against the Inhibin -Subunit, J. Reprod. & Dev., **46**(**5**), 293-299

Shi, F. X. (*1), Mochida, K. (*2), Suzuki, O. (*2), Matsuda, J.

(*2), Ogura, A. (*2), Tsonis, C. G. (*3), Watanabe, G. (*1),

Suzuki, A. K., Taya, K. (*1) (*1 Tokyo Univ. Agric. & Technol.,

*2 Natl. Inst. Infect. Dis., *3 Biotech Aust., Pty Ltd.) (2000) Development of Embryos in Superovulated Guinea Pigs following Active Immunization against the Inhibin -Subunit, *Endocrine J.*, **47**, 451-459

Shibata, Y., Tanaka, A., Yoneda, M., Uehiro, T., Kawai, T., Morita, M., Kobayashi, K. (*1) (*1 Univ. Tokyo) (2000)

²⁶Al/¹⁰Be method for dating of sediment core samples from Lake Baikal, *Nucl. Instrum. & Methods in Phys. Res.*, B172, 827-831

Shimba, S. (*1), Hayashi, M. (*1), Sone, H., Yonemoto, J., Tezuka, M. (*1) (*1 Nihon Univ.) (2000)

2,3,7,8-Tetrachlorodibenzo-*p*-dioxin (TCDD) Induces Binding of a 50 kDa Protein on the 3' Untranslated Region of Urokinase-Type Plasminogen Activator mRNA, *Biochem. & Biophys. Res. Commun.*, **271**, 441-448

Shimizu, A., Sugimoto, N., Matsui, I. (2001)

Climatology of cloud distribution and backscattering coefficients of aerosols observed by the compact Mie-scattering lider at Tsukuba, Japan, *Proc. SPIE*, **4153**, 143-150

Shimohara, T. (*1), Oishi, O. (*1), Utsunomiya, A. (*1), Mukai,

H., Hatakeyama, S. (Shiro), Eun-Suk, J. (*2), Uno, I. (*3),

Murano, K. (*1 Fukuoka Inst. Health & Environ. Sci., *2 Kyungpook Natl. Univ., *3 Kyushu Univ.) (2001)

Characterization of atmospheric air pollutants at two sites in northern Kyushu, Japan-chemical form, and chemical reaction, *Atmos. Environ.*, **35**, 667-681

Shimura, J., Shimizu, H., Tsuruwaka, K., Moritani, Y., Miyazaki, K. (*1), Tsugita, A. (*1), Watanabe, M. M. (*1 Proteomics Inst.) (2000)

Bacteriology Insight Orienting System (BIOS), *CODATA KOREA*, **1**, 9-27

Sugata, S. (2000)

Time Threshold Diagnostics: A Mixed Lagrangian-Eulerian Method for Describing Global Tracer Transport, *J. Meteorol. Soc. Jpn.*, **78**(**3**), 259-277

Sugimoto, N. (2000)

Two-Color Dual-Polarization Pulsed Bistatic Lidar for Measuring Water Cloud Droplet Size, *Opt. Rev.*, **7(3)**, 235-240.

Sugimoto, N., Matsui, I., Liu, Z., Shimizu, A., Tamamushi, I. (*1), Asai, K. (*1) (*1 Tohoku Inst. Technol.) (2000)

Observation of Aerosols and Clouds Using a Two-Wavelength Polarization Lidar during the Nauru99 Experiment, *Sea & Sky*, **76(2)**, 93-98

Sugimoto, N., Matsui, I., Shimizu, A., Pinandito, M. (*1), Sugondo, S. (*1) (*1 LIPI) (2000)

Climatological characteristics of cloud distribution and planetary boundary layer structure in Jakarta, Indonesia revealed by lidar observation, *Geophys. Res. Lett.*, **27**(18), 2909-2912

Sugita, T., Kondo, Y. (*1), Koike, M. (*1), Kanada, M. (*1), Toriyama, N. (*1), Nakajima, H., Deshler, T. (*2), Imasu, R. (*3) (*1 Nagoya Univ., *2 Univ. Wyoming, *3 Natl. Inst. Resour. & Environ.) (1999)

Balloon-borne optical counter for in situ aerosol measurements, J. Atmos. Chem., **32**, 183-204

Suliman, F. E. O. (*1), Soma, Y. (*1 Sultan Qaboos Univ.) (2000)

The determination of carbonyl compounds in air using a robotic sampling preparation system integrated to a gas chromatograph with a nitrogen-phosphorus detector, *J. Environ. Monit.*, **2**, 470-475

Sym, S. D. (*1), Kawachi, M. (*1 Univ. Witwatersrand) (2000) Ultrastructure of Calyptrosphaera radiata, sp. nov. (Prymnesiophyceae, Haptophyta), Eur. J. Phycol., 35, 283-293

Sym, S. D.(*1), Kawachi, M., Inouye, I. (*2) (*1 Univ. Witwatersrand, *2 Univ. Tsukuba) (2000)

Diversity of swimming behavior in *Pyramimonas* (*Prasinophyceae*), *Phycol. Res.*, **48**(**3**), 149-154

Tada, M. (1999)

Effects of insecticide, fenobucarb on the benthic macroinvertebrates in model streams, *ACTA HYDROBIOL. SINICA*, **23** (suppl.), 122-131

Tada, M., Hatakeyama, S. (Shigehisa) (2000)

Chronic Effects of an Insecticide, Fenobucarb, on the Larvae of Two Mayflies, *Epeorus latifolium* and *Baetis thermicus*, in Model Streams, *Ecotoxicology*, **9**, 187-195

Takamura, N., Shen Y. (*1), Xie, P. (*1) (*1 Chin. Acad. Sci.) (2000)

Species richness of Protozoa in Japanese lakes, *Limnol.*, **1(2)**, 91-106

Takemura, T. (*1), Okamoto, H. (*2), Maruyama, Y. (*1), Numaguti, A. (*3), Higurashi, A., Nakajima, T. (*1) (*1 Univ.

Tokyo, *2 Commun. Res. Lab., *3 Hokkaido Univ.) (2000) Global three-dimensional simulation of aerosol optical thickness distribution of various origins, *J. Geophys. Res.*, 105(D14), 17853-17873

Takenaka, A. (2000)

Shoot growth responses to light microenvironment and correlative inhibition in tree seedlings under a forest canopy, *Tree Physiol.*, **20**, 987-991

Takeuchi, Y. (*1), Iida, Y. (*1), Nakajima, N., Nikaido, O. (*2)

(*1 Hokkaido Tokai Univ., *2 Kanazawa Univ.) (2000) Formation of DNA lesions in cucumber cotyledons exposed to solar UV radiation, *Environ. Sci.*, **13(3)**, 351-355

Takizawa, K. (*1), Takami, A., Koda, S. (*1) (*1 Univ. Tokyo) (2000)

Decay Kinetics of $N(^{2}P \text{ or } ^{2}D)+N_{2}(X^{1} g^{+},v^{"})$ in Low Temperature Solid Nitrogen, *J. Phys. Chem. A*, **104**, 3693-3697

Tanaka, A., Doi, T., Uehiro, T. (2000)

Uranium isotope ratios in the environmental samples collected after a criticality accident in the uranium conversion facilities of JCO, *J. Environ. Radioact.*, **50**, 151-160

Tanaka, A., Yonada, M., Uchida, M. (*1), Uchiro, T., Shibata, Y., Morita, M. (*1 JAMSTEC) (2000)

Recent advances in ¹⁴C measurement at NIES-TERRA, Nuclear Instrum. & Methods Phys. Res. B, **172**, 107-111

Taneda, S. (*1), Hayashi, H. (*2), Sakata, M. (*2), Yoshino, S.

(*3), Suzuki, A. K., Sagai, M. (*4), Mori, Y. (*1 Dep. Immunol.

& Microbiol., *2 Health Sci. Univ. Hokkaido, *3 Kobe Pharm.

Univ., *4 Aomori Univ. Health & Welfare) (2000)

Anti-estrogenic Activity of Diesel Exhaust Particles, *Biol. Pharm. Bull.*, **23(12)**, 1477-1480

Tang, Y., Liang, N. (2000)

Characterization of the photosynthetic induction response in a populus species with stomata barely responding to light changes, *Tree Physiol.*, **20**, 969-976

Terazono, A., Moriguchi, Y., Sakai, S. (*1), Takatsuki, H. (*1) (*1 Kyoto Univ.) (2000)

Environmental impact assessment of sprayed-on asbestos in buildings, J. Mater. Cycles & Waste Manage., **2**, 80-88

Tobe, K., Li, X. (*1), Omasa, K. (*2) (*1 Chin. Acad. Sci., *2 Univ. Tokyo) (2000)

Seed germination and radicle growth of a halophyte, *Kalidium caspicum* (*Chenopodiaceae*), *Ann. Bot.*, **85**, 391-396

Tobe, K., Li, X.(*1), Omasa, K. (*2) (*1 Chin. Acad. Sci., *2 Univ. Tokyo) (2000)

Effects of sodium chloride on seed germination and growth of two Chinese desert shrubs, Haloxylon ammodendron and *H. persicum (Chenopodiaceae), Aust. J. Bot.*, **48**, 455-460

Tobe, K., Zhang, L. (*1), Omasa, K. (*2) (*1 Chin. Acad. Sci., *2 Univ. Tokyo) (1999)

Effects of NaCl on seed germination of five nonhalophytic species from a Chinese desert environment, *Seed Sci. & Technol.*, **27**, 851-863

Tohjima, Y. (2000)

Method for measuring changes in the atmospheric O_2/N_2 ratio by a gas chromatogragh equipped with a thermal conductivity detector, *J. Geophys. Res.*, **105(D11)**, 14575-14584 Tohjima, Y., Mukai, H., Maksyutov, S., Takahashi, Y., Machida, T., Katsumoto, M., Fujinuma, Y. (2000)

Variations in atmospheric nitrous oxide observed at Hateruma monitoring station, *Chemosphere-Global Change Sci.*, **2**, 435-443

Tsutsumi, O. (*1), Momoeda, M., Takai, Y., Ono, M., Taketani, Y. (*1 Univ. Tokyo) (2000)

Breast-fed infants, possibly exposed to dioxins in milk, have unexpectedly lower incidence of endometriosis in adult life, *Int. J. Gynecol. Obstet.*, **68**, 151-153

Turoczy, N. J. (*1), Laurenson, L. J. B. (*1), Allinson, G. (*1), Nishikawa, M., Lambert, D. F. (*1), Smith, C. (*1), Cottier, J.

P. E. (*1), Irvine, S. B. (*1), Stagnitti, F. (*1) (*1 Deakin Univ.) (2000)

Observations on Metal Concentrations in Three Species of Shark (*Deania calcea, Centroscymnus crepidater,* and *Centroscymnus owstoni*) from Southeastern Australian Waters, J. Agric. & Food Chem., **48**, 4357-4364

Uchida, M. (*1), Shibata, Y., Kawamura, K. (*2), Yoneda, M., Mukai, H., Tanaka, A., Uehiro, T., Morita, M. (*1 JAMSTEC, *2 Hokkaido Univ.) (2000)

Isolation of individual fatty acids in sediments using preparative capillary gas chromatography (PCGC) for radiocarbon analysis at NIES-TERRA, *Nuclear Instrum. & Methods Phys. Res.*, **B172**, 583-588

Uchara, K., Murakami, S. (*1), Oikawa, S. (*2), Wakamatsu, S. (*1 Tokyo Univ., *2 Shimizu Constr. Co., Ltd.) (2000)

Wind tunnel experiments on how thermal stratification affects flow in and above urban street canyons, *Atmos. Environ.*, **34(10)**, 1553-1562

Umezu, T. (2000)

Behavioral Effects of Plant-Derived Essential Oils in the Geller Type Conflict Test in Mice, *Jpn. J. Pharmacol.*, **83**, 150-153

Uno, I. (*1), Jang, E. -S. (*1), Shimohara, T. (*2), Oishi, O.

(*2), Utsunomiya, A. (*2), Hatakeyama, S. (Shiro), Murano,

K., Tang, X. (*3), Kim, Y. P. (*4) (*1 Kyushu Univ., *2 Fukuoka

Inst. Health & Environ. Sci., *3 Peking Univ., *4 Korea Inst. Sci. & Technol.) (2000)

Wintertime Intermittent Transboundary Air Pollution over East Asia Simulated by a Long-Range Transport Model, *Global Environ. Res.*, **4(1)**, 3-12

Uno, S. (*1), Shiraishi, H., Hatakeyama, S. (Shigehisa), Otsuki,

A. (*1), Koyama, J. (*2) (*1 Tokyo Univ. Fish., *2 Natl. Res. Inst. Fish. & Environ. Inland Sea) (2001)

Accumulative Characteristics of Pesticide Residues in Organs of Bivalves (*Anodonta woodiana* and *Corbicula leana*) Under Natural Conditions, *Arch. Environ. Contam. Toxicol.*, **40**, 35-47

Wang, Q. (*1), Sakamoto, K. (*2), Maruyama, T. (*3), Mizoguchi, T. (*4), Luo, R. (*5), Kamide, M. (*6), Arai, T. (*1), Hatakeyama, S. (Shiro) (*1 Int. Good neighborhood Assoc., *2 Saitama Univ., *3 Hokkaido Found. Promot. Sci. & Ind. Technol., *4 Bukkyo Univ., *5 Chongqing Inst. Environ. Sci., *6 Hokkaido Ind. Res. Inst.) (2000)

Coal Biomass Briquetting Process as an Emission Control Technique for Acid-Rain Precursors in Chongqing, China, *Global Environ. Res.*, **4**(1), 95-102

Watanabe, M. M., Mayama, S. (*1), Hiroki, M., Nozaki, H. (*2) (*1 Tokyo Gakugei Univ., *2 Univ. Tokyo) (2000)

Biomass, species composition and diversity of epipelic algae in mire pools, *Hydrobiol.*, **421**, 91-102 Xie, P. (*1), Huang, X. (*1), Takamura, N. (*1 Chin. Acad. Sci.) (1999)

Changes of Leptodora kindti abundance (1957-1996) in a planktivorous fishes-dominated subtropical Chinese lake (Lake Donghu), *Arch. Hydrobiol.*, **147**, 351-372

Yamada, T. (1), Okuda, T., Abudullah, M. (2), Awang, M. (2), Furukawa, A. (3) (*1 Kumamoto Pref. Univ, *2 Univ. Putra Malaysia, *3 Nara Women's Univ.) (2000)

The leaf development process and its significance for reducing self-shading of a tropical pioneer tree species, *Oecol.*, **125**, 476-482

Yamagata, Y., Alexandrov, G. A. (*1) (*1 Global Environ. Forum) (2001)

Would forestation alleviate the burden of emission reduction? An assessment of the future carbon sink from ARD activities, *Climate Policy*, **1**(1), 27-40

Yamaji, K. (*1), Fujino, J., Osada, K. (*2) (*1 Univ. Tokyo, *2 JKL Co., Ltd) (2000)

Global energy system to maintain atmospheric CO₂ concentration at 550 ppm, *Environ. Econ. Policy Stud.*, **3(2)**, 159-171

Yamamoto, H. (*1), Yamaji, K. (*2), Fujino, J. (*1 CRIEPI, *2 Univ. Tokyo) (2000)

Scenario analysis of bioenergy resources and CO₂ emissions with a global land use and energy model, *Appl. Energy*, **66**, 325-337

Yamamoto, T., Yasuhara, A., Shiraishi, H., Nakasugi, O. (2001) Bisphenol A in hazardous waste landfill leachates, *Chemosphere*, 42, 415-418

Yamano, H., Kayanne, H. (*1), Yonekura, N (*1), Kudo, K.

(*2) (*1 Univ. Tokyo, *2 Jpn. Mar. Sci. & Technol. Cent.) (2000) 21-year changes of backreef coral distribution: causes and significance, *J. Coastal Res.*, **16**(1), 99-110

Yamano, H., Kayanne, H. (*1), Yonekura, N. (*1) (*1 Univ. Tokyo) (2001)

Anatomy of a modern coral reef flat: a recorder of storms and uplift in the late Holocene, *J. Sediment. Res. Sec. B*, **71(2)**, 295-304

Yamano, H., Miyajima, T. (*1), Koike, I. (*1) (*1 Univ. Tokyo) (2000)

Importance of foraminifera for the formation and maintenance of a coral sand cay: Green Island, Australia, *Coral Reefs*, **19**, 51-58

Yanagi, M. (*1), Munesue, Y. (*2), Kawashima, Y. (*1 Inst. Energy Econ., *2 Tokyo Inst. Technol.) (2001)

Equity rules for burden sharing in the mitigation process of climate change, *Environ. Eng. & Policy*, **2(3)**, 105-111

Yoneda, M., Kitagawa, H. (*1), Plicht, J. (*2), Uchida, M. (*3),

Tanaka, A., Uchiro, T., Shibata, Y., Morita, M., Ohno, T. (*4) (*1 Nagoya Univ., *2 Univ. Groningen, *3 Hokkaido Univ., *4 Kyoto Univ.) (2000)

Pre-bomb marine reservoir ages in the western north Pacific: Preliminary result on Kyoto University collection, *Nucl. Instrum. & Methods in Phys. Res.*, **B172**, 377-381

Yoneda, M., Tanaka, A., Shibata, Y., Uehiro, T., Morita, M., Uchida, M. (*1), Yoshinaga, J. (*2) (*1 JAMSTEC, *2 Univ. Tokyo) (2000)

Radiocarbon dating and isotopic dietary reconstruction on an early Jomon population excavated from the rockselter site of Tochibara, Nagano, Japan., *Anthropol. Sci.*, **108**, 115

Yoneda, M., Umezaki, M. (*1), Yoshinaga, J. (*1) (*1 Univ. Tokyo) (2000)

Dietary habits recorded on proteins: Isotope analysis and carnivorousness, *Anthropol. Sci.*, **108**, 75

Yonemoto, J. (2000)

The Effects of Dioxin on Reproduction and Development, *Ind. Health*, **38**, 259-268

Yoshinaga, J. (*1), Nakama, A., Morita, M., Edmonds, J. S.

(*2) (*1 Univ. Tokyo, *2 West. Aust. Marine Res. Lab.) (2000) Fish otolith reference material for quality assurance of chemical analyses, *Mar. Chem.*, **69**, 91-97

You, S. (*1), Takahashi, K. (*1 Tokyo Inst. Technol.) (2001) Studies on Adaptation to Climate Change Impact on Agriculture, *Environ. Sci.*, **14**(1), 77-90

Zils, R., Inomata, S., Imamura, T., Miyoshi, A. (*1), Washida, N. (*1 Univ. Tokyo) (2001)

Determination of the Equilibrium Constant and Thermodynamic Parameters for the Reaction of Pentadienyl Radicals with O₂, J. Phys. Chem. A, **105(8)**, 1277-1282

Aoki	Y	Konta.	F. ((*1)	(*1	Natl.	Sci.	Mus.)	(2000)
110111	,	INCHICUL		(-)	(•		Der.	1,1,1,0,0,0,0,0,0,0,0,0,0,0,0,0,0,0,0,0	(=000)

Sustainable planning of Japanese landscape based on the appreciation of western visitors in Edo and Meiji era, *Proc. 10th IFLA East. Reg. Conf. 2000*, 85-92

Hayashida, S. (*1), Saitoh, N. (*1), Horikawa, M. (*1),

Amemiya, Y. (*1), Brogniez, C. (*2), Deshler, T. (*3), Sasano,

Y. (*1 Nara Women's Univ., *2 Univ. Sci. & Technol. de Lille, *3 Univ. Wyoming) (2001)

Stratospheric Background Aerosols and Polar Stratospheric Clouds Observed with Satellite Sensors –Inference of particle composition and sulfate amount –, *Proc. SPIE*, **4150**, 76-86

Kim, J-H. (*1), Nishimura, O. (*1), Xu, K-Q., Yamada, K. (*1),

Sudo, R. (*1) (*1 Tohoku Univ.) (2000)

Protozoan Populations in Sequencing Batch Reactor Used for Swine Wastewater Treatment –A Case Study in Pilot Plant Experiment, *Proc. 2nd Int. Symp. Sequencing Batch React. Technol.*, **1**, 30-37

Kuze, A. (*1), Nakajima, H., Tanii, J. (*1), Sasano, Y. (*1 NEC Corp.) (2000)

Conceptual Design on Solar Occultation FTS for Inclined-orbit Satellite (SOFIS) on GCOM-A1, *Proc. SPIE*, **4131**, 305-314

Matsumoto, Y. (2001)

Assessing the Exposure to Air Pollutants and Higher Temperature in Japan, *Proc. 8th U. S.-Jpn. Workshop Global Change: Health & Environ.*, 41-42

Matsumoto, Y., Wallace, L. (*1) (*1 EPA) (2001)

Exposure Monitoring and Modeling, *Proc. 8th U. S.-Jpn. Workshop Global Change: Health & Environ.*, 9-12

Nakajima, H., Kuze, A. (*1), Sugita, T., Yokota, T., Sasano, Y. (*1 NEC Corp.) (2001)

Solar-Occultation FTS for Inclined-orbit Satellite (SOFIS): Scientific requirements and current status of development, *Proc. SPIE*, **4150**, 165-173

Nakajima, H., Lefevre, L. (*1), Yokota, T., Sasano, Y. (*1 CNRS) (2000)

Improved description of PSCs in three-dimensional model (REPROBUS): Application to ILAS data, *10th Symp. Atomos. Chem.*, 52-56

Nakajima, H., Terao, Y. (*1), Sugita, T., Sasano, Y. (*1 Tsukuba Univ.) (2000)

Current Status of ILAS-II (Improved Limb Atmospheric Spectrometer-II) Onboard the ADEOS-II Satellite to be Launched in 2001, and Results from ILAS Measurements on Ozone Depletion in 1996/1997 Winter in the Northern Hemisphere, *Proc. SOLVE-THESEO 2000 Sci. Meet.*, 75-76

Nakayama, T. (2000)

Relationship between gas transfer and increased surface-area, Proc. 5th Int. Symp. Stratified Flows Vol. 2 (Lawrence G. A., Pieters R., Yonemitsu N. eds., Univ. Br. Columbia, 1267p.), 1091-1096

Nakayama, T. (2000)

Relationship of air and water coherent structures in wind water waves, *Proc. 4th Int. Conf. Hydrodyn. -Hydrodynamics IV Theory and Applications (Goka Y., Ikehata M., Suzuki K. eds., ICHD*, 975p.), 791-796

Sasano, Y., Yokota, T., Nakajima, H., Sugita, T., Kanzawa, H. (2001)

ILAS-II instrument and data processing system for stratospheric ozone layer monitoring, *Proc. SPIE*, **4150**, 106-114

Schulz, A. (*1), Rex, M. (*1), Harris, N. R. P. (*2), Braathen, G. O. (*3), Kyro, E. (*4), Reimer, E. (*5), Alfier, R. (*5), Kilbane-Dawe, I. (*2), Allaart, M. (*6), Nakane, H. *et al.* (*1 Alfred Wegener Inst., *2 Eur.Ozone Res. Coord. Unit,*3 NILU, *4 Sodankyla Meteorol. Obs., *5 Meteorol. Inst., *6 KNMI) (2000)

Ozone Loss Rates Determined with Match: Arctic Winters 1997/98 and 1998/99, *Stratos. ozone 1999 proc. 5th Eur. symp.*, 448-451

Shibata, Y., Horiguchi, T., Morita, M. (2000)

Organotin Pollution in Marine Environment, *Proc. 2nd JT. Meet. CEST panel UJNR*, 86-98

Sugita, T., Nakajima, H., Yokota, T., Sasano, Y., Kanzawa, H., Park, J. H. (*1), Thomason, L. W. (*1) (*1 NASA) (2000)

ILAS version 4.20 ozone comparison with HALOE, SAGE-II, and ozonesonde measurements, *Proc. 5th Eur. symp.*, 738-741

Sugita, T., Yokota, T., Nakajima, T. (*1), Nakajima, H., Waragai, K. (*2), Suzuki, M. (*3), Matsuzaki, A. (*4), Itou, Y. (*5), Saeki, H. (*5), Sasano, Y. (*1 Univ. Tokyo, *2 Matsushita

Electr. Ind. Co., Ltd., *3 NASDA/EORC, *4 Mie Univ., *5 Fujitsu FIP Corp.) (2001)

Temperature and pressure retrievals from O₂A-band absorption measurements made by ILAS: Retrieval algorithm and error analysis, *Proc. SPIE*, **4150**, 94-105

Terao, Y. (*1), Tanaka, H. L. (*1), Yasunari, T. (*1), Sasano, Y. (*1 Univ. Tsukuba) (2001)

Analysis of chemical perturbation of stratospheric air parcel along the trajectory during the Arctic winter of 1996/1997 using ILAS data, *Proc. SPIE*, **4150**, 31-41

Tobe, K., Miyazaki, N. (*1), Hosomi, M. (*1), Omasa, K. (*2)

(*1 Tokyo Univ. Agric. & Technol., *2 Univ. Tokyo) (2000) Romoval of Nitrogen and Phosphorus from Secondarily Treated Sewage Water by Hydroponic Cultivation of Useful Plants, *Proc. XIV Mem. CIGR World Congr. 2000*

Uemura, N. (*1), Yokota, T., Nakajima, H., Sugita, T., Sasano,

Y., Yoshigahara, C. (*2), Uehara, Y. (*2) (*1 Fujitsu FIP Corp. *2 Fuji Res. Inst. Corp.) (2001)

A Preliminary Study on Data Processing Algorithms for SOFIS, *Proc. SPIE*, **4150**, 174-187

Yokota, T., Sugita, T., Nakajima, H., Sasano, Y. (2000) Study on data retrieval for the SOFIS aboard GCOM-A1, *ASSFTS9*, 58-60

Zvetkova, N. (*1), Yushkov, V. (*1), Dorokhov, V. (*1), Zaitcev,

I. (*1), Nakane, H., Ogawa, T. (*2) (*1 Cent. Aerol. Obs., *2 Univ. Tokyo) (2000)

An Update of Ozone Measurements at Yakutsk station through spring 1999, *Stratos. ozone 1999 proc. 5th Eur. symp.*, 139-142

Apps, M. (*1), Lowell, K. (*2), McMurtrie, R. (*3), Smith, P. (*4), Tate, K. (*5), Yamagata, Y. (*1 North. For. Cent., *2 Univ. Laval, *3 Univ. NSW, *4 IACR-Rothamsted, *5 Manaaki Whenua Landcare Res.) (2000)

International Review of the Implementation Plan for the 1990 Baseline, *Natl. Carbon Account. Syst. Tech. Rep. (Aust. Greenhouse Off. 15p.)*, **11**, 1-15

Birdsey, R. (*1), Cannell, M. (*2), Galinski, W. (*3), Gintings, A. (*4), Hamburg, S. (*5), Jallow, B. (*6), Kirschbaum, M. (*7), Krug, T. (*8), Kurz, W. (*9), Yamagata, Y. *et al.* (*1 U. S. Forest Serv., *2 Int. Terr. Ecol., *3 Silvatica-Res. Consultants, *4 Forest Prod. & Socioeconomic Res. & Dev. Cent., *5 Brown Univ., *6 Dep. Water Resour., *7 CSIRO, *8 Natl. Inst. Space Res., *9 ESSA Technol. Ltd.) (2000)

Afforestation, Reforestation, and Deforestation (ARD) Activities, Land Use, Land-Use Change, and Forestry (Watson R. T., Noble I. R., Bolin B., Ravindranath N. H., Verardo D. J., Dokken D. J. eds., Cambridge Univ. Press, 377p.), 127-178

Harashima, A., Tsuda, R. (*1), Tanaka, Y. (*2), Kimoto, T. (*3), Hagiwara, T. (*4) (*1 Kinki Univ., *2 Tokyo Univ. Fish.,

*3 Res. Int. Oceano-Chem., *4 Global Environ. Forum) (1999) H igh-Resolution Biogeochemical Monitoring for Assessing Environmental and Ecological Changes in the Marginal Seras Using Ferry Boats, Large Marine Ecosystems of the Pacific Rim: Assessment Sustainability and Management (Sherman K., Tang Q. eds., Blackwell Science, 465p.), 363-373

Hatakeyama, S., Sivanesan, S. Urabe, T. (*1) (*1 Tokyo Inst. Technol.) (2000)

Formation Mechanisms of Peroxides in the Reactions of Ozone with Olefins in Air, Oxidants/Acidic Species and Forest Decline in East Asia, Proc. Int. Symp. Nagoya, Jpn. (JST-CREST, 262p.), 47-50

Hede, A. (*1), Kabuto, M. (*1 Univ. Sunshine Coast) (2000) Examples of Regional Noise Situations Western Pacific Region Australia, Guidelines for Community Noise (Berglund B., Lindvall T., Schwela D. H., eds., WHO, 159p.), 135

Kabuto, M. (2000) Examples of Regional Noise Situations Western Pacific Region Japan, Guidelines for Community Noise (Berglund B., Lindvall T., Schwela D. H., eds., WHO, 159p.), 138-141

Kainuma, M., Morita, T., Matsuoka, Y. (*1) (*1 Kyoto Univ.) (2000)

Greenhouse Gas Emission Scenarios, A THREAT TO LIFE (Domoto A., Iwatsuki K., Kawamichi T., McNeely J., eds., Tsukiji Shokan, 162p.), 19-23

Kashiwaya, K. (*1), Tanaka, A., Sakai, H. (*2), Kawai, T. (*1 Kanazawa Univ., *2 Toyama Univ.) (2000)

Paleoclimatic signals printed in Lake Baikal sediments, *Lake* Baikal – A Mirror in Time and Space for understanding Global Change Processes– (Minoura K. ed., Elsevier Sci. B. V., 332p.), 53-70

Katsuno, T. (*1), Uchida, H. (*1), Satsumabayashi, H. (*1), Hatakeyama, S. (Shiro), Murano, K. (*1 Nagano Res. Inst. Health & Pollut.) (2000)

Vertical Distribution of Ozone at Happo-one Mountainside and Estimation of Photochemical Ozone Formation in Urban Areas, Oxidants/Acidic Species and Forest Decline in East Asia, Proc. Int. Symp. Nagoya, Jpn. (JST-CREST, 262p.), 26-29

Kuzumin, M. I. (*1), Williams, D. F. (*2), Kawai, T. (*1

Vinogradov Inst. Geochem., *2 Univ. South Carolina) (2000) Baikal drilling project, Lake Baikal –A Mirror in Time and Space for understanding Global Change Processes– (Minoura K. ed., Elsevier Sci. B. V., 332p.), 1-14

Matsumoto, G. I. (*1), Kosaku, S. (*2), Takamatsu, N. (*3),

Akagi, T. (*2), Kawai, T., Ambe, Y. (*2) (*1 Otsuma Women's

Univ., *2 Tokyo Univ. Agric. & Technol., *3 Toho Univ.) (2000) Estimation of paleoenvironmental changes in the Eurasian continental interior during the past 5 million years inferred from organic components in the BDP96 1 sediment core from Lake Baikal, Lake Baikal-A Mirror in Time and Space for understanding Global Change Processes-(Minoura K. ed., Elsevier Sci. B. V., 332p.), 119-126

Morita, T. (2000)

Global Modeling and Future Scenario for Climatic Stabilization based on SRES World – A comparative analysis on development paths and climate policies–, *The Sustainable Future of the Global System III (Lo F., Tokuda H., Cooray N. S. eds., United Nations Univ.)*, 125-140

Nakicenovic, N. (*1), Alcamo, J. (*2), Davis, G. (*3), De, Vries, B. (*4), Fenhann, J. (*5), Graffin, S. (*6), Gregory, K. (*7), Grubler, A. (*8), Jung, T. Y. (*9), Morita, T. *et al.* (*1 Int. Inst. Appl. Syst. Anal., *2 Univ. Kassel, *3 Shell Int. Pe., *4 Natl. Inst. Public Health & Environ., *5 Riso Natl. Lab., *6 Environ. Def. Fund, *7 Cent. Bus. & Environ., *8 Int. Inst. Appl. Syst. Anal., *9 Inst. Global Environ. Strategics) (2000)

Special Report on Emissions Scenarios, Special Report on Emissions Scenarios – A Special Report of Working Group III of the Intergovernmental Panel on Climate Change (Nakicenovic N., Morita T., et al. eds., Cambridge Univ. Press, 505p.)

Oltmans, S. J. (*1), Rosenlof, K. H. (*1), Kanzawa, H., *et al.* (*1 NOAA) (2000)

Chapter 2 Data Quality, SPARC Assess. Upper Tropospheric & Stratos. Water Vapour (Kley D., Russell J., Phillips C. eds, WCRP-113, WMO/TD No.1043, SPARC Report No.2, 312p.), 93-193

Remsberg, E. E. (*1), Schiller, C. (*2), Kanzawa, H., *et al.* (*1 NASA, *2 Forschungszentrum Julich, Germany) (2000)

Chapter 1 Instrumentation and Data Sets, SPARC Assess. Upper Tropospheric & Stratos. Water Vapour (Kley D., Russell J., Phillips C. eds, WCRP-113, WMO/TD No.1043, SPARC Report No.2, 312p.), 10-92

Sakai, H. (*1), Nomura, S. (*1), Horii, M. (*2), Kashiwaya, K. (*2), Tanaka, A., Kawai, T., Kravchinsky, V. (*3), Peck, J. (*3), King, J.(*4) (*1 Toyama Univ., *2 Kanazawa Univ., *3 Inst.

Geochem., *4 Univ. Rhode Island) (2000)

Paleomagnetic and rock-magnetic studies on Lake Baikal sediments-BDP96 borehole at Academician Ridge-, *Lake Baikal -A Mirror in Time and Space for understanding Global Change Processes- (Minoura K. ed., Elsevier Sci. B. V., 332p.)*, 35-52

Seyama, H., Soma, M. (*1),Nanzyo, M. (*2) (*1 Univ. Shizuoka, *2 Tohoku Univ.) (2000)

Depth Profiling of Naturally Weathered Biotite, Secondary Ion Mass Spectrometry SIMS XII (Benninghoven A., Bertrand P., Migeon H. N., Werner H. W., eds, Elsevier, 1058p.), 973-976

Takamatsu, N. (*1), Matsumoto, I. G. (*2), Kato, N. (*3), Kawai, T. (*1 Toho Univ., *2 Otsuma Women's Univ., *3 Toho Univ. Sch. Med.) (2000)

Paleoenvironmental changes in the Eurasian continent interior inferred from chemical elements in sediment cores (BDP96/1, BDP96/2) from Lake Baikal, *Lake Baikal –A Mirror in Time and Space for understanding Global Change Processes– (Minoura K. ed., Elsevier Sci. B. V., 332p.)*, 127-135

Takamatsu, T., Kawai, T., Nishikawa, M. (2000)

Elemental composition of short sediment cores and ferromanganese concretions from Lake Baikal, *Lake Baikal – A Mirror in Time and Space for understanding Global Change Processes– (Minoura K. ed., Elsevier Sci. B. V., 332p.)*, 155-164

Tanabe, K. (2000)

Two Examples of Japan's Environmental Monitoring Programmes on Chemicals, *OECD Ser. Test. & Assess.*, **18**, 64-69

Tietmann, K. (*1), Sarul, J. (*1), Wakamatsu, S., Donkers, R. (*1), Averous, C. (*1), Bonnis, G. (*1), Heitzmann, M. (*1), Lieben, P. (*1), Smets, H. (*1) (*1 OECD) (2000)

Environmental Performance Reviews Hungary, *Environmental* Performance Reviews Hungary (Waller–Hunter J., ed, OECD, 198p.)

Yonekura, H. (*1), Dokiya, Y. (*1), Tsutsumi, Y. (*2), Sawa, Y. (*2), Igarashi, Y. (*2), Hatakeyama, S. (Shiro) (*1 Tokyo Univ. Agric. & Technol., *2 Meteorol. Res. Inst.) (2000)

Concentrations of peroxides in mountainous area, Oxidants/ Acidic Species and Forest Decline in East Asia, Proc. Int. Symp. Nagoya, Jpn. (JST-CREST, 262p.), 132-135 Aoki, S. (*1), Hashida, G. (*2), Machida, T., Okano, S. (*2), Yamanouchi, T. (*2), Morimoto, S. (*2), Honda, H. (*3), Namiki, M. (*3), Yajima, N. (*3), Nakazawa, T. (*1) (*1 Tohoku Univ., *2 Natl. Inst. Polar Res., *3 Inst. Space & Astronaut. Sci.) (1999)

Collection of stratospheric air with balloon-borne cryogenic sampler over Syowa Station, Antarctica [II] –Balloon launching and payload recovery–, *Rep. Inst. Space & Astronaut Sci.*, (**39**), 87-106

Aoki, S. (*1), Nakazawa, T. (*1), Honda, H. (*2), Yajima, N. (*2), Machida, T., Sugawara, S. (*3), Kawamura, K. (*1), Yoshimura, S. (*1), Makide, Y. (*4), Shirai, T. (*4) (*1 Tohoku Univ., *2 Inst. Space & Astronaut. Sci., *3 Miyagi Educ. Univ., *4 Tokyo Univ.) (2000)

Vertical profiles of greenhouse gases in the stratosphere over northern Scandinavia, *Rep. Inst. Space & Astronaut Sci.*, (40), 55-66

Aoki, Y. (2000)

Evolution of Landscape Appreciation in the History of Landscape Painting and in the First Rememberance of Landscape, *J. JILA*, **63**(5), 371-374

Aoki, Y. (2000)

Ideas to Promote Reliable Studies of Landscape Appreciation, *J. JILA*, **64(2)**, 193-194

Aoki, Y. (2000)

Effects of dioxins on protein kinases and disruption of signal tranduction pathways, *Jpn. J. Clin. Med.*, **58(12)**, 84-89

Chang, I.-K. (*1), Takahashi, S. (*1 Seoul Univ.) (2000) Studies on in vitro cultivation, freezing method and transfer of a vian primordial germ cells, *Commun. Appl. Cell Biol.*, 17(1-4), 35-42

Darman, Y. A. (*1), Andronov, V. A. (*2), Higuchi, H. (*3), Nagendran, M., Tamura, M., Gorobeiko, V. V. (*4), Roslyakov, A. G. (*5), Parilov, M. P. (*2) (*1 WWF, Rossian Far East Off., *2 Khinganskiy State Natl. Reserve, *3 Tokyo Univ., *4 Comm. Environ. Prot. Evreiskaya Reg., *5 Inst. Water & Ecol. Probl. Russ. Acad. Sci.) (2000)

Aerial census of rare birds at Middle Amur lowland, *Orient. White Stork in Russia, IUCN*, 13-19

Fujiwara, T. (*1), Nagashima, H. (*2), Sugiura, N. (*3), Kunimoto, M. (*1 Univ. Tokyo, *2 Okayama Univ., *3 Tsukuba Univ.) (2001)

Improvement of Simple Bioassay Using Cultured Human Cell Lines and Its Application to Lake and River Water, *J. Jpn. Soc. Water Environ.*, **24**(1), 58-63

Fukushima, T. (*1), Ishibashi, T. (*2), Imai, A., Ozaki, N. (*1), Nishii, Y. (*1) (*1 Hiroshima Univ., *2 NJS consult. CO., LTD., *3 Hiroshima Fish. Exp. Stat.) (2000)

Dynamics of Dissolved Organic Matter in Hiroshima Bay, J. Jpn. Soc. Water Environ., **23(6)**, 360-366

Goka, K., Okabe, K. (*1), Niwa, S. (*2), Yoneda, M. (*3) (*1 For. & Forest Prod. Res. Inst., *2 Tomen Corp., *3 Api Co. LTD.) (2000)

Parasitic mite infestation in introduced colonies of European Bumblebees, Bombus terrestris, *Jpn. J. Appl. Entomol. Zool.*, **44(1)**, 47-50

Hachiya, Y. (*1), Sakai, A. (*2), Miura, N. (*2), Tohno, I. (*1S aga Pref. Environ. Cent., *2 Saga Univ.) (2000)

Study and discussion on groundwater circulation in saga plain by measuring dissolved elements and isotopes, *J. Hydraul. Eng.*, (664), 21-30

Harashima, A., Oh, J.-R. (*1), Kahng, S.-H. (*1) (*1 KORDI) (2001)

Status and Prospects of Marine Environmental Monitoring Using Ferries, *Bull.Coastal Oceanogr.*, **38**(2), 79-90

Hibiki, A. (2000)

Greening and Environmental Economics, *Urban Green Tech*, (**37**), 10-12

Honda, H. (*1), Izutsu, N. (*1), Morimoto, S. (*2), Aoki, S. (*3), Hashida, G. (*2), Machida, T., Okano, S. (*2), Yajima, N. (*1), Yamagami, T. (*1), Namiki, M. (*1), *et al.* (*1 Inst. Speace & Astronaut. Sci., *2 Natl. Inst. Polar Res., *3 Tohoku Univ.) (1999)

Collection of Stratospheric Air With Balloon-borne Cryogenic Sampler over Syowa Station, Antarctica [I] –Newly developed onboard instruments and ground systems–, *Rep. Inst. Space & Astronaut Sci.*, (**39**), 67-86

Horiguchi, T. (2000)

Contaminaiton by Organotin Compounds Causes Reproductive Abnormalities in Gastropods, *Biomed. Res. Trace Elem.*, (3), 225-234

Ichinose, T. (Toshiaki), Otsubo, K. (2000)

Temporal and Spatial Structure of Land Use Change in Asia, *Environ. Sci.*, **13(2)**, 217-222

Imamura, T. (2000)

Ozone Layer Depletion: Mechanisms and Current and Future States, J. Jpn. Inst. Energy, **79(8)**, 790-797

In, Sun. W. (*1), Lee, J. B. (*1), Sudo, R. (*2), Inamori, Y.,

```
Cho, K. (*3), Ra, M. S. (*1), Wui, S. Uk. (*1) (*1 Chonnam
```

Natl. Univ., *2 Tohoku Univ., *3 Seokang Coll.) (1998) Effect of SLS to Individual Movement in the Microcosm,

Korean J. Environ. Biol., **16(3)**, 215-222

In, Sun. W. (*1), Lee, J. B. (*1), Sudo, R. (*2), Inamori, Y.,

Cho, K. (*3), Seok, N. M. (*1), Wui, S. Uk. (*1) (*1 Chonnam

Natl. Univ., *2 Tohoku Univ., *3 Seokang Coll.) (1997)

Effect of Cadmium Dissolved Water to Individual Movement in the Microcosm, *Korean J. Environ. Biol.*, **15**(2), 141-148

Iyo, T. (*1), Shimamura, T. (*1), Satoh, H. (*2), Aoki, M. (*3), Inamori, Y. (*1 Kitasato Univ., *2 Kubota Corp., *3 Dai-ichi

Kogai Plant Co. LTD) (1999)

Fundamental Studies on Structure and Operational Condition of the Device in Aluminum Electrolysis Process for Phosphorus Removal, J. Domest. Wastewater Treat. Res., **11(2)**, 3-14

Kakuno, S. (*1), Hosoi, Y. (*2), Takehara, K. (*3), Asai, K. (*4), Sugihara, Y. (*5), Nakamura, Y. (*6), Yoshioka, H. (*7), Hiraguchi, H. (*8), Etoh, T. (*3), Nakayama, T. (*1 Osaka City Univ., *2 Tottori Univ., *3 Kinki Univ., *4 Yamaguchi Univ., *5 Kyushu Univ., *6 Port Res. Inst., *7 Kyoto Univ., *8 CRIEPI) (2000)

The state-of-the-art on gas transfer at water surfaces, *J. Hydraul. Eng.*, (656/II-52), 269-287

Kashihira, N. (*1), Kameda, H. (*1), Nezu, T. (*1), Tanabe, K., Morita, M. (*1 Jpn. Environ. Sanit. Cent.) (2000)

Errors accompanied with Calculation Method of Toxicity Equivalency Quantity (TEQ) of PCDD/PCDFs and the Evaluation of Total TEQ with Maximum Errors, *J. Environ. Chem.*, **10**(2), 319-329

Kawashima, Y. (2000)

Summary of COP5 and Perspective on Climate Change Debate, *Environ. Res. Q.*, (117), 4-8

Kawashima, Y. (2000)

- Debates on Equity in Climate Change Negotiation, *Plann. Adm.*, **23(4)**, 22-26
- Kim, D. P. (*1), Aoki, Y., Lee, K.-C. (*2) (*1 Miryang Natl. Univ., *2 Kyungpook Natl. Univ.) (2000)

A Study on the Scenery-word of Pal-Kyung (Eight Scenery) in Japan, J. Korean Inst. Tradit. Landscape Archit., **18(4)**, 10-17

Kim, J., Inamori, Y., Kim, S. (*1) (*1 Public Works Res. Inst. Minist. Constr.) (2000)

Aquaculture Wastewater Treatment by Using Three Phase Fluidized Bed Process with Draft Tube, *J. Jpn. Soc. Water Environ.*, **23(2)**, 101-107

Kimura, K. (*1), Suzuki, S. (*2), Nishimura, O. (*3), Inamori,

Y., Sudo, R. (*4) (*1 Tokyo Metrop. Res. Inst. Environ. Pro.,
*2 Port Tokyo, *3 Tohoku Univ., *4 Tohoku Inst. Tech.) (2000) Study on environmental factors concerning instability of marine organisms inhabiting environment in the Kasai artificial beach, *J. Environ. Syst. Eng.*, 664, 55-63

Kubota, H. (*1), Matsuo, T. (*1), Ichiji, T. (*2), Kamata, N.

(*1), Wakamatsu, S. (*1 Muroran Inst. Technol., *2 Cent. Res. Lab., Daiwa House Ind.) (2000)

Prediction of Mean Skin Temperature for Sedentary Subjects Considering Characteristics of Thermal Sweating, J. Archit. Plann. Environ. Eng., AIJ, **532**, 79-85

- Kuribayashi, A., Aoyagi-Usui, M. (*1 NLI Res. Inst.) (2000) Gaining trust through environmental accountability: A riskcommunication issue in the age of disclosure movement, *Corp. Commun. Stud.*, (4), 51-62
- Masui, T., Matsuoka, Y. (*1), Morita, T. (*1 Kyoto Univ.) (2000)

Development of applied general equilibrium model integrated environment and economy, *Environ. Syst. Res.*, **28**, 467-475

Matsuhashi, K. (2000)

A Study on the Compact City in view of Regional Trip Energy in Osaka Metropolitan Area, *City Plann. Rev.*, **35**, 469-474

Matsuhashi, K., Moriguchi, Y. (2000)

Datailed Estimation of Population Distribution along Urban Roadways Using Data with Basic Unit Block, *Theory & Appl. GIS*, **8(1)**, 115-120

- Matsuhashi, K., Moriguchi, Y., Terazono, A., Tanabe, K. (2000) A Framework of Impact Assessment with the Matrix of Problem Areas and Safeguard Subjects, *Environ. Sci.*, **13(3)**, 405-419
- Matsuo, T. (*1), Kubota, H. (*1), Kamata, N. (*1), Wakamatsu, S. (*1 Muroran Inst. Technol.) (2000)

Experimental Study on Air Humidity Sensation in Hot Environments, J. Archit. Plann. Environ. Eng., AIJ, **532**, 15-21

Matsuo, T. (*1), Kubota, H. (*1), Maki, M. (*1), Ichiji, T. (*2),

Kamata, N. (*1), Wakamatsu, S. (*1 Muroran Inst. Technol., *2 Cent. Res. Lab., Daiwa House Ind.) (1999)

Experiments on Thermal Sweating and Prediction of Mean Skin Temperature for Subjects in Exercise, J. Archit. Plann. Environ. Eng., AIJ, **526**, 107-113

Miyabara, Y., Yonemoto, J. (2000)

Polychlorinated biphenyl (PCBs, PCDDs, PCDFs), *Jpn. J. Clin. Med.*, **58**, 2422-2427

Mori, Y., Kikegawa, Y. (*1), Otoma, S., Terazono, A. (*1 Fuji Res. Inst. Corp.) (2000)

Estimation of Fossil-Energy Saving by Utilizing Unused but Possible Energy Sources in Japan, *Energy & Resour.*, **21**(4), 72-77

Mori, Y., Nakamura, T. (*1) (*1 Tokyo Univ. Agric.) (2000) Changes of water qualities in a huge canal for irrigation and their estimations, *Trans. JSIDRE*, (206), 149-156

Mori, Y., Terazono, J., Sakai, M. (*1), Otoma, S. (*1 U. N. Cent. Reg. Dev.) (2000)

- Reactions of Enterprises with ISO 14001 Certification to Environmental Aspects and Environmental Performances, *Environ. Sci.*, **13(2)**, 193-204
- Munesue, Y. (*1), Takahashi, K. (*1 Tokyo Inst. Technol.) (2000)

Evaluation of Climate Change Impact on Vegetation and its Economic Value, *Environ. Sci.*, **13(3)**, 329-337

Nagashima, H. (*1), Fujiwara, T. (*2), Kunimoto, M. (*1 Okayama Univ., *2 Univ. Tokyo) (2001)

Hazard Assessment of Effluent Water Using Several Bioassays in Combination, J. Jpn. Soc. Water Environ., 24(2), 110-114 Nagata, H., Ishimoto, A. (*1) (*1 Univ. Tokyo) (2000)

First detailed description of captured Savannah Sparrow Passerculus sandwichensis in Ibaraki Prefecture, *Jpn. J. Ornithol.*, **49(1)**, 55-58

Nakasugi, O. (2000)

Political Measures towards Risk Management of Dioxins in Japan, Jpn. Soc. Waste Manage. Experts, **11**, 182-196

Nakayama, T., Nezu, I. (*1) (*1 Kyoto Univ.) (2001) Turbulence structures in wind/stream combined flow, J. Hydraul. Eng., (670/II-54), 1-11

Nakayama, T., Nezu, I. (*1) (*1 Kyoto Univ.) (2001) Numerical simulation of turbulence structures near the free surface by using reynolds stress model, *J. Hydraul. Eng.*, (670/ II-54), 13-23

Nanjo, Y. (*1), Hosoi, Y. (*2), Kido, Y. (*3), Yagi, O., Inaba,

K. (*1 Tottori Pref. Public Health Lab., *2 Tottori Univ., *3 Kyoto Univ.) (2000)

Limiting Substances of Algal Growth in Lake Koyamaike, *J. Jpn. Soc. Water Environ.*, **23**(11), 690-696

Nansai, K. (*1), Azama, N. (*1), Tohno, S. (*1), Moriguchi, Y., Kasahara, M. (*1) (*1 Kyoto Univ.) (2000)

Estimate and Analysis of Emission of Particulate Matter from Anthropogenic Sources in Japan Using the Input-Output Tables, J. Aerosol Res. Jpn., **15**(4), 353-363

Nansai, K. (*1), Kono, M. (*1), Tohno, S. (*1), Moriguchi, Y. (*1 Kyoto Univ.) (2000)

Life Cycle Analysis of Charging Infrastructure for Electric Vehicles, *Energy & Resour.*, **21**(3), 75-82

Oguma, H., Yamagata, Y. (2000)

Estimation crown cover ratio with remote sensing data (The establishment of the remote sensing technique to contribute to the Kyoto protocol), *J. Jpn. Soc. Photogramm. & Remote Sensing*, **39**(2), 82-89

Oguma, H., Yamagata, Y. (2000)

The development of a hyper spectral video system, *J. Jpn. Soc. Photogramm. & Remote Sensing*, **39**(1), 55-58

Ohara, T. (*1), Kannari, A. (*2), Wakamatsu, S., Uno, I. (*3)

(*1 Shizuoka Univ., *2 Inst Behav. Sci., *3 Kyushu Univ.) (2000) Numerical Simulation of Air Pollution Caused by an Oil Accident in Tokyo Bay, *J. Jpn. Soc. Atmos. Environ.*, 35(2), 103-112

Omasa, K. (*1), Tobe, K., Hosomi, M. (*2), Yoshida, M. (*2), Kobayashi, M. (*2) (*1 Univ. Tokyo, *2 Tokyo Univ. Agric. & Technol.) (2000)

Experimental Studies on O₃ Sorption Mechanism of Green Area –Analysis of O₃ Sorption Rates of Plants and Soils–, *Environ. Sci.*, **13**, 33-42

Ono, M. (2000)

Increase of Ultraviolet Radiation Associated with Stratospheric Ozone Depletion and its Effects on Human Health and Ecosystems, *J. Jpn. Inst. Energy*, **79**, 798-807

Otani, H. (*1), Takahashi, K. (*1 Tokyo Inst. Technol.) (2000) A Simulation Analysis on Integrated Agricultural Impact of Climate Change and Socio-economic Development, *Environ*. *Sci.*, **13(4)**, 529-538

Ouchiyama, T. (*1), Sugiura, N. (*2), Inamori, Y., Okada, M.

(*3) (*1 Jpn. Environ. Create, *2 Univ. Tsukuba, *3 Univ. Toho) (2000)

Potential of water purification and role of micro-animals composed biofilm, *Jpn. J. Water Treat. Biol.*, **36(3)**, 129-136

Qiu, G. Y., Tobe, K., Shimizu, H., Omasa, K. (*1) (*1 Univ. Tokyo) (2000)

The Fundamental Strategies of Chinese Government for the Implementation of the United Nations Convention to Combat Desertification, J. Arid Land Stud., **10**, 269-273

Sakamoto, K. (*1), Li, D. (*1), Ishitani, O. (*1), Utiyama, M., Fukuyama, T. (*1 Saitama Univ.) (2000)

Collection of sulfur dioxide in gas stream using artificial lung, J. Jpn. Soc. Atmos. Environ., **35**, 242-249

Sakurai, T., Tanabe, K., Moriguchi, Y., Wakamatsu, S., Hariya, K. (*1) (*1 Chiba Pref. Gov.) (2000)

Composition of motor-vehicle-emitted volatile organic compounds measured in an urban road tunnel, *J. Jpn. Soc. Atmos. Environ.*, **35(6)**, 343-354

Sato, K. (*1), Kajiwara, N. (*1), Hashimoto, S. (*1), Kidokoro,

H. (*2), Shibata, Y., Otsuki, A. (*1) (*1 Tokyo Univ. Fish., *2 Jpn. Sea Fish. Res. Inst.) (2000)

Accumulative Characteristics of Organochlorine Compounds (OCs) in Squid, *Nippon Suisan Gakkaishi*, **66**, 658-665

Sato, M., Nishimura, N., Murata, M., Nishimura, H. (*1), Tohyama, C. (*1 Aichi Mizuho Univ.) (2000)

Role of Metallothionein in Liver Regeneration, *Biomed. Res. Trace Elem.*, **11(4)**, 385-386

Satoh, M., Tohyama, C. (2000)

Role of Metallothionein in Mutagenesis and Carcinogenesis, *Biomed. Res. Trace Elem.*, **11(2)**, 138-144

Shibata, Y., Morita, M. (2000)

Chemical Forms of Arsenic in the Environment –with special emphasis in the marine environment–, *Biomed. Res. Trace Elem.*, **11**(1), 1-24

Shimazu, H. (*1), Ohnishi, E. (*1), Ozaki, N. (*1), Fukushima, T. (*1), Nakasugi, O. (*1 Hiroshima Univ.) (2000)

Relationship of Toxic Chemicals Concentrations between Water and Sediment in Natural Aquatic Systems, *J. Jpn. Soc. Water Environ.*, **12(12)**, 786-794 Takahashi, Y. (*1), Takeda, H. (*1), Miura, N. (*2), Itoh, S. (*2), Sakaguchi, M. (*3), Nitta, H., Nagoya, T. (*4) (*1 Yamagata Pref. Inst. Public Health, *2 Yamagata Pref. Forest Res. & Inst. Cent., *3 Natl. Inst. Infect. Dis., *4 Kowa Res. Inst., Kowa Co. Ltd.) (2000)

Epidemiological Study on Japanese Cedar (*Cryptomeria japonica*) Pollinosis among Forestry Workers in Yamagata Prefecture, *Jpn. J. Palynol.*, **46**(1), 23-28

Tamaru, T. (*1), Yazawa, K. (*1), Tagashira, T. (*1), Machida,

T., Inoue, G. (*1 Natl. Aerosp. Lab.) (2000) Vertical Distributions of Greenhouse Gases Measured by Aircraft over Sagami-Bay near Tokyo, *Tech. Memo. Natl. Aerosp. Lab.*, (TM-745), 1-14

Tanaka, T. (*1), Ii, H. (*1), Hirata, T. (*1), Nishikawa, M., Nakajima, T. (*2), Umehara, K. (*2), Ogawa, Y. (*3) (*1 Wakayama Univ., *2 Shizuoka Pref. Environ. Sanit. Lab., *3 Tsukuba Univ.) (2001)

Groundwater Chemistry Near a Tea Plantation in the Center of Shizuoka Prefecture, Japan, *Ann. J. Hydroulic Eng., JSCE*, **45**, 355-360

Terazono, A., Otoma, S., Mori, Y. (2000)

Verification of Recycling Rate of Food and Beverage Containers Using Material Flow Analysis, J. Jpn. Soc. Waste Manage. Experts, **11(6)**, 314-323

Tohno, I. (2000)

Liquefaction Potential Based on Geological and Geomorphological Conditions, *Quaternary Res.*, **39(4)**, 363-374

Tohyama, C., Ohsako, S, Ishimura, R. (2000)

Health risk assessment of endocrine disrupting chemicals, *Jpn. J. Clin. Med.*, **58**(**12**), 19-26

Toyota, Y. (*1), Nishikawa, M., Mori, I., Yoshioka, Y. (*1) (*1 Tokai Univ.) (2000)

Seasonal Fluctuation of Water Soluble Components in the Atmospheric Aerosol collected at Miho Peninsula in Shizuoka Prefecture, Japan, *J. Environ. Chem.*, **10**, 337-343

Uchida, H. (*1), Nagata, H. (*1 Matsuba-cho 4-2-14, Higashi-Matsuyama, Saitama) (2000)

Site Tenacity and Survivourship of Japanese Wagtail Motacilla grandis on the Toki River, Central Japan, *Jpn. J. Ornithol.*, **49(1)**, 1-8

Uehara, K., Murakami, S. (*1), Wakamatsu, S., Ikesawa, T.

(*2) (*1 Univ. Tokyo, *2 Environ. Sci. Inst. Hyogo Pref.) (2001) Flow and concentration fields within and above asymmetric model urban street canyons in a wind tunnel Experimental studies on gaseous diffusion in urban areas Part 6, *J. Archit. Plann. Environ. Eng. AIJ.*, (541), 37-42

Umezu, T. (2001)

Pharmacological effects of Plant-derived essential oils on the Central Nervous System, *Aroma Res.*, **2**(1), 16-22

Wang, Q. (*1), Lu, G. (*1), Sakamoto, K. (*2), Maruyama, T. (*3), Kim, H. (*4), Naruse, I. (*4), Hatakeyama, S. (Shiro), Mizoguchi, T. (*5), Luo, R. (*6), Kamide, M. (*7) (*1 Cent. Res. Dev. Environ. Conserv. Int. Good Neighborhood Assoc., *2 Saitama Univ., *3 Hokkaido Found. Promot. Sci. Ind. Technol., *4 Toyohashi Univ. Technol., *5 Bukkyo Univ., *6 Chongquing Inst. Environ. Sci., *7 Hokkaido Ind. Res. Inst.) (2000)

Studies on Combustion and Sulfur Fixation Characteristics of Coal-Biomass Briquette, J. Aerosol Res. Jpn., **15**(4), 364-371

Watanabe, I. (*1), Endo, O. (*1), Goto, S. (*1), Tanabe, K., Mizoguchi, T. (*2), Matsushita, H. (*3) (*1 Natl. Inst. Public Health, *2 Bukkyo Univ., *3 Fujitokoha Univ.) (2000)

A Comparison Study of Measured Values for Ambient Suspended Particulate Matter Using Attenuation Method and Gravimetric High-Volume Method; –from Intermittent Monitoring Data at Two Sites in Tokyo for a Decade–, *J. Environ. Chem.*, **10(3)**, 557-572

```
Yamagata, Y. (2000)
```

Carbon sink under the Kyoto Protocol: Discussion of the IPCC Special Report, *Environ. Res. Q*, (**117**), 65-70

Yamamoto, S., Katagiri, K., Ando, M. (2000)

Relationship between exposure concentration and fluoride excretion into urine due to fluoride aerosol inhalation, *Med. & Biol.*, **141(6)**, 279-284

Yamamoto, T., Yasuhara, A. (2000)

Determination of bisphenol A migrated from polyvinyl chloride hoses by GC/MS, *Bunseki Kagaku*, **49**, 443-447

Yonemoto, J., Sone, H. (2000)

Interactions between Doxin and Sex Hormones, *Jpn. Soc. Waste Manage. Experts*, **11**, 162-172

Yoshinaga, J. (*1), Yasuhara, A., Shiraishi, H., Satsumabayashi,

H. (*2), Ito, S. (*2), Kawamata, S. (*2) (*1 Univ. Tokyo, *2 Nagano Res. Inst. Health & Pollut.) (2000)

Input and Output of Boron at a Waste Disposal Site, *J. Environ. Chem.*, **10**(1), 19-25

- Zhang, Z. (*1), Otsubo, K., Ishii, T. (*2) (*1 Geol. Surv. Chn., *2 Geol. Surv. Jpn.) (2001)
 - Recent and future state of groundwater resources in Hebei Plain, China, Ann. J. Hydroulic Eng., JSCE, **45**, 361-366

NIES (2000)

NIES Annual Report 2000, AE-6-2000, 106p.

NIES (2000)

Annual Report of the National Institute for Environmental Studies, A-25-2000, 394p. (in Japanese)

NIES (2001)

Health risk assessment of exposure to extremely low frequency electromagnetic field ecosystems and water quality, SR-35-2001, 45p. (in Japanese)

NIES (2001)

Studies on origin and dynamics of recalcitrant organic matter in lake and its effects on lacustrine, SR-36-2001, 38p. (in Japanese)

NIES (2001)

Reproductive and developmental effects of hormone-like chemicals in the environment, SR-37-2001, 41p. (in Japanese)

NIES (2001)

Community change and ecosystem management of shallow, eutrophic lakes, SR-38-2001, 67p. (in Japanese)

NIES (2001)

Development of technology and methodology for automatic sampling and analysis of air toxic compounds, SR-39-2001, 47p. (in Japanese)

NIES (2000)

Research Report from NIES: Environmental Research – A New Millennium, R-154-2000, 21p. (in Japanese)

NIES (2000)

News of the National Institute for Environmental Studies (VOL. 19/1-6) (in Japanese)

Center for Global Environmental Research (2000)

Review of international discussions on sink projects under the Kyoto Protocol, CGER-D027-2000, 131p. (in Japanese)

Center for Global Environmental Research (2001)

Institutional Dimensions of Global Environmental Change Carbon Management research Activity –Report of the Initial Planning Meeting, CGER-D028-2001, 113p.

Center for Global Environmental Research (2000) Penert of the Land Use for Global Environmental Cons

Report of the Land Use for Global Environmental Conservation (LU/GEC) VI, CGER-I042-2000, 305p. (in Japanese)

Center for Global Environmental Research (2000)

CGER'S Supercomputer Activity Report Vol. 8-1999, CGER-I043-2000, 92p.

Center for Global Environmental Research (2000)

The Relationship between Technological Development Paths and the Stabilization of Atmospheric Greenhouse Gas Concentrations in Global Emissions Scenarios, CGER-I044-2000, 50p.

Center for Global Environmental Research (2001)

CGER'S Supercomputer Monograph Report Vol. 7, CGER-I045-2001, 63p.

Center for Global Environmental Research (2001)

Carbon Dioxide and Vegetation: Advanced International Approaches for Absorption of CO_2 and Responses to CO_2 –The 13th Global Environment Tsukuba–, CGER-I046-2001, 124p.

Center for Global Environmental Research (2000)

Recommendation of the greenhouse gas flux measurement technique over forests, CGER-M006-2000, 104p. (in Japanese) Center for Global Environmental Research (2000)

Comprehensive Report on Marine Environmental Monitoring and Related Studies Using Ferry Boats, CGER-M007-2000, 190p. (in Japanese)

Center for Global Environmental Research (2001)

Lake Kasumigaura Database (CD-ROM Version), CGER-M008 (CD)-2001.

Center for Global Environmental Research (2001)

Kasumigaura monitoring data book, CGER-M009-2001, 670p. (in Japanese)

Aoki, Y. (2000)

Research Report from NIES: Investigation methods for recreational use of natural landscape, R-155-2000, 120p. (in Japanese)

Nohara, S. (2001)

Research Report from NIES: Conservation of Subtropical Island Ecosystems –Research Report on Conservation Methods of Subtropical Island Ecosystems (FY1997-1999), R-158-2001, 200p. (in Japanese)

Oi, K., Suga, S. (2000)

Research Report from NIES: Analysis of the awareness of workers on the environment at home and in office taking into account the commuting circumstances, R-156-2000, 93p. (in Japanese)

Sasano, Y., ILAS Project (2000)

Research Report from NIES: ILAS Project Report FY1999, R-157-2000, 204p. (in Japanese)

Yokota, T., ILAS-II Project (2001)

Research Report from NIES: ILAS-II Data Handling Facility Usage Guide (Version 1.0), R-159-2001, 25p. (in Japanese)

Yokota, T., ILAS-II Project (2001)

Research Report from NIES: ILAS-II Data Handling Facility Usage Guide (Version 1.0), R-160-2001, 25p.

Yokota, T., ILAS-II Project (2001) Research Report from NIES: ILAS-II User's Handbook

(Version 1.0), R-161-2001, 144p. (in Japanese)

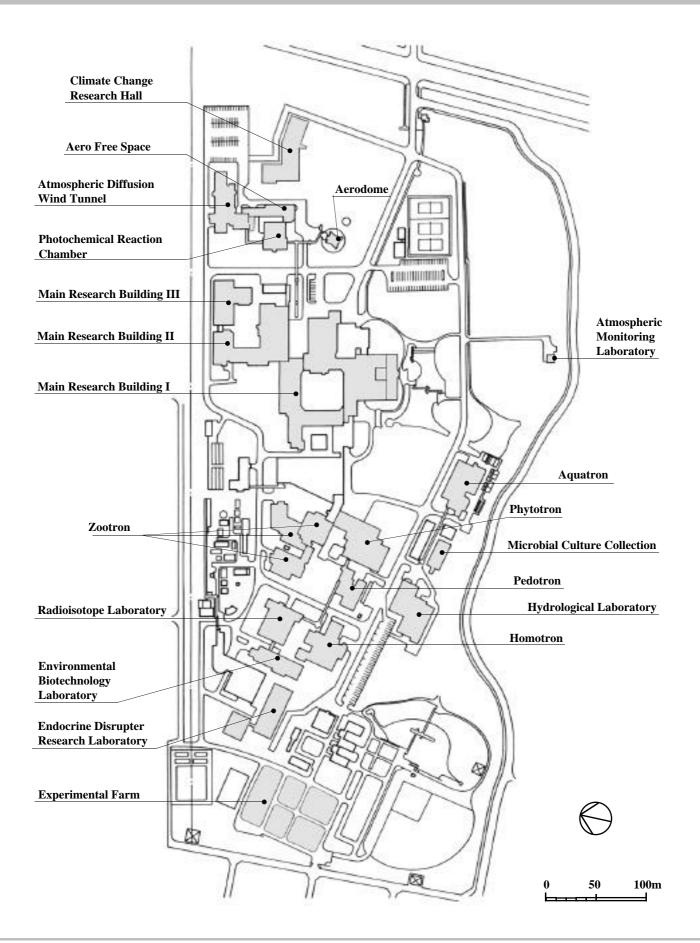
Yokota, T., ILAS-II Project (2001) Research Report from NIES: ILAS-II User's Handbook (Version 1.0), R-162-2001, 122p.

Yokota, T., ILAS-II Project (2001)

Research Report from NIES: ILAS-II Project Reference Book, R-163-2001, 174p. (in Japanese)

Yokota, T., ILAS-II Project (2001)

Research Report from NIES: Spectral Transmittance Simulation Atlas of Infrared Region (500-10,000 cm⁻¹) for the Atmospheric Limb Viewing Sensors (CD-ROM Version), R-164 (CD)-2001. (in Japanese)



Aerodome

The aerodome is a facility both for remote monitoring of pollutant particles in the atmosphere (via a large-scale laser radar) and for study of the formation of secondary particulates from gaseous primary pollutants. The laser radar can scan rapidly and sensitively, with computer-controlled pointing, both tropospheric and stratospheric aerosols at any angle above the horizon. The 4-m³ aerosol chamber can be evacuated to 10^{-5} Torr.

Aero Free Space

The aero-free-space laboratory serves as the site for instrument calibration for both laboratory and field experiments. It is also available for atmospheric research that cannot be done in any of the other atmospheric research facilities.

The ozone laser radar is equipped with 3 lasers of different wavelengths and 56- and 200-cm caliber telescopes. Accurate ozone profiles up to an altitude of 45 km are being measured with this instrument.

Aquatron

This hydrobiological laboratory includes several related special facilities. The freshwater microcosm is particularly suitable for studies of the mechanisms of phytoplankton bloom formation and dynamics. The toxicity testing system is suitable for long-term exposure studies. Other associated facilities include temperature-controlled culture rooms, axenic culture rooms, large autoclaves and an outdoor experimental pond.

Atmospheric Diffusion Wind Tunnel

This wind tunnel is exceptional in that wind velocities (down to 0.2 m s^{-1}), air temperatures and floor temperatures can be independently controlled to create stratified flow fields. Temperature and wind velocity sensors are moved through the tunnel on a computer controlled traverse system gathering 3-dimensional data. These features, together with the use of models of buildings or mountains in the tunnel, allow accurate simulation of air flow and pollutant transport under a variety of atmospheric conditions.

Atmospheric Monitoring Laboratory

Automatic instruments to monitor the concentrations of 7 atmospheric constituents (NO_x, SO₂, O₃, CO₂, non-methane hydrocarbons, suspended particulate matter and gaseous Hg) are operated in this facility. Wind speed, precipitation, atmospheric pressure, visible and UV radiation, earth surface (soil and air) temperature and other atmospheric characteristics are also measured and the results made available to NIES researchers. The stability and accuracy of the automated measurements and factors that interfere with them are studied.

Climate Change Research Hall

Climate Change Research Hall (CCRH), built especially for global warming research, was completed in March 2001 with 3 floors and 4,900m² total area. The following major research programs are conducted in this new facility: (1) development and implementation of the climate change models based on various socio-economic and emissions scenarios, (2) monitoring of atmospheric constituents to evaluate the ocean and terrestrial carbon sinks, and (3) assessment of forest sinks by remote sensing, forest

models and statistical data. In addition, the facility includes equipment to evaluate low emissions vehicles. CCRH was constructed various new energy saving. The effectiveness of energy saving is being monitored and analyzed.

Endocrine Disruptor Research Laboratory

The Endocrine Disruptor Research Laboratory was founded in March 2001 for studies on the analysis, bioassay, and experimental hazard/risk assessment of endocrine disrupting chemicals (EDCs), as well as for carrying out field surveys and assessing management technologies for these substances. The building is of 4 floors with a total area of 5,200m², and is equipped with several special instruments including a high-resolution nuclear magnetic resonance imaging (MRI) instrument (800MHz) for examining the activity of the living human brain, and liquid chromatography-tandem mass spectrometry (LC/MS/MS) for the qualitative and quantitative analysis of EDCs. The laboratory has all necessary basic laboratory functions for chemical and biological research on EDCs and is also intended to strengthen research collaboration with domestic and overseas researchers for the further development of research on endocrine disruptor.

Environmental Biotechnology Laboratory

The Environmental Biotechnology Laboratory is used to develop applications of recombinant-DNA technology for environmental protection and to study the fate and effects of recombinant organisms in ecosystems. This laboratory was completed in FY 1993. The specialized instruments of the laboratory, including a peptide sequencer and a DNA sequencer, are actively used.

Experimental Farm

The institute's experimental farm is 4 km west of the main grounds. The farm's facilities include a cultivated field, an experimental field, lysimeters, a greenhouse, a tool storage shed, an observation tower, a remnant natural forest and offices. This farm serves to test results obtained in the indoor controlled-environment biological laboratories of the Institute; to evaluate the environmental maintenance functions of plant and soil ecosystems; and to supply plant material, particularly for use in bioassays and bioremediation, to researchers at the Institute.

Global Environmental Monitoring Stations (Hateruma and Cape Ochi-ishi)

These Monitoring stations were set up mainly to monitor the longterm changes in baseline level of global-warming gases at sites where the effect of urban air pollution is virtually negligible. Hateruma Station is located in Okinawa Prefecture, on the eastern edge of Hateruma Island, the nation's southernmost inhabited island. This site is suited for monitoring the baseline atmosphere over the subtropical Pacific Ocean. Cape Ochi-ishi Station is located in Hokkaido Prefecture, at the tip of Cape Ochi-ishi, which is located at the root of Nemuro Peninsula. This site is suited for monitoring the baseline atmosphere over the Pacific Ocean in summer and over Siberia in winter. These stations are automated systems for high-precision monitoring of global-warming gases and other atmospheric species; human attendance is not required.

Homotron

This laboratory includes a variety of facilities to evaluate pollution effects on community health. The Noise Effects Laboratory has

one anechoic room and three sound-proof rooms for testing the psycho-physiological effects of noise on health. The Community Health Laboratory provides facilities for epidemiological studies on humans and experimental studies on animals to evaluate the effects of environmental pollutants.

Hydrological Laboratory

The facilities of this unit facilitate study of groundwater transport and coastal water quality. A large ocean microcosm is uniquely equipped to permit culture of marine algae and studies of CO_2 dynamics and elemental cycles.

Lake Kasumigaura Water Research Station

This field station, located on the shore of Lake Kasumigaura, is used as a common facility by many NIES researchers. The station's location allows *in situ* studies of pollution, water quality recovery, lake ecosystem dynamics and material cycles in this heavily eutrophied and polluted lake.

Main Research Building I

This building houses analytical instrumentation and support facilities such as clean rooms. The instruments permit accurate, highly sensitive and selective detection of harmful substances in environmental samples. Stable isotope analysis facilitates research on global warming and the origins of pollutants. Among this building's instruments, listed below, are some that are used for research and development of new analytical methods.

Table of Analytical Instrumentation in Main Research Building I

Standard Instruments (Free Access to Institute Researchers)

Gas Chromatograph/Mass Spectrometer Gas Chromatograph with Atomic Emission Detector Scanning Electron Microscope Transmission Electron Microscope Ultraviolet-Visible Microscope Spectrophotometer Inductively Coupled Plasma Emission Spectrometer Atomic Absorption Spectrometer X-ray Fluorescence Spectrometer X-ray Photoelectron Spectrometer Stable Isotope Mass Spectrometer (for gas samples) Fourier Transform Infrared Spectrometer Nuclear Magnetic Resonance Spectrometer Flow Cytometer High-Speed Amino Acid Analyzer

Special Instruments (Restricted Access)

Gas Chromatograph/Mass Spectrometer High-Performance Liquid Chromatograph/Mass Spectrometer Inductively Coupled Plasma Mass Spectrometer Secondary Ion Mass Spectrometer High-Resolution Mass Spectrometer (for gas samples) Thermal (Surface) Ionization Mass Spectrometer (for stable isotopes) Atmospheric Pressure Ionization Mass Spectrometer Laser Raman Spectrometer X-ray Diffractometer

Main Research Building II

1) Evaluation Laboratory of Man-Environmental Systems (ELMES) and Systems Analysis and Planning in Intelligent Environmental Information Systems (SAPIENS)

ELMES includes a medium-sized conference room that serves as a group laboratory, a multi-group laboratory for gaming simulations, and minicomputer control devices for experiments, all to facilitate the experimental evaluation of human attitudes toward the environment, the environmental planning process and the effect of environmental information on these. SAPIENS is comprised of an environmental database, an image processing and display system and a minicomputer for presenting environmental information in ELMES. SAPIENS is also used to develop and study local environmental information systems.

2) Preservation Laboratory

This facility includes -20°C, 4°C and 25°C temperature-controlled rooms, a room for -100°C and -80°C freezers and a room for archives. Environmental specimens are stored here for long periods. Research on specimen preservation is also conducted.

Main Research Building III

1) Fourier-Transform Mass Spectrometer (FT-MS)

FT-MS has very high mass resolution, more than 10^6 at m/z = 131, with a superconducting magnet rated at 3 Tesla. Cluster ions with high mass numbers, isotopes/isobars, and reactions of radicals and ions can be measured with very high mass resolution.

2) Tandem Mass Spectrometer (Tandem-MS)

Two double-focus type mass spectrometers, each with a resolution of 6.5×10^4 , are connected serially (in tandem). The ions selected by the first mass spectrometer are modified by electron impacts and other reactions in the interface area and the resulting ions are analyzed by the second mass spectrometer. The chemical structures of complex molecules can be analyzed with this technique.

3) Accelerator Mass Spectrometer (AMS)

An electrostatic tandem accelerator of 5 million V (max.) terminal voltage is interfaced with two ion sources and an analytical mass spectrometer system. Isobaric atomic ions can be distinguished by the electric charges of their nuclei. The AMS is a very sensitive and selective method for atomic ion detection and it is used for measurements of long-lived radioisotopes such as ¹⁴C and ³⁶Cl. These radioisotopes are used as tracers and time-markers (dating agents) in environmental research.

4) Hazardous Chemicals Area

Highly toxic substances, such as dioxins (chlorinated dibenzodioxins), polychlorinated biphenyls (PCBs) and polychlorinated dibenzofurans, are used in this area. The air pressure inside the area is maintained below atmospheric pressure, which prevents toxic fumes from leaking out. Exhaust air is treated by high-performance filters (HEPA) and charcoal filters; discharge water is also treated with a charcoal filter system. These filters and other wastes are destroyed by appropriate incineration facilities installed within the area. The Hazardous Chemicals Area contains

a gas chromatograph/mass spectrometer (GC/MS) and a microcosm, as well as facilities for microorganism-related research, animal exposure experiments and measurements of the physical and chemical properties of substances.

5) Data Handling Facility for the Improved Limb Atmospheric Spectrometer (ILAS) and the Retroreflector in Space (RIS)

ILAS and RIS are satellite-borne sensors for measuring atmospheric constituents, such as ozone, and were developed by the Environment Agency of Japan as components of the Advanced Earth Observing Satellite (ADEOS), named Midori after launching. In August 1996, ADEOS was launched by an H-II rocket from the Tanegashima Space Center of Japan. Data obtained by ILAS/RIS are processed, archived and distributed by NIES. The data handling facility includes a parallel processing computer system, a highspeed network system and software, optimized for processing the data from these satellite sensors.

6) Millimeter-wave Spectrometer System for Observation of Atmospheric Ozone

The millimeter-wave spectrometer is widely and extensively used in astronomical measurements of gaseous molecules in space. Ozone molecules in the stratosphere and mesosphere radiate millimeter-range radio waves. The spectrometer system was completed in October 1995, and since then has continuously monitored the vertical distribution of ozone (35~75 km altitude), except on rainy or heavily overcast days.

7) Eco-Office

This is an office area for evaluating energy-saving/solar-energyutilizing equipment such as wall insulation, solar cells and a solar hot water supply system. Several types of solar cells, such as singlecrystal, multi-crystal and amorphous types, are being compared under identical conditions. The hot water generated is used as the source for a heat-pump type air conditioner as well as for hot water faucets.

8) Reception and Processing Facility for NOAA Satellite Data

The Advanced Very High Resolution Radiometer (AVHRR) orbits the earth on a National Oceanic and Atmospheric Administration (NOAA, USA) satellite. This instrument monitors 5 electromagnetic radiation wavelength bands from the visible to the infrared region with high temporal resolution and a relatively medium spatial resolution (ca. 1×1 km). The NIES AVHRR facilities consist of 2 receiving stations—one at NIES, Tsukuba, and the other on the island of Kuroshima, Okinawa—and a data processing center at NIES.

9) Information Processing Center for GRID-Tsukuba

GRID-Tsukuba is a part of the Center for Global Environmental Research (CGER). The GRID information processing system was introduced at NIES in 1994. This system, which consists of a remote-sensing image processing system and a geographic information system, is operated by NIES researchers to process GRID data and to produce original data sets. The work stations of this system are connected to a supercomputer, super-minicomputer and personal computers through a LAN. Several software packages, including ERDAS/IMAGINE, ARC/INFO and GRASS, are installed on these workstations. Image processing is done with IDRISI on an IBM/PC.

Microbial Culture Collection

This facility collects, characterizes, cultures and distributes strains of microorganisms. Many of the strains in the collection are important for the study of red tides and other phytoplankton blooms (including toxic algae), bioremediation, pollution bioassays and carbon cycling.

Oku-Nikko Field Monitoring Station

The field station in Oku-Nikko, Tochigi Prefecture, consists of an observatory and a control building. These facilities are used to both monitor background forest pollution levels and study the effects of pollution on the forest.

Pedotron

This is the soil laboratory, which contains large lysimeters, special growth chambers for studies of pesticide and heavy-metal effects, and soil-temperature-controlled chambers. Growth effects of pollutants and reclamation of contaminated soil are also studied.

Photochemical Reaction Chamber

This is a 6-m^3 stainless steel chamber that permits studies of atmospheric photochemistry at pressures as low as 10^{-7} Torr. This facility is essential to our research on the photochemistry of urban smog, stratospheric ozone depletion, and other important atmospheric phenomena.

Phytotron

The botanical laboratory complex consists of two major facilities to evaluate the effects of various detailed environmental scenarios on plants and soils. Both facilities include experimental chambers in which light, temperature and humidity can be precisely controlled. Facility I also facilitates exposure of the experimental plants and soils to pollutant gases under these controlled conditions. Facility II has 2 simulators that permit the creation of microenvironments stratified from the soil up through the overlying atmosphere.

Radioisotope Laboratory

In this laboratory, radioisotopes are used to facilitate studies of the transport, accumulation, chemical conversion and toxicity of environmental pollutants in plants, animals, soil, water and the atmosphere. The use of 36 and emitting isotopes is permitted, but the use of emitters is forbidden.

Rikubetsu Stratospheric Monitoring Station

NIES has carried out the monitoring of the stratospheric ozone layer over Hokkaido in collaboration with Solar-Terrestrial Environment Laboratory (STEL) in Nagoya University. Also, the monitoring has been made in a room of the Rikubetsu Astronomical Observatory administered by Rikubetsu town. The center has taken various systems to monitor, including vertical distribution of stratospheric ozone measured by Millimeter-wave radiometer, observation of harmful ultraviolet rays monitored by Brewer spectrometer and vertical temperature distribution of stratospheric ozone monitored by laser radar. The aim is to reveal the ozone depletion in the stratosphere and the effects of "Arctic ozone hole". Since parts of the polar vortex in the Arctic region sometimes arrive over Hokkaido in winter/spring, Rikubetsu is one of the sites to study the effects of the Arctic polar vortex.

Tomakomai Flux Research Site

The main research objectives are to develop and evaluate the observation systems for measurement of fluxes of CO_2 and energy in woodland ecosystem at Tomakomai National Forest in Hokkaido. The comprehensive research has carried out continuous monitoring in larch forest to elucidate carbon cycle function such as CO_2 flux. With the cooperation of universities, national research institutes, regional government and Hokkaido Regional Forest Office as a main site, the observation has been implemented.

Zootron

The animal laboratory has two facilities, in which environmental conditions are controlled. Facility I breeds conventional and specific pathogen-free laboratory animals and has complex gas exposure chambers. Facility II also has a conventional laboratoryanimal breeding unit and is useful for studies of the effects of heavy metals and residual chemical exposure. The Nuclear Magnetic Resonance Imager (NMRI) for living organisms images living bodies and active metabolic functions of humans and animals.

Present Number of Personnel

President	1
Executive Director	2
Auditor	2
Research Coordinators	7
General Affairs Division	38
Executive Investigator	1
Principal Investigator	1
Social and Environmental Systems Division	19
Environmental Chemistry Division	14
Environmental Health Sciences Division	17
Atmospheric Environment Division	22
Water and Soil Environment Division	16
Environmental Biology Division	16
Climate Change Research Project	2
Ozone Layer Research Project	4
Endocrine Disruptors & Dioxin Research Project	14
Biodiversity Conservation Research Project	12
Watershed Environments	
and Management Research Project	7
PM2.5 & DEP Research Project	9
Research Center for Material Cycles	
and Waste Management	10
Research Center for Environmental Risk	4
Environmental Information Center	15
Laboratory of Intellectual Fundamentals	
for Environmental Studies	5
Center for Global Environmental Research	9
Total	247

Field of Expertise

Basic Sciences	84
Engineering	49
Agricultural Sciences	21
Medical Science	15
Pharmacology	5
Fisheries Science	3
Economics	3
Total	180

Division				
Section/Team	Position	Staff Member	Extension	E-mail (@nies.go.jp)
Headquarters		<u></u>		<u> </u>
-	President	GOHSHI, Yohichi	2300	gohshi
	Executive Director (Research)	NISHIOKA, Shuzo	2820	snishiok
	Executive Director (Management)	HAMADA, Yasutaka	2301	yhamada
	Auditor	TOMIURA, Azusa	2822	
	Auditor	OTSUKA, Hiroshi	2823	
Research Coordinators				
	Principal Research Coordinator	TAKAGI, Hiroaki	2302	htakagi
	Deputy Director ()	OTSUBO, Kuninori	2827	kuninori
Office of Research Co	ordination & Public Relations			
	Chief	TAKIMURA, Akira	2453	takimura
	Research Coordinator	YASUDA, Naoto	2303	nyasuda
	Research Coordinator	KORESAWA, Yuji	2403	koresawa
	Research Coordinator	SUGIYAMA, Kenichirou	ı 2307	kensugi
	Research Coordinator ()	TANAKA, Atsushi	2305	tanako
	Research Coordinator ()	TOMIOKA, Noriko	2306	tomioka
Office of International	Coordination			
	Chief ()	OTSUBO, Kuninori	2827	kuninori
	International Coordination Reseacher	SHIMIZU, Hideyuki	2309	hshimizu
	International Research Coordinator	HIROKANE, Katsunori	2308	hirokane
General Affairs Divisior	1			
	Director	SAITO, Teruo	2311	steruo
General Affairs Sectio	n			
	Chief	ONISHI, Shigeru	2312	sonishi
Accounting Section				
	Chief	INABA, Hiroshi	2319	inaba
Facility Management S	Section			
	Chief	USUKI, Tamio	2325	usuki
Audit Section				
	Chief ()	USUKI, Tamio	2325	usuki
Executive Investigator		MORITA, Masatoshi	2332	mmorita
Principal Investigator		KABUTO, Michinori	2333	kabuto
Social and Environment	al Systems Division			
	Director	MORITA, Tsuneyuki	2541	t-morita
	Deputy Director	TAMURA, Masayuki	2479	m-tamura
	Independent Senior Researcher	AOKI, Yoji	2389	yojiaoki
	Independent Senior Researcher	OTOMA, Suehiro	2420	otoma
Environmental Econor	mics Section			
	Leader ()	MORITA, Tsuneyuki	2541	t-morita
		AOYAGI, Midori	2392	aoyagi
		HIBIKI, Akira	2510	hibiki
		KAWASHIMA, Yasuko	2430	ykawas
Resources Managemen	nt Section			
	Leader	MORIGUCHI, Yuichi	2540	moriguti
		MORI, Yasufumi	2539	mori-y
		TERAZONO, Atsushi	2506	terazono
Environmental Plannin	ng Section			
	Leader	HARASAWA, Hideo	2507	harasawa
		TAKAHASHI, Kiyoshi	2543	ktakaha
		HIJIOKA, Yasuaki	2961	hijioka
Information Processing	g and Analysis Section			
	Leader ()	TAMURA, Masayuki	2479	m-tamura
		SUGA, Shinsuke	2456	sugas
		SHIMIZU, Akira	2452	ashimizu
		YAMANO, Hiroya	2477	hyamano

Integrated Assessment Modeling Section Leader

Environmental Chemistry Division

Director () Deputy Director Independent Senior Researcher Independent Senior Researcher Analytical Instrumentation and Methodology Section Leader

Analytical Quality Assurance Section Leader

Environmental Chemodynamics Section Leader

Ecological Chemistry Section Leader ()

Environmental Health Sciences Division

Director Deputy Director Molecular and Cellular Toxicology Section Leader

Environmental Biodefense Research Section Leader

Biomarker and Health Indicator Section Leader ()

Epidemiology and International Health Research Section Leader

Atmospheric Environment Division Director

Director Deputy Director Independent Senior Researcher Atmospheric Physics Section Leader

	FUJINO, Junichi	2504
	MORITA, Masatoshi	2332
	FUJII, Toshihiro	2516
	KAWAI, Takayoshi	2429
•	YOKOUCHI, Yoko	2549
	UEHIRO, Takashi	2811
	KUME, Hiroshi	2436
	NISHIKAWA, Masataka	2495
	TANABE, Kiyoshi	2478
	ITO, Hiroyasu	2398
	SHIBATA, Yasuyuki	2450
	KUNUGI, Masayuki	2434
	SEYAMA, Haruhiko	2462
	TANAKA, Atsushi	2476
	YONEDA, Minoru	2552
	MORITA, Masatoshi	2332
	HORIGUCHI, Toshihiro	2522
	TOHYAMA, Chiharu	2336
	KOBAYASHI, Takahiro	2439
	AOKI, Yasunobu	2390
	OHSAKO, Seiichiro	2519
	MATSUMOTO, Michi	2528
	ISHIMURA, Ryuta	2397
	- , ,	

KAINUMA, Mikiko

MASUI, Toshihiko

2422

2524

mikiko

masui fuji

mmorita

t-fujii

tkawai

uehiro hkume mnishi

tanabe

yshibata kunugi seyamah tanako myoneda

mmorita

thorigu

ctohyama

takakoba

ybaoki ohsako michi ishimura

fujimaki kurokawa

keikon

mochitat

snyamamo

ctohyama

masahiko

miyabara

xing.cui

onomasaj

ktamura

tazusa

sasano

nakane

murano

2518

2437 2500

2538

2548

2336

2448

2523

2892

h-ito

yokouchi

FUJIMAKI, Hidekazu KUROKAWA, Yoshika NOHARA, Keiko MOCHITATE, Katsumi YAMAMOTO, Shoji

TOHYAMA, Chiharu SATOH, Masahiko MIYABARA, Yuichi XING, Cui

ONO, Masaji2421TAMURA, Kenji2520ARAKAKI, Tazusa2916

SASANO, Yasuhiro2444NAKANE, Hideaki2491MURANO, Kentaro2537

KANZAWA, Hiroshi2431kanzawaEMORI, Seita2498emoriSUGATA, Seiji2457sugatasNOZAWA, Toru2530nozawaHIGURASHI, Akiko2423hakiko

Atmospheric Chemical	Reaction Section			
runospherie chemieu	Leader	HATAKEYAMA, Shiro	2502	hatashir
		SAKAMAKI, Fumio	2442	fsakamak
		TAKAMI, Akinori	2509	takamia
		SATO, Kei	2414	kei
		INOMATA, Satoshi	2403	ino
			2403 2930	tanimoto
Atmoorhania Damata S	lancing Pastion	TANIMOTO, Hiroshi	2950	tammoto
Atmospheric Remote S	Leader	SUCIMOTO Nature	2450	
	Leader	SUGIMOTO, Nobuo	2459	nsugimot I-matsui
		MATSUI, Ichiro	2526	
	a	SHIMIZU, Atsushi	2489	shimizua
Atmospheric Measurer				
	Leader ()	SASANO, Yasuhiro	2444	sasano
		UCHIYAMA, Masahiro	2411	utiyama
		TOHJIMA, Yasunori	2485	tohjima
		MACHIDA, Toshinobu	2525	tmachida
		TAKAHASHI, Yoshiyuki	2468	yoshiyu
Acid Deposition Resea	rch Team			
	Leader	SATAKE, Kenichi	2447	ksatake
	()	TAKAMATSU, Takejirou	2469	takamatu
	()	NOHARA, Seiichi	2501	snohara
	()	HATAKEYAMA, Shiro	2502	hatashir
	()	MURANO, Kentaro	2537	murano
Water and Soil Environ	ment Division			
	Director	WATANABE, Masataka	2338	masawata
	Deputy Director	OTSUBO, Kuninori	2417	kuninori
Water Quality Science		,		
Water Quanty Science	Leader	UCHIYAMA, Hiroo	2412	huchiyam
	Loudor	TOMIOKA, Noriko	2487	tomioka
Soil Science Section		Tolulou , Holiko	2407	toimoku
Son Belence Beetion	Leader	TAKAMATSU, Takejirou	2469	takamatu
	Leader	MUKAI, Satoshi	2535	mukaisa
		HAYASHI, Seiji	2599	shayashi
		MURATA, Tomoyoshi	2333	tmurata
		KOSHIKAWA, Masami	2413	mkanao
		KOSHIKA w A, Masalili	2440	шканао
Geotechnical Engineer			2494	. 1
	Leader	TOHNO, Ikuo	2484	tohno
		DOI, Taeko	2488	tdoi
		INABA, Kazuho	2399	inabakz
Lake Environment Sec				
	Leader	IMAI, Akio	2405	aimai
		MATSUSHIGE, Kazuo	2527	matusige
Ocean Environment Se				
	Leader	HARASHIMA, Akira	2508	harashim
		NAKAMURA, Yasuo	2492	yasuo
Environmental Biology l				
	Director	WATANABE, Makoto	2555	mmw
	Deputy Director	HATAKEYAMA, Shigehisa	2503	hata-tox
Ecosystem Function St	udy Section			
	Leader	NOHARA, Seiichi	2501	snohara
		NATORI, Toshiki	2494	tnatori
		MIYASHITA, Mamoru	2534	miyasita
		SATAKE, Kiyoshi	2446	satanii
		YABE, Tohru	2533	yabet
Biodiversity and Phylo	genetic Study Section			J
· · · · · · · · · · · · · · · · · · ·	Leader	KASAI, Fumie	2424	kasaif
		HIROKI, Mikiya	2513	hiroki-m
		UENO, Ryuhei	2408	uenor
		KAWACHI, Masanobu	2345	kawachi
		in total territy trabulloou	2010	nu o ucili

Tropical Ecology Sec	tion			
nopien Leonogy See	Leader	OKUDA, Toshinori	2426	okuda
		TANG, Yanhong	2841	tangyh
Molecular Ecotoxicol	logy Section			8)
	Leader	SAJI, Hikaru	2445	hsaji
		KUBO, Akihiro	2435	kub
		AONO, Mitsuko	2391	maono
Climate Change Resear	rch Project			muono
chinate change hosen	Director ()	MORITA, Tsuneyuki	2541	t-morita
	Deputy Director ()	INOUE, Gen	2402	inouegen
Carbon Cycle Resear			2102	mouegen
Carbon Cycle Resear	Leader	NOJIRI, Yukihiro	2499	nojiri
	Leuder	MUKAI, Hitoshi	2536	lnmukaih
	()	TOHJIMA, Yasunori	2330	tohjima
	()	MACHIDA, Toshinobu	2525	tmachida
	()	TAKAHASHI, Yoshiyuki	2468	yoshiyu
Carbon Sink Research		Tritterin Still, 105illyüki	2400	yösinyü
Carbon Shik Research	Leader ()	YAMAGATA, Yoshiki	2545	yamagata
Socio-economic & Fu	mission Modeling Team	TAWAGATA, TOSIIKI	2343	yamagata
Socio-economic & El	Leader ()	KAINUMA, Mikiko	2422	mikiko
	()	KAWASHIMA, Yasuko	2422	ykawas
	()	HIBIKI, Akira	2430 2510	hibiki
		MASUI, Toshihiko	2524	masui
	() ()	FUJINO, Junichi	2324 2504	fuji
Climate Modeling Te		FUJINO, Julichi	2304	Tuji
Chinate Modening Te	Leader ()	KANZAWA, Hiroshi	2431	kanzawa
		, ,	2431	emori
	() ()	EMORI, Seita NOZAWA, Toru	2498 2530	nozawa
	()	HIGURASHI, Akiko	2330	hakiko
Impact & Adaptation		HIGUKASHI, AKIKO	2423	Πάκικο
Impact & Adaptation		HADASAWA ILidaa	2507	hanagarya
	Leader ()	HARASAWA, Hideo		harasawa
Onena I anna Daaraach	() Denoised	TAKAHASHI, Kiyoshi	2543	ktakaha
Ozone Layer Research	-	CACANO V	2444	
	Director ()	SASANO, Yasuhiro	2444	sasano
Satellite Remote Sens			2000	1 · 1
	Leader	NAKAJIMA, Hideaki	2800	hide
		SUGITA, Takafumi	2460	tsugita
	()	KANZAWA, Hiroshi	2431	kanzawa
Course d have d Damas	() Sensing Descende Team	YOKOTA, Tatsuya	2550	yoko
	e Sensing Research Team	NAZANE H'I I'	2401	1
	Leader ()	NAKANE, Hideaki	2491	nakane
Ozone Layer Modelir	-		2406	
	Leader	IMAMURA, Takashi	2406	imamura
F 1		AKIYOSHI, Hideharu	2393	hakiyusi
Endocrine Disruptors a	& Dioxin Research Project		0000	•
	Director ()	MORITA, Masatoshi	2332	mmorita
CI : 1 D: (Deputy Director ()	TOHYAMA, Chiharu	2336	ctohyama
Chemical, Bioassay &	& Dynamics Research Team		0.455	
	Leader ()	SHIRAISHI, Hiroaki	2455	hirosira
		SHIRAISHI, Fujio	2454	fujios
	()	KAYA, Kunimitsu	2428	kayakuni
		TAKAGI, Hiroo	2465	takakiho
Biological Function A			0500	., .
	Leader	MITSUMORI, Fumiyuki	2532	mitumori
		UMEZU, Toyoshi	2415	umechan
		YAMANE, Kazusuke	2419	kyamane
	()	KUROKAWA, Yoshika	2437	kurokawa

Pathophysiology Resea	arch Team			
1 2 62	Leader	TAKANO, Hirohisa	2334	htakano
		ISHIDO, Masami	2396	ishidou
		IMAI, Hideki	2404	imahide
Health Effects Researc	h Team			
	Leader	YONEMOTO, Junzo	2553	yonemoto
		SONE, Hideko	2464	hsone
	()	MIYABARA, Yuichi	2523	miyabara
Ecological Effect Rese				2
0	Leader ()	HATAKEYAMA, Shigehisa	2503	hata-tox
		TAKAHASHI, Shinji	2467	stakahas
		TADA, Mitsuru	2475	mtada
	()	SUGAYA, Yoshio	2503	sugaya
	()	HORIGUCHI, Toshihiro	2522	thorigu
Counter Measurement				
	Leader ()	YASUHARA, Akio	2544	yasuhara
	200001 ()	HASHIMOTO, Shunji	2531	shunji
	()	ITO, Hiroyasu	2398	h-ito
Research Integration T		110, 1110, 1110, 100	2370	ii ito
Research Integration 1	Leader	SUZUKI, Noriyuki	2331	nsuzuki
	Leader	SAKURAI, Takeo	2801	tsakurai
Biodiversity Conservation	n Dosoarch Project	SARORAI, Takeo	2001	tsakurar
Diouiversity Conservatio	Director ()	WATANABE, Makoto	2555	mmw
	Deputy Director	TSUBAKI, Yoshitaka	2333	tsubaki
Wildlife Population Re		ISUBARI, IUSIIItaka	2402	ISUDAKI
whunte ropulation Re	Leader	TAKAMURA, Kenji	2470	takaken
	Leader	6		
Diclosical Invesion De	accorate Tacam	NAGATA, Hisashi	2493	hnagata
Biological Invasion Re	Leader	KASHCA Soliahi	2425	alvaanaa
	Leader	KASUGA, Seiichi		skasuga
		GOKA, Koichi	2480	goka
Community Dynamics			0474	. 1 1
	Leader	TAKENAKA, Akio	2474	takenaka
		YOSHIDA, Katsuhiko	2443	kyoshida
Ecological Landscape			0.471	
	Leader	TAKAMURA, Noriko	2471	noriko-t
		FUKUSHIMA, Michio	2427	michio
Biotechnology Risk As			0.410	
	Leader ()	UCHIYAMA, Hiroo	2412	huchiyam
		IWASAKI, Kazuhiro	2407	kiwasaki
		NAKAJIMA, Nobuyoshi	2490	naka-320
		TAMAOKI, Masanori	2466	mtamaoki
	()	TOMIOKA, Noriko	2487	tomioka
Watershed Environment	ts and Management Research Project			
	Director ()	WATANABE, Masataka	2338	masawata
Watershed Environment				
	Leader	MURAKAMI, Shogo	2388	murakami
		XU, Kaiqin	2339	joexu
		KAMEYAMA, Satoshi	2401	kame
		NAKAYAMA, Tadanobu	2564	nakat
	()	HAYASHI, Seiji	2599	shayashi
Coastal Environment F	Research Team			
	Leader	KOHATA, Kunio	2438	kohata
		KOSHIKAWA, Hiroshi	2505	koshikaw
		MAKI, Hideaki	2394	hidemaki
Remote Sensing Data	Analysis Team			
	Leader ()	TAMURA, Masayuki	2479	m-tamura
	()	YAMANO, Hiroya	2477	hyamano

PM2.5 & DEP Research	Project			
Thize & DET Research	Director	WAKAMATSU, Sinji	2554	wakamatu
	Deputy Director ()	KOBAYASHI, Takahiro	2439	takakoba
	Independent Senior Researcher	MATSUMOTO, Yukio	2529	y-matsu
Traffic Pollution Contr		MAISOMOTO, TUKIO	2329	y-matsu
Traine Fondion Cont	Leader ()	MORIGUCHI, Yuichi	2540	moriguti
	Leader()		2340 2441	kondos
		KONDO, Yoshinori	2441 2511	matuhasi
		MATSUHASHI, Keisuke		
		TANABE, Kiyoshi	2478	tanabe
Urban Air Quality Res		WARANA TOLL C' ''	2554	1
	Leader ()	WAKAMATSU, Sinji	2554	wakamatu
		UEHARA, Kiyoshi	2409	kuehara
	()	SAKAMAKI, Fumio	2442	fsakamak
	()	SUGATA, Seiji	2457	sugatas
Aerosol Measurement				
	Leader	FUKUYAMA, Tsutomu	2515	fukuyamt
	()	UCHIYAMA, Masahiro	2411	utiyama
	()	NISHIKAWA, Masataka	2495	mnishi
Epidemiology and Exp	osure Assessment Research Team			
	Leader	NITTA, Hiroshi	2497	nitta
	()	ONO, Masaji	2421	onomasaj
	()	TAMURA, Kenji	2520	ktamura
Inhalation Toxicology	Team			
	Leader ()	TAKANO, Hirohisa	2334	htakano
		SUZUKI, Akira	2461	suzukiak
		FURUYAMA, Akiko	2521	kawagoe
Research Center for Ma	terial Cycles and Waste Manageme	nt		-
	Director	SAKAI, Shinichi	2806	sakai
	Research Coordinator ()	KORESAWA, Yuji	2403	koresawa
Sustainable Material C	ycles Management Section	× 5		
	Leader ()	MORIGUCHI, Yuichi	2540	moriguti
	()	TERAZONO, Atsushi	2506	terazono
	()	MORI, Yasufumi	2539	mori-y
Material Cycles Engine				,
	Leader	GOTO, Sumio	2834	sumiogoto
Waste Treatment Engin		COTO, Sumo	2001	sunnogoto
Waste Heatment Engli	Leader	IKEGUCHI, Takashi		ikeguchi
Final Disposal Enginee		Hilloconi, Tukushi		ineguein
That Disposal Linghice	Leader	INOUE, Yuzo	2836	yinoue
	Leader	YAMADA, Masato	2830	myamada
Testing and Assessmer	at Santian	TAWADA, Wasato	2037	myamada
Testing and Assessmen	Leader	YASUHARA, Akio	2544	yasuhara
	Leader	YAMAMOTO, Takashi	2547	•
	$\langle \rangle$	· ·		tyama
Hagandous Wasta Man	()	HASHIMOTO, Shunji	2531	shunji
Hazardous Waste Man		CARAL Chiri-Li	2004	aaltai
	Leader ()	SAKAI, Shinichi	2806	sakai
		OSAKO, Masahiro	2835	mosako
	()	SUZUKI, Noriyuki	2331	nsuzuki
Bio & Eco Engineering	-			
	Leader	INAMORI, Yuhei	2400	inamori
		MIZUOCHI, Motoyuki	2496	mizuochi
Research Center for Env				_
	Director	NAKASUGI, Osami	2335	nakasugi
	Independent Senior Researcher	HIRANO, Seishiro	2512	seishiro
	()	KABUTO, Michinori	2333	kabuto
	()	SUZUKI, Noriyuki	2331	nsuzuki
	()	GOTO, Sumio	2834	sumiogoto
Exposure Assessment S	Section			
	Leader	SHIRAISHI, Hiroaki	2455	hirosira

Health Risk Assessm	ent Section			
	Leader ()	AOKI, Yasunobu	2390	ybaoki
	()	MATSUMOTO, Michi	2528	michi
Ecological Risk Asse	essment Section			
	Leader ()	NAKASUGI, Osami	2335	nakasugi
		SUGAYA, Yoshio	2458	sugaya
Environmental Inform	ation Center			
	Director	KONDA, Choei	2340	chkonda
Information Manager	ment Section			
	Chief	ABE, Shigenobu	3361	sabe
Database Section				
	Chief	SHIRAI, Kunihiko	3366	shiro
Library and Research	n Information Section			
•	Chief	TAKEUCHI, Hisanori	3371	takehisa
Laboratory of Intellect	tual Fundamentals for Environmen	tal Studies		
·	Director	KAYA, Kunimitsu	2428	kayakuni
Research Laboratory	(Section) of Environmental Analytic			2
	Leader ()	KAYA, Kunimitsu	2428	kayakuni
		SANO, Motoharu	2449	sanotomo
		TAKAGI, Hiroo	2465	takakiho
	()	SHIBATA, Yasuyuki	2450	yshibata
	(ITO, Hiroyasu	2398	h-ito
	$\left(\right)$	NISHIKAWA, Masataka	2495	mnishi
Research Laboratory	(Section) of Biological Resources an			
,	Leader ()	KASAI, Fumie	2424	kasaif
		SHIMURA, Junko	2472	jyunko
		TOBE, Kazuo	2486	tobe
	()	KAWACHI, Masanobu	2345	kawachi
	()	SUGAYA, Yoshio	2503	sugaya
	$\left(\right)$	TAKAHASHI, Shinji	2467	stakahas
Center for Global Env		, ~, ~,		
	Executive Director ()	NISHIOKA, Shuzo	2820	snishiok
	Director	INOUE, Gen	2402	inouegen
	Research Program Manager	FUJINUMA, Yasumi	2517	fujinuma
	Research Program Manager	YAMAGATA, Yoshiki	2545	yamagata
	Research Program Manager	YOKOTA, Tatsuya	2550	voko
		ICHINOSE, Toshiaki	2598	toshiaki
		OGUMA, Hiroyuki	2983	oguma
	()	TAMURA, Masayuki	2479	m-tamura
	(HARASAWA, Hideo	2507	harasawa
	(MORIGUCHI, Yuichi	2540	moriguti
	()	KAINUMA, Mikiko	2422	mikiko
	()	KAWAI, Takayoshi	2429	tkawai
	()	ONO, Masaji	2421	onomasaj
	(NAKANE, Hideaki	2491	nakane
	(KANZAWA, Hiroshi	2431	kanzawa
	()	TOHJIMA, Yasunori	2485	tohjima
	()	MACHIDA, Toshinobu	2525	tmachida
	()	MATSUSHIGE, Kazuo	2527	matusige
	()	OKUDA, Toshinori	2426	okuda
	()	NOJIRI, Yukihiro	2499	nojiri
	()	MUKAI, Hitoshi	2536	lnmukaih
	()	NAKAJIMA, Hideaki	2800	hide
	()	ABE, Shigenobu	2341	sabe
		,,		

ADEOG		LUCC	
ADEOS	Advanced Earth Observing Satellite	LUCC	Land use/Cover Change
AGCM	Atmospheric General Circulation Model	LUTEA	LUCC under Temperate East Asia
AHS	aquatic humic substances	MIP	Microwave-Indused Plazuma
AIM	Asian-Pacific Integrated Model	NASDA	National Space Development Agency of Japan
APARE	East Asia/North Pacific Regional Experiment	NCEP	National Centers for Environmental Prediction
APN	Asia-Pacific Network for Global Change	NDVI	Normalized Difference Vegetation Index
	Research	NOAA	National Oceanic and Atmospheric
ARD	Afforestation, Reforestation and Deforestation		Administration
AVHRR	Advanced Very High Resolution Radiometer	NPP	Net Primary Production
BAHC	Biospheric Aspects of the Hydrologic Cycle	O8CDD	octachlorodibenzo-p-dioxin
b-GAL	-galactosidase	PCDDs	polychlorinated dibenzo- <i>p</i> -dioxins
CCD	Convention to Combat Desertification	PCDFs	polychlorinated dibenzofurans
CCSR	Center for Climate System Research, the	PEACAMPOT	
CODIC	University of Tokyo		Mass to the Pacific Oceanic Troposphere
CDM	Clean Development Mechanism	PRTR	Pullutant Release and Transfer Resister
CGER	Center for Global Environmental Research	PT-PCR	reverse-transcription polymerase chain reaction
COD	chemical oxygen demand	PV	
CRA	comparative risk assessment	RIS	Potential Voricity
	•		Retroreflector In Space
CRM	certified reference material	SIMS	secondary ion mass spectrometry
CTM	Chemical Transport Model	SNIFF	Scientist Network on Indonesian Forest Fires
DEM	Digital Elevation Model	SOFIS	Solar Occultation FTS for Inclined-orbit
DHF	Data Handling Facility		Satellite
DIC	dissolved inorganic carbon	START	Global Change SysTem for Analysis, Research
DOM	dissolved organic matter		Training
EANET	Acid Deposition Monitoring Network in East	TAGB	total above ground biomass
	Asia	TBT	tributyltin
EC_{50}	50% effective concentration	TDM	traffic demand management
ELF-EMF	extremely low-frequency electromagnetic fields	TEACOM	Temperate East Asia Planning Committee for
	ER-ELISA enzyme-linked immunosorbent		START
	assay	TPN	Thematic Programme Network
ESA	European Space Agency	TPT	triphenyltin
FA	Fluctuating Asymmetry	UNEP	United Nations Environment Programme
FAO	Food and Agriculture Organization of the United	UV-B	ultraviolet-B
1110	Nations	VOC	volatile organic compounds
FTIR	Fourier Transform InfraRed Spectrometer	WHO	World Health Organization
FTS	Fourier Transform Spectrometer	WWW	World Wide Web
GBIF	Global Biodiversity Information Facility	XPS	X-ray photoelectron spectroscopy
GCM	General Circulation Model	AI 5	X-ray photoelection spectroscopy
GECHS	Global Environmental Change and Human		
OLCHS	Security		
CEMS/Water	-		
GENIS/ Water	Global Environmental Monitoring System/		
COES	Assessment of Freshwater Quality		
GOES	Global Omnibus Environmental Study		
GRID	Global Resource Information Database		
HDP	Human Dimensions Programme on Global		
	Change		
HiA	hydrophilic acids		
IGAC	International Global Atmospheric Chemistry		
IGBP	International Geosphere Biosphere Programme		
IHDP	International Human Dimension Program on		
	Global Environment Change		
ILAS	Improved Limb Atmospheric Spectrometer		
ILAS-II	Improved Limb Atmospheric Spectrometer-II		
IPCC	Intergovernmental Panel on Climate Change		
ISO	International Standard Organization		
IT	Industrial Transformation		
LAN	Local Area Network		
LCA	Life-Cycle Assessment		
LCIA	life-cycle impacts assessment		
LU/GEC	Land Use for Global Environmental		
	Conservation		

Keywords

page

•			
1,4-dioxane	26	environmental management and planning	20
2-chloro-vinoxy radicals	48	environmental planning	36
2-dimensional flood model	52	environmental security	19
accelerator mass spectrometry	41	environmentally advanced transport systems	22
acid deposition	6	estrogen receptor	40
aerosol	48	exposure assays in vitro	44
AGCM	7	GEMS/Water	72
air pollution	13	gene flow	10
air pollution	31	gene frequency	10
alvelar epithelial cells ammonium sulfate	44 11	geomorphology global environmental protection	33
aquatic humic substances	25	Global Environmental Tsukuba	20 68
arsenic	23 20	Global Resource Information Database (GRID)	69
Asian dust	20 49	global warming	6
Asian Marginal Seas	9	greenhouse gases	6
assaying antagonist	40	greenhouse gases	48
basement membrane	44	GRID-Tsukuba	70
Beijing	34	hazardous chemicals	9
Bio-briquette	13	hazardous waste	26
biodiversity	9	hydraulic effect of vegetation	52
biodiversity	33	hydrophilic acids	25
biogeochemical change	9	IHDP	10
biological effect of microcystin	42	ILAS	7
biomarker	28	ILAS	72
biotite	41	ILAS-II	8
bivalve	24	image data processing	36
body burden	28	impacts of logging	9
carbon cycling	41	incinerator ash	26
CH ₄	71 41	INFOTERRA	65 22
chemical weathering China	41 6	innovative vehicle test facility integration of global environmental research	68
climate change	48	Intergovernmental Panel on Climate Change (IPCC)	69
climate model	48	ISO14001	17
cloud	49	Kosa	11
CO ₂	71	Kosa	49
CO_2 emissions	6	kosa aerosol	34
computer	64	Kyoto Protocol	36
conveyer belt flow	41	landfill	26
coral reef	9	landscape	37
corrosion	14	landscape units	33
Cryptomeria japonica	12	LCA	17
CTM	7	leachate	26
dioxins	26	library	64
dissolved organic matter	25	lidar	49
DOM fractionation	25	Life-Cycle Assessment	37
dredged sediments	52	macrophytes	33
East Asia	8	management of global environmental database	68 22
Ecological service value economics	9 36	material cycles material cycles	32 60
editing/publication	30 65	material cycles mercury	20
El Niño	6	metabolism of macrosystin	42
emission scenarios	7	modeling	36
endocrine-disrupting chemicals	40	motor vehicle	22
environment	36	N ₂ O	71
environmental database	66	NH ₃	10
environmental database	68	NO _x	11
environmental degradation	18	nutrient removal	53
environmental information	64	occult deposition	50

organotin compound	40
organotin compound	34
origin ozone	56
	8
ozone depletion ozone flux	11
ozone layer	7
ozone layer	72
Peninsular Malaysia	9
	36
perception	
personal exposure	32
plankton community PM2.5	33
	27
polar vortex	
pool-riffle sequences	33
provision of environmental information	64
real time RT-PCR	28
recalcitrant dissolved organic matter	25
reed fields	52
regional impact	7
research network	68
resource management	36
riparian vegetation	33
risk communication	20
risk recognition	20
Sanban-se	24
satellite remote sensing	8
Sb	12
Sea of Japan	10
sediment oxygen consumption	24
sediment routing	52
shallow areas	24
ship-of-opportunity	9
small-scale mining	20
SO ₂	10
SOFIS	8
stable isotope abundance ratio	50
supercomputer	68
sustainable development	6
TDM	23
temperature-dependent photochemical ozone formation	49
thermohaline circulation	41
transport	48
Tropical rain forest	9
underwater stereo image archive	9
vegetation cover	10
VOC	22
Waste Management	60
water purification	53
wetland	52
yeast two-hybrid system	40