

Climate Change Commission

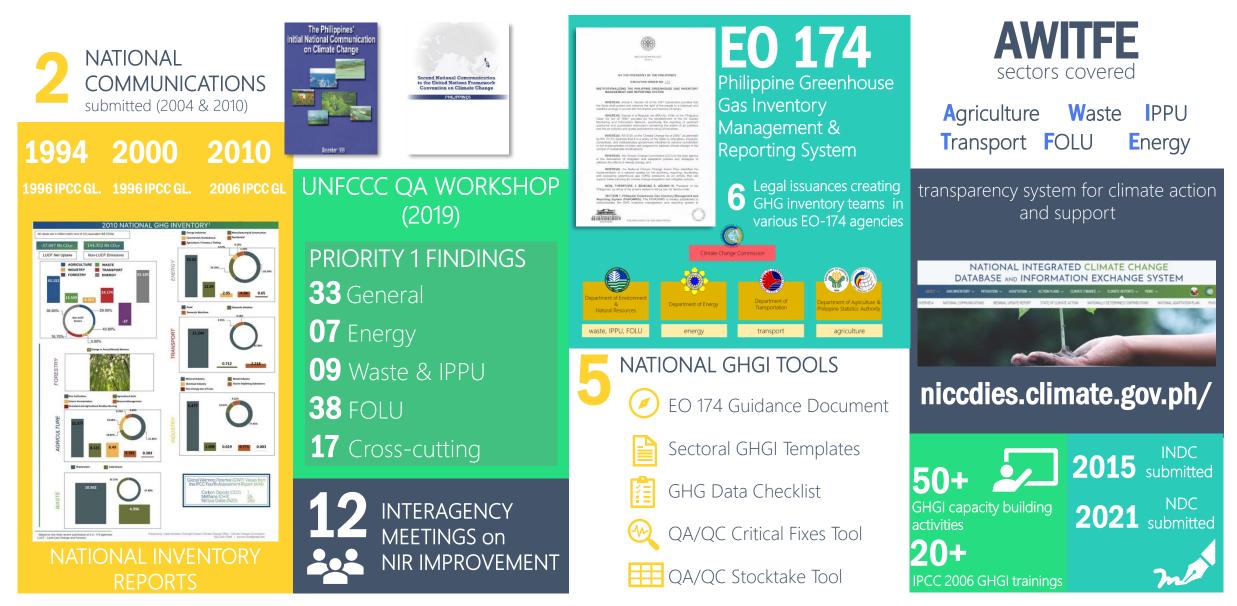
PHILIPPINES: EXPERIENCE TRANSITIONING TO 2006 IPCC GL

Presented by: Ms. Sandee G. Recabar Chief, Implementation Oversight Division, Climate Change Commission recabars@climate.gov.ph/iod@climate.gov.ph

18th Session of the Workshop on Greenhouse Gas Inventories in Asia (WGIA18) July 12–14, 2021

CHANGE CONTRACTOR

SNAPSHOT OF PHILIPPINE GHGI INITIATIVES

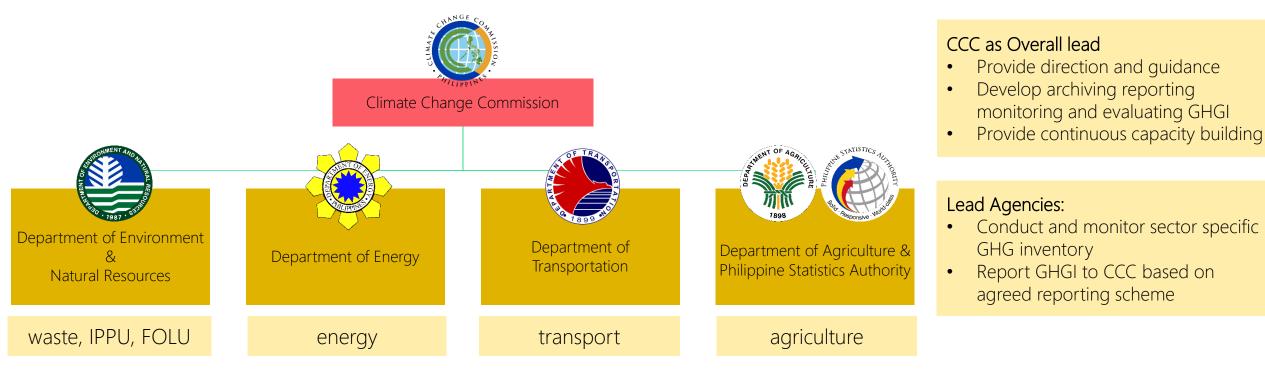


PHL MITIGATION & TRANSPARENCY POLICIES & MEASURES



 Interagency Comm Climate Change (19 PHL signs UNFCCC NIR for 1990 (A 	91) (1994)	 PHL Government signs Ky DENR as DNA for CDM (E 		 RA 10174: Climate Change DBM-CCC JMC on Nation DBM-DILG-CCC JMC on Support received for FAO; ADB; WB; EU; 2nd PHL National C 	n CC (2011) Plan 2011-2016 Forum: Climate Change Technical Working Group e Act as Amended to Include the PSF (2012) nal Climate Budget Tagging(2013, 2015) Local Climate Budget Tagging (2014, 2015) or GHG Inventory and MRV: IPCC; SEA GHG; UNFCCC; UNDP; USAID; GIZ; UK; Japan (some of the support are ongoing) Communication (2014) alizing the Philippine GHG Inventory Management and Reporting System
1990-1995	1996-2000	2001-2005	2006-2010	2011-2015	2016 to present
	 A 8749 – Philippine 0 RA 9003 - Solid Waster 		 RA 9367 (Biofuels Act, 2006) Presidential Task Force on CC Presidential Proclamation on C Consciousness Week (2008) RA 9729 (Climate Char National Framework Strategy of Philippine National REDD+ Str 	Global Warming and CC n <mark>ge Act, 2009)</mark> on Climate Change (2010)	 GHGI Inventory Teams established (Waste, IPPU, Forestry, Energy, Transport) (2017-2018) National Integrated Climate Change Database and Information Exchange System (NICCDIES), MRV & M&E platform launched CCC Resolution 2016 - 001 – National Policy Review on Energy (2016) RA 10771 - Philippine Green Jobs Act (2016) PHL becomes Party to the Paris Agreement (2017) Philippine Development Plan 2017-2022 EO 24: Cabinet Cluster on CCAM-DRR (2017) Memo of Cooperation between Japan-Ph on JCM (2017) HLURB National Urban Development and Housing Framework (2018) DOTr State Action Plan on CO2 Emissions Reduction for International Aviation (2018) SEC Memorandum Circular – Sustainability Reporting of Publicly Listed Companies RA 11285 – Energy Efficiency and Conservation Act (2019) NDC Submission to UNFCCC (2021) GHG Inventory Report for 2015 and 2020 initiated

NATIONAL INSTITUTIONAL ARRANGEMENTS



	Philippine Statistics		local gov	vernment units		academe		Support Institutions
	Authority			private secto	or	public institu	tions	
•	assist in data collection and analysis	•	partici PGHGI	pate, complement, a MRS	nd assist in	the implementation	of the	



Inter-Agency Meeting for the Conduct of the National GHG Inventory 17 November 2014 Crowne Plaza Hotel, Ortigas Center, Pasig City



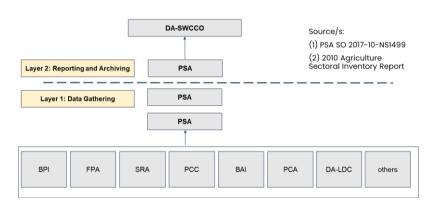
AGREEMENTS REACHED:

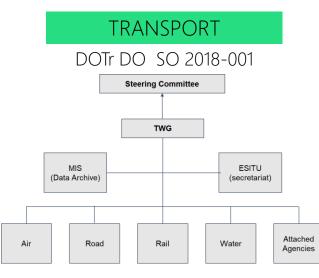
- The 2006 IPCC Guidelines for National Greenhouse Gas Inventories will be used;
- The inventory year will be 2010;
- The frequency of reporting, i.e., every 2 or 4 years, etc. will be decided after the initial conduct of the GHG inventory; and
- Cap B activities will be provided to enhance or improve the capacity of NGAs to conduct GHG inventory.

SECTORAL INSTITUTIONAL ARRANGEMENTS

AGRICULTURE

PSA SO 2017-10-NS1499

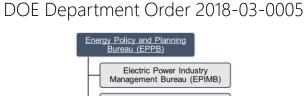





EMB SO 2016-297 Chief, CCD Chief, MIS Chief, SWMD olidwaste Secto astewater Secto Sector Lead Lead Coordinator/Secretariat FOLU FMB Special Order No. 2016-154 Climate Change Commission **Climate Change** Service-DENR Reporting and Forest Management Bureau (Office of the Director) Data aggregators Data providers Forest Policy National Forest Forest Planning and Mapping Resources Resources **DENR** Regional Knowledge Resource and Conservation Management Offices Management Information Division Division Division Authority

WASTE & IPPU

ENERGY





- ✓ Instrumental in NDC development
- currently being updated given updated data requirements and QA/QC



Initiatives on Institutionalizing the National GHG Inventory

Conducted capacity building efforts and roundtable discussions to prepare these government agencies in their role as lead agencies for the different sectoral GHG inventory

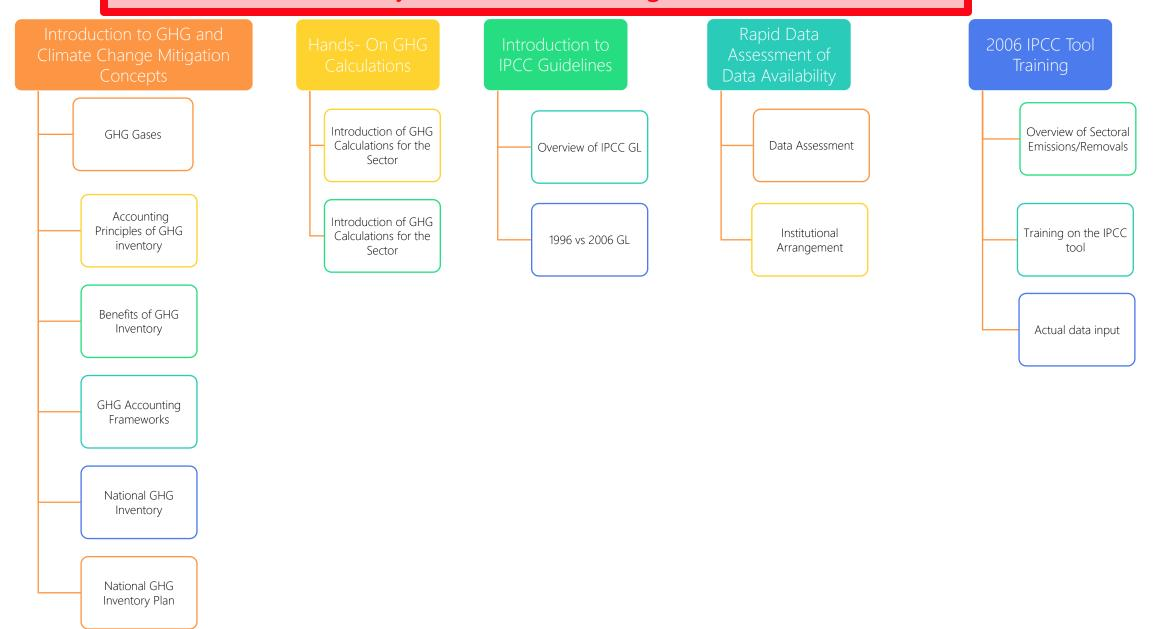








Series of Capacity Building Initiatives to Institutionalize the National GHG Inventory to key National Government Agencies



Discussion with Agencies on 1996 vs 2006 IPCC GL

	WASTE			
		1996 IPCC	2006 IPCC	Remarks
	1. Population	NSCB	NSCB	
8	2. BOD	0.04 ^a	SMR/CMR	^a (1996) Default value. This can be taken from local water WWTF
	3. COD	default	default	
	4. Total annual MSW deposited on SWDSs	Local data	NSWMC, MMDA, LGUs	
51		Local data	NSWMC, MMDA, LGUs	
o	5. MSW Generation rate	Local data	or default = 0.19	
	5. MSW Generation fate	Local data	NSWMC, MMDA, LGUs	
1	6. Fraction of MSW disposed to SWDS	Local data	or default = 0.62	
2	7. MCF for type of SWDS	0.4 to 1.0	0.4 to 1.0	
3	8. DOC	0.18*	0.15 to 0.43**	*(1996) Default value. May be calculated if % paper and textiles, garden waste and park waste or other non-food putrcibles, food waste and wood or straw is available; **(2006) default
4	9. DOCf	0.77	0.5	both default values
5	10. Fraction of carbon released as methane	0.5	0.5	both default values
6	11. Recovered methane	PDOE, DENR	PDOE, DENR	
7	12. Methane Oxidation factor	default = 0	default = 0	
3	13. Fraction removed as sludge	Local data	Local data	s was small use to
9	14. Methane producing capacity	0.25	0.25 to 0.6	both default values
	15. Fraction of WW treated (Dom)	5	N/A	default values
1	16. Methane Correction factor for the treatment (Dom)	75	0.0 to 0.8	both default values
2	17. Fraction of sludge treated (Dom)	NAV	0.05	
3	18. Methane recovered (WW and Sludge)	NAV	NAV	
+	19. Vol of industrial WW produced	Local data	SMR/CMRs	
5	20. Fraction of WW treated (Indus)	20	N/A	default values
5	21. Methane Correction factor for the treatment (Indus)	90	0.0 to 0.8	both default values
7	22. Fraction of sludge treated (Indus)	NAV	NAV	
8	18. Methane recovered (IndusWW and Sludge)	NAV	NAV	
9	19. Per capita protein intake	Local data	NSIC, DOST	
0	20. Fraction of Nitrogen in protein	0.16	0.16	both default values


Sample Data Collection Analysis for 2006 IPCC GL

2006 IPCC Guidelines: Energy Activities (see Vol. 2, Ch.1, p1.7)	Office that collects or could collect the data	Are the data being collected already?	Bureau/Dept. to which the collecting office sends or could send the data	Remarks
1 - Energy	DOE(EPPB)		CCC	
1.A - Fuel Combustion Activities				
1.A.1 - Energy Industries	Oil - OIMB; EPPB	Yes	EPPB	
1.A.1.a - Main Activity Electricity and Heat	Varies by sub-activity as	Yes	EPPB	
Production	detailed below			
1.A.1.a.i - Electricity Generation	Coal - Coal Division, ERDB;	Yes	EPPB	ERC. In the future, can possibly collect fuel consumption data from power plants; RE -
	Natural Gas - OIMB; Diesel -			REMB
	EPPB; EPIMB			
1.A.1.a.ii - Combined Heat and Power	EPIMB	Yes	EPPB	
Generation (CHP)				
1.A.1.a.iii - Heat Plants	EPIMB	Yes	EPPB	
1.A.1.b - Petroleum Refining	OIMB	Yes	EPPB	
1.A.1.c - Manufacture of Solid Fuels and Other	ERDB	Yes	EPPB	
Energy Industries				
1.A.1.c.i - Manufacture of Solid Fuels	ERDB	Yes	EPPB	
1.A.1.c.ii - Other Energy Industries	ERDB	Yes	EPPB	
1.A.2 - Manufacturing Industries and Construction	EPPB	Yes	EPPB	

Sector	Data needed	Actual / Existing	%Avail.	Remarks
1. Agriculture	28	24	85%+	 Fertilizer data is limited to palay and corn only Fertilizers need lab test for NPK content No data on liming of coconuts, may be sourced from PCA
2. Waste	11	8* (10)	72%+ (90%)	 Gaps in COD and BOD data, however, default values can be used Other data can be sourced from DOE, NSCB, and LGUs
3. Industry	20	15	75%+	 Verify if data is in NSCB (clinker ex/im) Some POD data needs to be verified with AEROPAC to avoid under estimates Only ex/im data is available on clinker

SECTORAL Inventory Templates

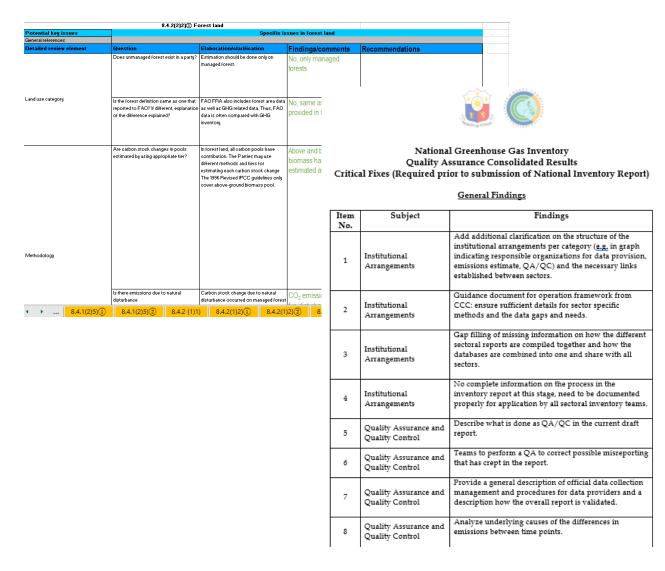
H 4 > H Waste / waste AD / Waste EF waste calculations /



- Inventory Report (word)
- Inventory data sheets(excel)
- Applicable 2006 IPCC worksheets



UNFCCC QA WORKSHOP (2019)



QA Findings were classified into three:

- Priority 1 Critical fixes required prior to submission of NIR
- Priority 2 Recommendation to be addressed during the next inventory cycle
- Priority 3 Recommendation to be addressed in the medium/long term

Number of Priority 1 findings:

- General 33
- Energy 7
- Waste and Industries 9
- Agriculture 35
- FOLU 38
- Cross-cutting issues 17

Coordination meetings with agencies on addressing critical fixes and other QA/QC concerns

Two (2) agencies already initiated work on sectoral QA/QC

Next Inventory Cycle: 2015 and 2020



Inception meeting w/ EO-174 agencies (March 2021)



Meeting w/ DOE and DOTr For Energy and Transport Sector



Meeting w/ DA and PSA for Agri Sector



Meeting w/ DENR for Waste, FOLU and IPPU Sectors



TOOL: SECTORAL GHGI DATA GAPS & INSTITUTIONAL ARRANGEMENTS



CLIMATE CHANGE OFFICE IMPLEMENTATION OVERSIGHT DIVISION Telephone No.: 8254-7056 Email address: iod.ccc.cco@gmail.com

National Greenhouse Gas Inventory Data Collection Matrix for Agriculture Sector

Note: The matrix is pre-filled based on the 2010 Inventory Report and from the inputs of the agency during the consultation meeting held last 26 April 2021.

Guide to filling-out the matrix:

1. Fill-out the date, prepared by, approved by, and signature columns.

2. Fill-out the columns highlighted in yellow for the 2010 National Greenhouse Gas Inventory for QA/QC purposes.

3. Fill-out the columns highlighted in green for the 2015 and/or 2020 National Greenhouse Gas Inventory also for QA/QC purposes

4. Kindly the remarks column for the gaps, challenges, uncertainties, etc., that you have encountered/might encounter in the data collection process

5. Kindly submit the filled data collection matrix and the critical fixes matrix to jod.ccc.cco@gmail.com on or before 21 May 2021.

Date:		Prepared by:				Approved by:			Signature:		
Code	2006 IPCC Guidelines Category Name (Activity Data)	Are the data being collected already? (Based on 2010 Inventory)	2010 Inventory Data Source (office/dept.)	2010 Inventory Data Collector (office/dept.)	2010 Inventory Data Integrator (office/dept.)	Remarks (limitations, uncertainties, challenges, assumptions, updates, etc.,)	2015 and 2020 Data Availability	2015 & 2020 Inventory Data Source (office/dept.)	2015 & 2020 Inventory Data Collector (office/dept.)	2015 & 2020 Inventory Data Integrator (office/dept.)	Remarks (limitations, uncertainties, challenges, assumptions, updates, etc.,)
<u>3A</u>	<u>Livestock</u>	Yes		Livestock and Poultry Statistics Division (LPSD)	PSA						
	Enteric Fermentation										
а	Cattle	Yes									
3A1 ai	Dairy Cows	Yes									
3A1 aii	Other Cattle	Yes									
b		Yes									
3A1 c	Sheep	Not included									
3A1 d	Goats	Yes									

QA/QC ACTION PLAN & STOCKTAKE TOOL





CLIMATE CHANGE OFFICE IMPLEMENTATION OVERSIGHT DIVISION Telephone No.: 8254-7050 Email address: lod.ccc.cco@gmail.com

Stocktaking Tool for the Development of the QA/QC Plan and Templates for the Philippine Greenhouse Gas Inventory Management and Reporting System

D. QC Procedures

1. General QC Procedures

Per the 2008 IPCC Guidelines for National GHG Inventories, general quality control procedures, which "include generic quality checks related to calculations, data processing, completeness, and documentation that are applicable to all inventory source and sink categories", are:

- · applied irrespective of the type of data used to develop the inventory estimates equally applicable to categories where default values or national data are used as the basis for the estimates
- · designed to be implemented for all categories and on a routine basis

This matrix seeks to collect information on general QC procedures that are available, planned, or needed by your agency, including the units/sub-units responsible for the execution of the general QC procedures, and other agency/ies that should be involved as necessary. It is adapted from the QA/QC template from the 2020 U.S. EPA Templates for Creating a National GHG Inventory System Manual.

IN STRUCTION S

- (1) In Column 3, indicate the unit/sub-unit of your agency that is responsible for the execution of the QC procedure in the first two columns. Please indicate NA if the QC procedure is not applicable to your agency, and NO if the procedure has not yet been assigned. Reflect the proposed unit/sub-unit of your agency in Column 6 - Remarks if the procedure has not yet been assigned, as applicable.
- (2) In Column 4, indicate the proposed spectryles that hould be assigned tolinvolved in the QC procedure. (3) In Column 4, indicate the proposed spectryles that should be assigned tolinvolved in the QC procedure. (3) In Column 5, reflect the status of the QC procedure. Indicate Done, if the QC procedure has been implemented abefore. Planned, if the QC procedure has not been accounted for/considered yet.
- (4) In Column 6, add any comments/insights on the QC procedure and other relevant information.

Source: IPCC (2006) Guidelines for National Greenhouse Gas Inventories, Volume 1: General Guidance and Reporting Chapter 6

INPUTS HERE:

What general QC procedures does your agency have/should have, and who executes/should execute the QC procedures in your agency?

QC Activity	Procedures	Unit / Sub-Unit Responsible [3]	Agency Unit/Sub-Unit Responsible [4]	Status [5]	Remarks [6]
(1)	[2]	NA: not applicable NO: not assigned	indicate only if another Done un		you may also indicate here which unit/sub-unit of your agency should be assigned if the procedure has not yet been assigned
factors, and other estimation parameters are	 Record if there are multiple sources of the same activity data, and if possible 				
documented.	 document the reasons for any differences. IOther procedure, add rows as needed! 				
Check for transcription errors in data input and references	 Confirm that bibliographical data references are properly cited in the internal documentation (see completed Template 3, Methods and Data Documentation, if applicable). 				
	 Cross check a sample of input data from each category (either measurements or parameters used in calculations) for transcription errors. Recard the findings of these cross checks. Pay particular attention to systematic differences. 				
	 Identify steps to reduce the error rate in the future. Add these improvement steps to the QA/QC development plan. 				
	 Utilize electronic data where possible to minimize transcription errors. 				
	Click that growal/beer factors are used to minimize use/set gencol: 0 Dr and Thadwine' factors into form.det. Create automatic lock-up tables for common youleus used throughout calculations. Use of protection so fixed data carried accidentity be changed. Ruid in automatic checks, such as computational checks for calculations, or range checks for impat data, mato balance checks into the source strange check thin in the two environg checks thin and the source strange check thinks.				

NATIONAL GHG INVENTORY QA/QC PROCEDURAL GUIDANCE DOCUMENT

A detailed procedural manual on the conduct of GHG inventory QA/QC at a frequency that is responsive to national objectives and international reporting obligations

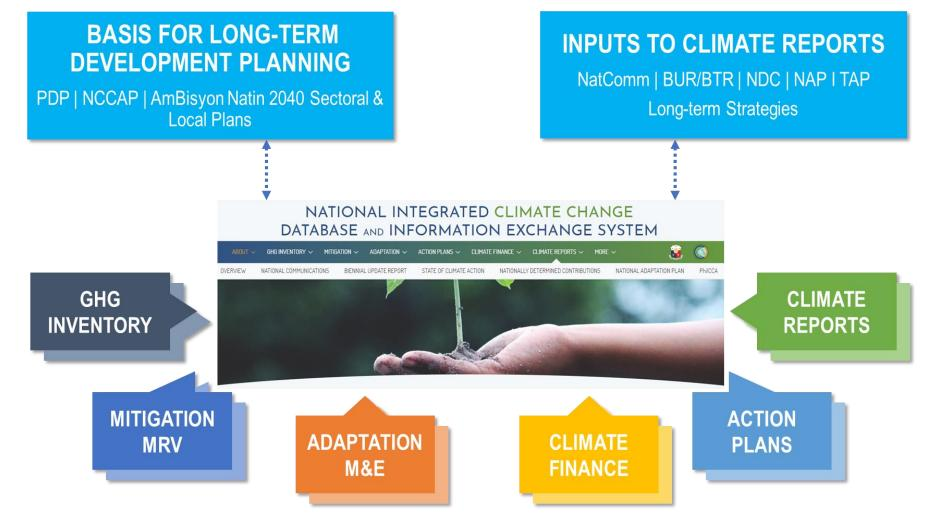
PRE-PHASE 1	PHASE 1	PHASE 2	PHASE 3	PHASE 4
Orientation/ Refresher on QA/QC concepts for CCC and lead agencies	Development of GHG Inventory QA/QC templates based international guidelines	Stakeholder and expert consultations on the GHGI QA/QC templates	Adoption of the GHGI QA/QC Guidance Document into policy (CCC Resolution)	Capacity Building and Learning Session on the use of QA/QC guidance document

- ✓ to be initiated for 2015 and 2020 NIR, in preparation for the application of the FTF MPGs
- \checkmark to be implemented for the first BTR and succeeding NIRs

Transparency System for Climate Action and Support



NATIONAL INTEGRATED CLIMATE CHANGE DATABASE AND INFORMATION EXCHANGE SYSTEM (NICCDIES)





Thank you & Stay safe!

Implementation Oversight Division Climate Change Commission Republic of the Philippines Email: iod@climate.gov.ph NICCDIES: www.niccdies.climate.gov.ph Website: www.climate.gov.ph

#105°C TO SURVIV